#### Supercritical Impregnation in Carboxylated Based MOFs

Rebeca Monteagudo<sup>1</sup>, Soraya Rodríguez-Rojo<sup>2</sup>, Joaquín Coronas<sup>1</sup>, and María José Cocero<sup>2 (\*)</sup>

<sup>1</sup>Chemical and Environmental Engineering Department and Instituto de Nanociencia de Aragón (INA), Universidad de Zaragoza, 50018 Zaragoza, Spain

<sup>2</sup>High Pressure Process Group, Universidad de Valladolid, Dr.Mergelina, 47011 Valladolid, Spain

Metal-Organic Frameworks (**MOFs**) are porous materials made of metal clusters connected by organic linkers, typically dicarboxylate ligands. These materials have been intensively studied in recent years due to the distinctive properties such as high surface area, surface functionalization and structural flexibility for some of them. The potential applications are broad in fields such as catalysis, separations or drug delivery.[1]

The supercritical  $CO_2$  (sc- $CO_2$ ) has been recently used to activate MOFs, i.e. the removal of the excess of ligand and solvent from the pores, in substitution of procedures like calcination which can damage the crystallinity. Through this technology the highest surface area has been reported, around 7000 m<sup>2</sup>/g.[2] Therefore supercritical fluids seem to be of potential interest in MOFs processing. In our case we have tested the impregnation with supercritical  $CO_2$  in MOFs, in opposition to liquid impregnation which requires post processing steps, as separation and drying of the material.

In this work, sc-CO<sub>2</sub> have been used to impregnate caffeine in **MIL-53(Al)**, which is composed by terephthalate linkers and  $Al^{3+}$ . The caffeine properties in supercritical fluids are widely reported because of the industrial use in coffee decaffeination and MIL-53(Al) is a flexible and very stable material of a MOF family with demonstrated use in controlled release.[3]

In Figure 1 the loading values of caffeine for different impregnation times with sc-CO<sub>2</sub> are shown. In liquid impregnation, a maximum loading of **14%** was reached for 24 h, lower than the **24%** achieved in sc-CO<sub>2</sub>. It was more remarkable the difference in the other tested material, **Mg-MOF-74** for which the loading was of **27%** in sc-CO<sub>2</sub> for 24 h, while the loading was **0%** in liquid impregnation for the same time.

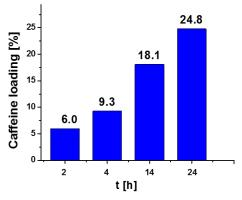


Figure 1. Loading values of caffeine in MIL-53(Al) for different impregnation contact times in sc-CO<sub>2</sub> at  $40^{\circ}$ C and 100 bar.

#### References

- [1] R. J. Kuppler, D. J. Timmons, Q.-R. Fang, J.-R. Li, T. A. Makal, M. D. Young, D. Yuan, D. Zhao, W. Zhuang, and H.-C. Zhou, *Coord. Chem. Rev.*, **253**, 3042–3066,(2009)
- [2] O. K. Farha, I. Eryazici, N. C. Jeong, B. G. Hauser, C. E. Wilmer, A. A. Sarjeant, R. Q. Snurr, S. T. Nguyen, A. Ö. Yazaydin, and J. T. Hupp, *J. Am. Chem. Soc.*, **134**, 15016–15021, (2012).
- [3] D. Cunha, M. Ben Yahia, S. Hall, S. R. Miller, H. Chevreau, E. Elkaïm, G. Maurin, P. Horcajada, and C. Serre, *Chem. Mater.*, **25**, 2767–2776, Jun. 2013.



CREG

2017

cember

St

2

5

0

upercr

S

0

U

**D** 

onfe

Ŭ

σ

0

# **SUPERCRITICAL IMPREGNATION IN CARBOXYLATED-BASED MOFs**

<u>R. Monteagudo</u><sup>\* A</sup>, S. Rodríguez-Rojo <sup>B</sup>, J. Coronas<sup>A</sup>, M.J. Cocero <sup>B</sup>

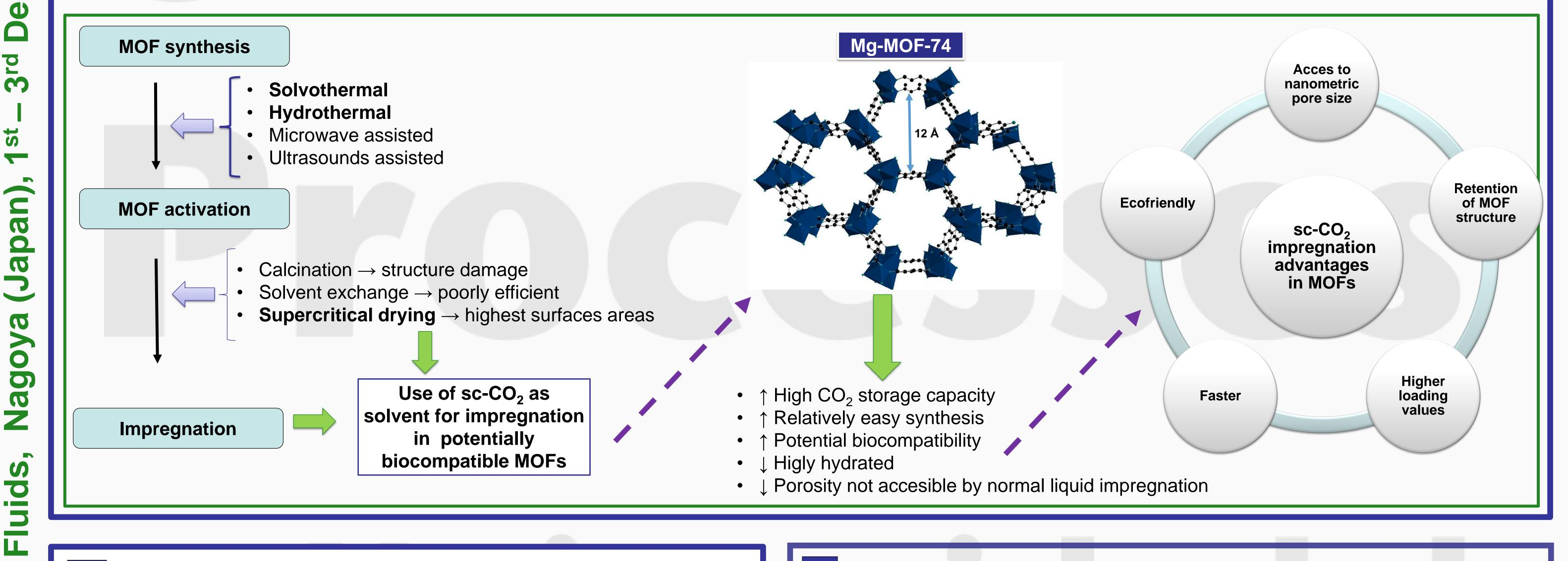
Catalysis. Membranes <sup>A</sup> Nanoscience Institute of Aragon, Department of Chemical Engineering and Environmental Technology, University of Zaragoza, Spain and Reaction Engineering Group <sup>B</sup> High Pressure Processes Group, Department of Chemical Engineering and Environmental Technology, University of Valladolid, Spain

\*rebecamonteagudo@hotmail.com

# NTRODUCTION

Metal-Organic Frameworks (MOFs) are actively studied due to their characteristics of permanent porosity, high specific surface area and large number of potential applications in fields such as catalysis, separations or drug delivery. The supercritical  $CO_2$  (sc- $CO_2$ ) has been recently used to activate MOFs, i.e. the removal of the excess of ligand and solvent from the pores, in substitution of procedures like calcination which can damage the crystallinity. Through this technology the highest surface area has been reported. Therefore supercritical fluids seem to be of potential interest in MOFs processing. In our case we have tested the impregnation with supercritical CO<sub>2</sub> in MOFs, in opposition to liquid impregnation which requires post processing steps, as separation and drying of the material. Additionally and taking into account the reduced pore size, the accessibility by conventional methods to the whole area is reduced. We tested the impregnation of caffeine in two carboxylated based MOF: MIL-53(AI) is a flexible material that adapts its porosity to the guest with a pore size of 8.5 Å in the ht form (after calcination) and 2.6x13.6 Å in the lt form (once it is hydrated) and Mg-MOF-74 shows a rigid honeycomb structure of 12Å. Finally we compared the loading results with conventional liquid impregnation for the same contact time.



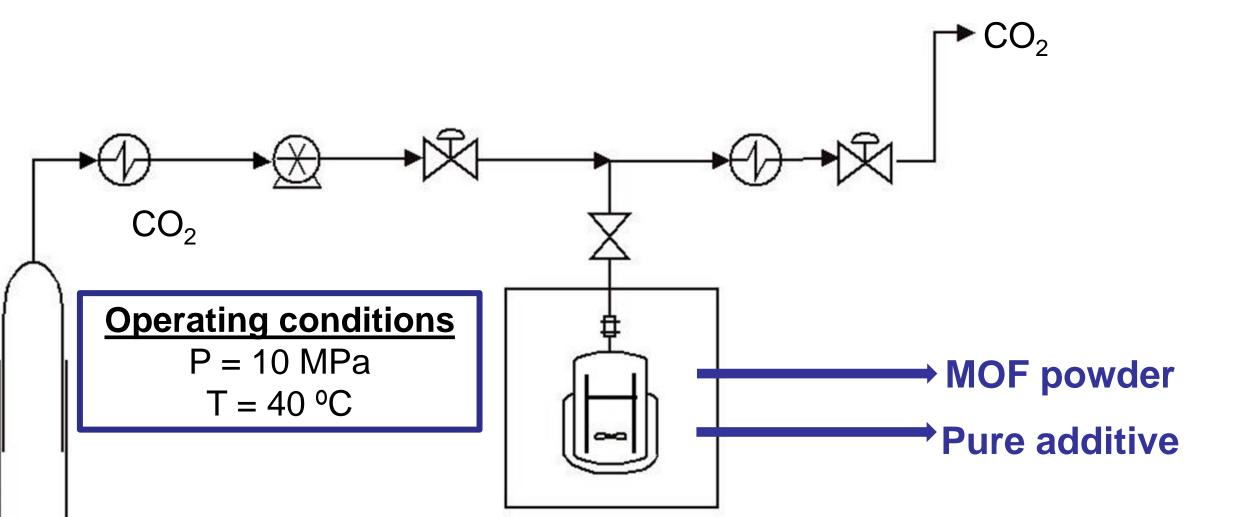


### **EXPERIMENTAL SET-UP AND METHODS**

#### **RESULTS AND DISCUSSION** 3

The experimental set-up consists in a batch reactor which is designed to operate up to 15 MPa inside an oven. The MOF powder, MIL-53(AI) or Mg-MOF-74, and the additive, caffeine, are physically separated, and the additive is solubilized at the selected conditions in sc-CO2 meanwhile the MOF remains as powder.

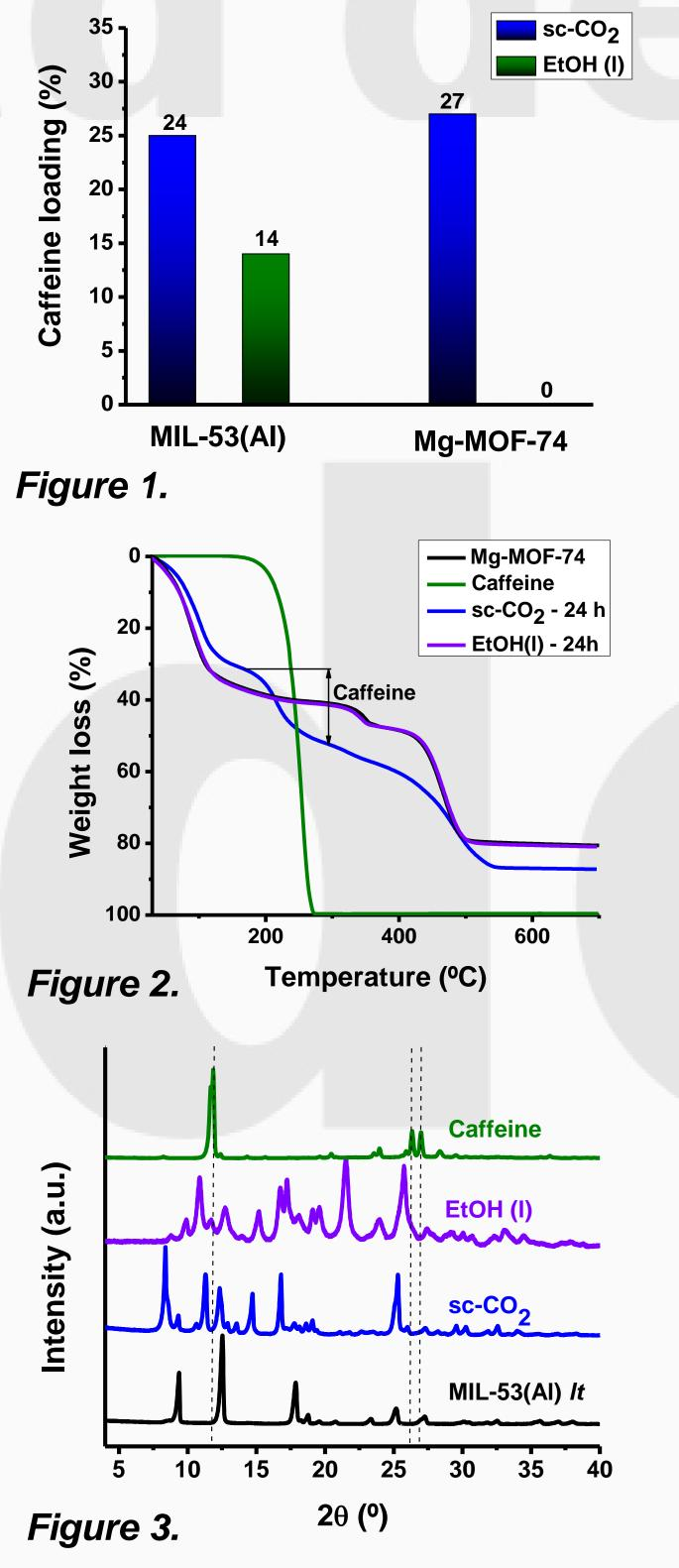
Different contact times were tested and the results were compared with the loading performance in liquid phase (ethanol) for the same time at 25°C.



## **Analysis and characterization**

1) Characterization for raw and loaded materials:

- For the same contact time (24 h) by and supercritical liquid impregnation, the loading achieved with sc-CO<sub>2</sub> is higher for MIL-53(AI). It is remarkable that in case of Mg-MOF-74 it was only possible the loading with  $sc-CO_2$  (no loaded caffeine was found by liquid impregnation) (Fig 1).
- The TGA graph (see Fig 2) shows the difference between the two samples in which the degradation step for caffeine appears only by sc-CO<sub>2</sub> impregnation for Mg-MOF-74
- The relatively mild conditions of sc-CO<sub>2</sub> impregnation allows to preserve MOF structure. In both methodologies for the tested Mg-MOF-74 conditions, the structure was preserved. In the case



S

 $\checkmark$  Powder XRD (crystallinity before and after the process) ✓TGA (activation of MOFs)

- $\checkmark$ SEM (morphology and particle size before and after the process)
- 2) Compositional analysis for the extracted additives:  $\checkmark$  CG-MS (compositional analysis for liquid).

of MIL-53(AI), the pore size is adapted to the additive inside XRD changes were therefore observed but no crystalized caffeine (see Fig 3).

### CONCLUSIONS

- High caffeine loading (> 20%) have been achieved in both carboxylated based MOFs, MIL-53(AI) and Mg-MOF-74, by sc-CO<sub>2</sub> impregnation.
- It has been shown that supercritical CO<sub>2</sub> impregnation is a more effective for impregnation in MOFs than conventional liquid impregnation for drug delivery.

#### **ACKNOWLEDGMENTS:**

Soraya Rodríguez Rojo acknowledges Junta de Castilla y Leon and FEDER 2014-2020 for her postdoctoral contract under Project VA040U16. Financial support from the Aragon Government is acknowledged. Authors acknowledged the use of the Servicio General de Apoyo a la Investigación-SAI (University of Zaragoza).