Elimination vs Substitution Reaction. A Dichotomy Between Brønsted-Lowry and Lewis Basicity

Francisco Méndez, 1,* Arlette Richaud, Julio A. Alonso²

¹Departamento de Química, División de Ciencias Básicas e Ingeniería, Universidad Autónoma Metropolitana-Iztapalapa, A.P. 55-534, México, D.F., 09340 México. ²Departamento de Física Teórica, Atómica y Optica, Universidad de Valladolid, E-47011 Valladolid, Spain.

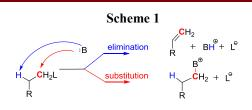
Email Address: fm@xanum.uam.mx

Received Date (will be automatically inserted after manuscript is accepted)

ABSTRACT

The Brønsted-Lowry and Lewis basicity dichotomy in the elimination vs. substitution reaction competition is analyzed in terms of a novel Brønsted-Lowry-Lewis basicity $\omega_{p/e}$. This new index unifies the dichotomy and explains the competition between elimination and substitution mechanisms of alkyl centers with p-substituted phenols.

A fundamental question in organic chemistry, still unresolved, is how to determine whether elimination (E) or substitution (S_N) reactions are favored (Scheme 1).



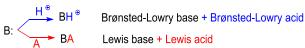
¹ a) Smith, M. B.; March, J., Ed. Advanced Organic Chemistry, Reactions, Mechanisms and Strucuture; Wiley-Interscience: U.S.A., 2007. b) Solomons, T. W. G.; Fryhle, C. B., Ed Organic Chemistry, Reactions; Wiley-Interscience: U.S.A., 2011.

In the elimination reaction E2, the species :B acts as a Brønsted-Lowry base to remove a proton (deprotonation), while in the nucleophilic substitution reaction S_N2, the Lewis base :B (nucleophile) attacks the carbon atom of the alkyl center (electron pair donation). The E2 and S_N2 reactions compete with each other depending on the balance deprotonation/electron pair donation of the base/nucleophile.² The dichotomy of the base to behave as a Brønsted-Lowry base or as a Lewis base modulates the E2 and S_N2 competition, and it occurs because the reactive site of the base is an unshared electron pair

² a) Gronert, S. *Acc. Chem. Res.* **2003**, *36*, 848-857. b) Nettey, S.; Swift, C. A.; Joviliano, R.; Noin, D. O.; Gronert, S. , S. *J. Am. Chem. Soc.* **2012**, *134*, 9303-9310. c) Villano, S. M.; Eyet, N.; Lineberger, W. C.; Bierbaum, V. M. *J. Am. Chem. Soc.* **2009**, *131*, 8227-8233.

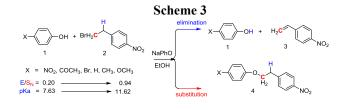
(Scheme 2). To unify the dichotomy one has to understand the $E2/S_N2$ competition.

Scheme 2



Several authors have suggested that the acid/base Brønsted-Lowry theory is a special case of the acid/base Lewis theory, because the proton transfer is the structural result of electron pair displacement.³ However, the natural way to describe the acid/base Brønsted-Lowry properties should be in terms of the proton transfer, and the acid/base Lewis properties in terms of the electron transfer. In this letter, we introduce a unified acid/base Brønsted-Lowry-Lewis proposal⁴ to analyze competition between elimination and substitution reactions. The new Brønsted-Lowry-Lewis acidity $\omega_{e/p}$ and basicity $\omega_{p/e}$ indexes are defined, in terms of electronic^{5,6} (electronegativity χ_e , chemical hardness η , and electrophilicity ω_e) and protonic^{4,7,8} (protofelicity χ_{p_2} protonic hardness Π , and protophilicity ω_p) properties. Specifically, $\omega_{e/p} = \omega_e/\omega_p$, and $\omega_{p/e} = \omega_p/\omega_e$. In this letter we use for the first time the $\omega_{e/p}$ and $\omega_{p/e}$ indexes to explain the influence of the Brønsted-Lowry-Lewis acidity/basicity of a set of p-substituted phenols 1 on the ratio of elimination/substitution rates upon reaction with p-nitrophenethyl bromide 2 obtained by Hudson and Klopman (Scheme 3).¹⁰

-



The main point of this letter is that if the E2 and S_N2 reactions compete with each other depending on the balance deprotonation/electron pair donation of the base/nucleophile, and the Brønsted-Lowry-Lewis basicity $\omega_{p/e}$ measures the combined capacity of the molecule to attract protons (ω_p) and to release electrons (ω_e^{-1}) , then $\omega_{p/e}$ explains and unifies the dichotomy of 1 to remove a proton (Brønsted-Lowry base) and to attack the carbon atom of the alkyl center (Lewis base) of 2. A linear free energy relationship¹¹ between the ratio E/S_N of rates and $\omega_{p/e}$ values then confirms the Hudson and Klopman experimental observations.

The systematic study of Hudson and Klopman showed that the elimination products were obtained in lower yield than substitution products, and that the percentage of elimination increased steadily with the pKa of 1 (Scheme 3). Table 1 shows the experimental values for the ratio of elimination/substitution rates obtained by Hudson and Klopman. The change in those rates depends essentially on the structure of the *p*-substituted phenol. A correlation between the ratio of rates E/S_N and equilibrium pKa data confirmed the experimental observation: $E/S_N = -1.406 + 0.197$ pKa (R = 0.951). 12

According with the Hudson and Klopman proposal that the change in the rates of substitution and elimination depends fundamentally on the structure of the p-substituted phenol, we have carried out Density Functional molecular orbital calculations at the B3LYP/6-31+G(d,p) level of theory using GAUSSIAN09¹³ for a set of p-substituted phenols 1 (X = NO₂, COCH₃, Br, H, CH₃ and OCH₃) and their protonated and deprotonated species. The anionic and cationic species were calculated at the

³ a) Luder, W. F.; Zuffanty, S., *Electronic Theory of Acids and Bases*, John Wiley and Sons, Inc., U.S.A. 1946. b) Kolthoff, I. M. *J. Phys. Chem.* **1944**, *48*, 51-57. c) Shaffer, A. A. *J. Chem. Educ.* **2006**, *83*, 1746-1749. d) Loudon, C. M. Electron-pair Displacement Reactions, In *Organic Chemistry*, Benjamin Cummings 3rd Ed., Redwood City, U.S.A., 1995, pp 90-91. e) Day, C. M.; Selbin, J. *Theoretical Inorganic Chemistry*, 2nd ed.; Reinhold: New York, 1969.

⁴ Méndez, F.; Alonso, J. A.; Richaud, A. J. Mol. Mod. **2013**, 19, 3961-3967.

⁵ Parr, R. G.; Yang, W. Density-Functional Theory of Atoms and Molecules, ed., Oxford University Press, U.S.A., 1989.

⁶ Parr, R. G.; Szentpály, L. V.; Liu, S. J. Am. Chem. Soc. 1999, 121, 1922-1924.

⁷ Lohr, L. L. *Phys. Chem.* **1984,** 88, 3607-3611.

⁸ Ayers, P. W.; Parr, R. G. J. Am. Chem. Soc. **2001**, 123, 2007-2017.

⁹ The protofelicity χ_p index is the protonic counterpart of the electronegativity χ_e . The η and Π indexes are the resistance to changes in the number of electrons and protons respectively. The ω_c and ω_p indexes measure the second order energy change of a Lewis acid and a Bronsted-Lowry base as they are saturated with electrons and protons, respectively.

¹⁰ Klopman, G. Chemical Reactivity and Reaction Paths, ed.; Wiley: New York, 1974; pp 72-74.

¹¹ See foreword by L. P. Hammett in: *Advances in Linear Free Energy Relationships*; Chapman, N. B., Shorter, J., Ed.; Plenum Press: London and New York, **1972**; p vii.

Méndez, F; Romero, M. L.; De Proft, F.; Geerlings, P. J. Org. Chem. 1998, 63, 5774.

¹³ Frisch, M. J. et al. Gaussian 09, Revision B.01; Gaussian, Inc., Wallingford, CT, 2010. Full details are provided in Supporting Information.

same level of theory using the geometry of their corresponding neutral *p*-substituted phenols.¹⁴

Table 1. Calculated χ_e , χ_p , η and Π values for *p*-substituted phenols 1 XC₆H₄OH (values in eV, calculated at the B3LYP/6-31+G(d,p) level of theory). Also experimental ratio of rates E/S_N and pKa values (they have no units).

-X	E/S _N ^a	pKaª	$\chi_{\rm e}^{^{ m b}}$	$\chi_{\rm p}^{\ \ m b}$	η^{b}	Π^{b}
-OCH ₃	0.94	11.52	3.36	11.47	4.33	3.55
-CH ₃	0.93	11.67	3.55	11.45	4.57	3.60
-H	0.86	11.28	3.68	11.36	4.78	3.63
-Br	0.52	10.50	3.81	11.11	4.50	3.55
-COCH ₃	0.30	9.21	4.28	10.92	4.40	3.42
-NO ₂	0.20	7.63	5.02	10.51	4.28	3.40

^aValues were obtained from reference 10. ^bValues for OCH₃, CH₃, H and NO₂ were obtained from reference 4.

The electronic (χ_e and η) and protonic (χ_p and Π) indexes measure the energy change with respect to a change in the number of electrons and protons, respectively, Using a finite difference approximation for the electronic derivatives, χ_e and η can be written in terms of the ionization potential I and electronic affinity A: $\chi_p = (I+A)/2$ and $\eta = (I-A)/2$. The protonic derivatives χ_p and Π can be written in terms of the gas-phase acidity GA and basicity GB: $\chi_p = (GA+GB)/2$ and $\Pi = (GA-GB)/2$. In Table 1 we observe that phenols with electronreleasing substituents (upper rows of the Table) have lower electronegativity χ_e and higher protofelicity χ_p phenols with electron-withdrawing values substituents (lower rows of the Table). Then electronreleasing substituents make the phenols good Brønsted-Lowry bases. When χ_e increases, χ_p decreases ($\chi_p = 13.524 - 0.6043\chi_e$, $R^2 = 0.968$). Phenols with strong electron-releasing substituents or with strong electronwithdrawing substituents have the smallest resistance to changes in the number of electrons (η) and protons (Π) in the set, making those phenols more reactive than the Hphenol.

C.; Méndez, F. Molecules, 2013, 18, 10254-10265, and c) Romero, M.

L.; Méndez, F. J. Phys. Chem. A 2003, 107, 4526-4530

The ω_e and ω_p indexes ($\omega_e = \chi_e^2/2\eta$ and $\omega_p = \chi_p^2/2\Pi$) measure the energy change of a Lewis acid and a Bronsted-Lowry base as they are saturated with electrons and protons respectively. Therefore, ω_e^{-1} and ω_p measure the capacity of the Lewis base to release electrons and the capacity of the Bronsted-Lowry base to attract protons, respectively. Table 2 shows that the values of ω_p are much higher than the values of ω_e^{-1} . This suggests that the p-substituted phenols are more susceptible to accept protons (Brønsted-Lowry basicity) than to donate electrons (Lewis basicity). However, the relative change between the maximum and minimum values of ω_e^{-1} in the group of substituted phenols of Table 2, $[\omega_e^{-1}(\text{max}) - \omega_e^{-1}(\text{min})]/\omega_e^{-1}(\text{max}) = 0.56$, is larger than the corresponding change, of 0.12, for $\omega_{\rm p}$. This indicates that the capacity of phenols to donate electrons (Lewis basicity) is more sensitive to the specific substituent than their capacity to accept protons (Brønsted-Lowry basicity). Phenols with electron-releasing substituents have higher ω_p and ω_e^{-1} values than phenols with electron-withdrawing substituents. Then, electronreleasing substituents make the phenols better Brønsted-Lowry and Lewis bases than phenols with electronwithdrawing substituents. The relationship $\omega_p = 14.915 +$ $4.3478\omega_e^{-1}$, (R² = 0.830), confirms the proposal.

Table 2. Calculated values of ω_e , ω_e^{-1} , ω_p , $\omega_{p/e}$ and $\omega_{e/p}$ for *p*-substituted phenols XC_6H_4OH (values in eV, calculated at the B3LYP/6-31+G(d,p) level of theory).

-X	ω _e ^a	ω_{e}^{-1}	ω _p ^a	$\omega_{\mathrm{p/e}}$	$\omega_{e/p}$		
-OCH ₃	1.30	0.769	18.53	14.25	0.070		
-CH ₃	1.38	0.724	18.21	13.20	0.076		
-H	1.42	0.704	17.78	12.52	0.080		
-Br	1.48	0.675	17.38	11.74	0.085		
-COCH ₃	2.06	0.485	17.43	8.46	0.118		
-NO ₂	2.95	0.338	16.24	5.51	0.182		
^a Values for OCH ₃ , CH ₃ , H and NO ₂ were obtained from reference 4							

The Brønsted-Lowry-Lewis basicity $\omega_{p/e} = \omega_p \omega_e^{-1}$ measures the combined capacity of the molecule to attract protons (ω_p) and to release electrons (ω_e^{-1}) . As we can observe from Table 2, phenols with electron-releasing substituents have higher Brønsted-Lowry-Lewis basicity $\omega_{p/e}$ and lower acidity $\omega_{e/p}$ values than phenols with electron-withdrawing substituents. The linear correlation between $\text{Ln}(E/S_N)$ and the basicity $\omega_{p/e}$ presented in Figure 1, $\text{Ln}(E/S_N) = -2.7439 + 0.1935\omega_{p/e}$ ($R^2 = 0.9554$), shows that the E/S_N ratio increases when $\omega_{p/e}$ increases.

¹⁴ The use of the DFT-B3LYP/6-31+G(d,p) approach is justified by its good performance in calculating electron affinities, acidities of ethanol and its derivatives, thiocarbonyl derivatives, azoles, and phenols, singlet-triplet gaps of carbenes, bond dissociation energies of phenols, and thermodynamic parameters of amino acids and the related ions. See for example a) Ramírez, R. E. García-Martínez, C.; Méndez, F. *J. Phys. Chem. A* **2009**, *113*, 10753–10758, b) Ramírez, R. E. García-Martínez,

From this analysis we conclude that: i) the large values of ω_p , in comparison to ω_e^{-1} indicate that the phenols are more susceptible to behave like Brønsted-Lowry bases than as Lewis bases, and ii) the sensitivity to specific substituents is much higher in the capacity of phenols to be Lewis bases than Brønsted-Lowry bases. These conclusions have been confirmed by the analysis of the experimental results of Hudson and Klopman, provided 50 years ago. In those experiments, the Brønsted catalysis law described the changes in rate constants, k_E and k_{S^N} with the pKa of the phenol. For elimination, log $k_E=\alpha_E$ pKa + C_1 , and for substitution, log $k_{S^N}=\alpha_S$ pKa + C_2 . On the other hand, the elimination products were obtained in lower yield than substitution products.

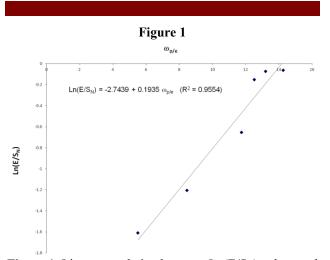


Figure 1. Linear correlation between Ln(E/S_N) values and the Brønsted-Lowry-Lewis basicity index $\omega_{p/e}$

Therefore, the Brønsted-Lowry-Lewis basicity $\omega_{p/e}$ index reflects the susceptibility and capacity of the base to attract protons and to release electrons. This capacity is correlated with the dichotomy of the base to remove a proton (Brønsted-Lowry base) and to attack the carbon atom of the alkyl center (Lewis base). The unification of the dichotomy leads to an understanding of the competition between the E2 and S_N2 reaction paths.

The results obtained in this work open the possibility of analyzing several S_N2 and E2 reactions in terms of the electronic and protonic indexes, for example: a) NCCH₂CH₂Cl with OH and SH, b) alkyl nitrates (CH₃CH₂ONO₂) with NH₂ and SH, and c) dianion of HSO₃C₆H₄CCC₆H₄CO₂H with one tetraalkylammonium

counterion $R_4N^{+,18}$ An interesting system is the reaction NADH + A^+ = AH + NAD $^+$. Important questions remain concerning the detailed mechanism: the reaction can proceed via a) concerted H^- transfer, b) separate transfer of H^+ and $2e^-$, or d) even stepwise H^{\bullet} and e^- transfer. Deeper mechanistic understanding motivates future research.

Acknowledgment. F.M. acknowledges LSCVP-UAMI-México for supercomputer time and Consejo Nacional de Ciencia y Tecnología México (CONACyT) for project grants 180523 and 163234. A.R. is thankful for the postdoctoral fellowship 6826-CB-2012/180523 CONACyT. The work of J.A.A. was supported by MICINN and the European Development Fund (grant MAT2011-22781), and by Junta de Castilla y León (grant VA050U14). We are especially grateful to Professors Lawrence T. Scott (Boston College) and J. Tamaríz (ENCB-IPN, México) for many helpful discussions and their comments on the manuscript.

Supporting Information Available: Cartesian coordinates, electronic energies, zero-point energies, and thermochemical data for fully optimized geometries of *p*-substituted phenols **1** are included. This material is available free of charge via the Internet at http://pubs.acs.org.

Q

¹⁷ Hudson, R. F.; Klopman, G. J. Chem. Soc. 1964, 5-15.

 ¹⁸ a) Chung, D. S.; Kim, Ch. K.; Lee, B. S.; Lee, I. J. Phys. Chem. A,
 1997, 101, 9097–9104, b) Correra, T. C.; Riveros, J.M. J. Phys. Chem.
 A, 2010, 114, 11910–11919, c) Gronert, S. Acc. Chem. Res., 2003, 36,
 848-857.

a) Jin-Pei Cheng, J. P.; Lu, Y.; Xiaoqing Zhu, X.; Mu, L. J. Org. Chem., 1998, 63, 6108–6114, b) Zhu, X. Q.; Li, H. R.; Li, Q.; Ai, T.; Lu, J. Y.; Yang, Y.; Cheng, J. P. Chem. Eur. J. 2003, 9, 871-880, c) Barrett, S. H.; Pitman, C. L.; Walden, A. G.; Miller, A. J. M., J. Am. Chem. Soc. 2014, 136, 14718–14721.