

FACULTAD DE EDUCACIÓN DE PALENCIA UNIVERSIDAD DE VALLADOLID

THE PICNIC: A STORYTELLING PROPOSAL FOR THE SECOND INFANT CYCLE IN THE ENGLISH SUBJECT.

FINAL DEGREE WORK
IN EARLY YEARS EDUCATION,
FOREIGN LANGUAGE
(ENGLISH)

TRABAJO FIN DE GRADO EN EDUCACIÓN INFANTIL, MENCIÓN LENGUA EXTRANJERA (INGLÉS)

AUTORA: Marta Alonso Sanz

TUTORA: Doña Rocío Domene Benito

Palencia, 15 de junio de 2021



ACKNOWLEGDEMENTS

I would like to thank my tutor, Rocío Domene Benito, for highly motivating me to develop my Final Degree Work on this topic.

.

To Ana Isabel Díez for leading the way into English Children Literature and make me love it.

To Carmen Alario Trigueros for being inspirational and for encouraging me to do my best as a future teacher.

Finally, I would like to dedicate this work to my mum, Rosario Sanz Urbón, for being my role model teacher to strive for my goal.

RESUMEN

Este Trabajo Fin de Grado se centra principalmente en la importancia del *Storytelling* en el segundo ciclo de Educación Infantil. Esta técnica de enseñanza es motivadora, estimulante y divertida, y puede ayudar a desarrollar actitudes positivas hacia la lengua extranjera, la cultura y el aprendizaje de idiomas. El alumnado ejercita la imaginación, puede involucrarse en un cuento al identificarse con los personajes y tratar de interpretar la narración y las ilustraciones.

Por otro lado, es todo un reto implementar una propuesta de *Storytelling* en una clase de infantil en la asignatura de inglés, como segunda lengua, lo que significa que el inglés se convierte en la lengua vehicular del aprendizaje. Asimismo, un cuento puede servir para desarrollar otras asignaturas como Conocimiento del Entorno, Plástica, Matemáticas, Música, Teatro y Educación Física.

ABSTRACT

This Final Degree Work is based on the importance of Storytelling in Early Years. This teaching technique is motivating, challenging and enjoyable, and can help develop positive attitudes towards the foreign language, culture and language learning. Children exercises the imagination; they can get involved in a story as they identify with the characters and try to interpret the narrative and the illustrations.

On the other hand, it is really challenging how to implement a storytelling proposal in an infant class in the subject of English as a second language which means that English turns into the vehicular language for learning. A story can be used to develop other subjects such as Knowledge and Understanding of the World, Arts and Crafts, Maths, Music, Drama and Physical Education.

PALABRAS CLAVE/ KEY WORDS

Storytelling, Infant Education, Natural Approach, CLIL, TPR, Literacy. Cuentos, Educación Infantil, Enfoque Natural, AICLE, TPR, Inglés

INDEX

Intro	ductio	on	. 6			
Obje	ctives	of the Final Degree Project	. 7			
Justif	ficatio	on	. 7			
Theo	retica	l background	11			
1.	Sto	rytelling	11			
1	1.1	What is storytelling?	11			
1	1.2	Storytelling in Early Years	12			
1	1.3	Criteria to choose books for storytelling	14			
1	1.4	Verbal and non-verbal communication	16			
2.	The	ories and Methodologies	17			
2	2.1	Natural Approach	17			
2.2		Total Physical Response	18			
2	2.3	Content and Language Integrated Learning (CLIL)	21			
Desig	gn of	the proposal	23			
1.	Context					
2.	Met	thodology	23			
3.	The book					
4.	Objectives					
5.	Proposal					
6.	. Adaptation for 3-year-old class					
7.	7. Adaptation for 5-year-old class					
8.	Assessment					
Resu	lts		37			
(Orioir	nal design and changes	37			

Children motivation	38
Conclusions	38
Final considerations	38
Reflections	41
References	42
Annex	46
Annex 1: The story	46
Annex 2: Fruties glove	49
Annex 3: Food flashcards	50
Annex 5: Character's interactive activity	52
Annex 6: Sequence activity cards (4-year-olds)	53
Annex 7: Pocket-Story	55
Annex 8: Identify capital letters and full stop. (4-year-olds)	56
Annex 9: Nouns flashcards	57
Annex 10: Build the words with pegs	60
Annex 11: Match activity	61
Annex 12: /p/ sound	62
Annex 13: Replace junk food for healthy food	63
Annex 14: Assessment	64
Annex 15: Family cookie glove	65
Annex 16: Sequence activity cards (3-year-olds)	66
Annex 17: Sequence activity cards (5-year-olds)	68
Annex 18: Identify capital letters and full stop. (5-year-olds)	69
Annex 19: Assessment rubric	72
Annex 20: Self-assessment template	73

INTRODUCTION

This Final Degree Work focuses on the design of a didactic proposal based on storytelling in the Infant second cycle.

The use of storytelling in early years Education is an essential and fundamental strategy that has been used for years. It is the ideal tool for children to learn in a meaningful context, overcoming the limitations of their small environment. Storytelling has countless advantages for children. It helps them to handle feelings and emotions, develop their personality and get to know themselves. It also allows them to develop their imagination, creativity, empathy and critical thinking, decision making and conflict resolution skills, bringing them closer to specific scenarios and situations. In addition, storytelling provides them with the opportunity to get to know their own culture and new ones, learning from them and learning to respect them.

It is crucial to choose the right story considering external, internal aspects and the type of book. Together, we should link somehow the story to the topic in the official curriculum. In order to foster understanding, verbal and non-verbal communication are key elements that we must plan in advance.

Some theories and methodologies are combined with Storytelling core. On the one hand, the proposal facilitates the acquisition of a second language, thanks to the Natural Approach theory. On the other hand, Content, Cognition, Culture and Communication are relevant principles in the design of the different tasks of the proposal. When telling a story in a Second Language, Maths, Arts and Crafts, Drama, Music, Physical Education, Knowledge and Understanding of the World subjects are involved and taught through English. Likewise, teaching in Early Years involves other methods and resources such as TPRs, songs, chants and games.

The unit designed was partially implemented thanks to the Internship, which means results were considered to improve a better proposal. Subsequently, reflections allowed this teacher to think in extensions and further possibilities that could be implemented in the future.

OBJECTIVES OF THE FINAL DEGREE PROJECT

This final degree project aims to achieve the following objectives:

- To apply theories about teaching a second language in the context of storytelling for younger children.
- To get in depth about storytelling for younger learners.
- To create a justified criterion.
- To design a storytelling proposal for non- native English speakers in early years.
- To adapt the proposal to the different levels of early childhood education.
- To generate positive and enriching experiences and feelings through English language, literature and culture.
- To facilitate knowledge of the environment through storytelling.
- To encourage teamwork and group feeling.
- To adapt practice to current circumstances.
- To promote critical thinking, creativity and imagination through storytelling.
- To integrate interdisciplinary contents through English language.
- To use storytelling and literature as powerful weapons to transform society from early childhood.

JUSTIFICATION

This Final Degree Project arises from an interest in storytelling and in designing a proposal to be implemented in Infant Education.

Although teaching in early childhood education has some specific limits, the great amount of possibilities is, indeed, unlimited. In this sense, it is required that children learn English in the most possible meaningful and playful way. Therefore, storytelling is a way to introduce English as a second language so that children can interact in English in a significant way, in a familiar context and with that touch of fantasy or unexpected twists that characterise stories for the youngest children. Storytelling teaches little children to keep their attention by engaging them with the story. However, storytelling is not "just

telling a story to children", it is a much more complex process and way of interaction. It is about involving them in the story, getting them into it and making them believe they are the main characters, thus developing their imagination and creativity. Storytelling offers an infinite number of possibilities to work with: from learning about new cultures to dealing with sensitive and traditionally considered controversial or 'taboo' issues such as death or child abuse. Moreover, they encourage pupils to develop skills such as conflict resolution and critical thinking as part of the storytelling process. Storytelling is supported by some methodologies and educational theories that maximise these benefits and make storytelling a more meaningful, playful and successful activity.

Additionally, this Final Degree Project is designed to be carried out in the subject of English in the early years' classrooms. For the learning of a foreign language such as English, the use of adapted input and the support of non-verbal language is vital to facilitate students' learning, even more in early childhood education. We cannot forget the current situation we are enduring now. Due to the use of the mask, the input is reduced, many of the expressions or dramatizations lose expressiveness and do not communicate as it used to. Therefore, this Final Degree Project attempts to fulfil this limitation with visual support so that children receive sufficient input in the English language.

Thanks to this Final Degree Project, the following competences of the Degree in Early Childhood Education will be developed:

General competences. The general competences present in this Final Degree Project have been unified into the following:

- To know and understand the fundamental psychological, sociological and pedagogical characteristics of pupils at different stages.
- To identify the objectives, curricular contents and evaluation criteria of the Early Childhood Education curriculum.
- To understand, apply and be familiar with the main teaching-learning techniques, methodologies and strategies.
- To be able to recognise, plan, carry out and value good teaching-learning practices.
- To integrate the knowledge needed to solve educational problems.

- To convey information, ideas, problems and solutions to both specialist and nonspecialist audiences.
- To acquire strategies and techniques for autonomous learning.
- To know the intercultural reality and the development of attitudes of respect, tolerance and solidarity towards different social groups.

Specific competences. The specific competences of the following modules are included: Basic Training, Didactic-Disciplinary, Final Degree Project and English Language in Early Childhood Education:

- To understand the educational and learning processes and the developments in the evolutionary psychology in the 0-6 years period, in the family, social and school context.
- To promote the acquisition of habits based on autonomy, freedom, curiosity, observation, experimentation, imitation, acceptance of rules and symbolic play, as the main means of learning about social reality.
- To favour the educational integration of students with difficulties.
- To promote children's knowledge and control of their body and its motor possibilities.
- To understand that the daily dynamics in Early Childhood Education are changing in each student, group and situation and to have the ability to be flexible in the teaching exercise.
- To know how to meet the needs of the students and how to transmit security, calmness and affection.
- To express with appropriate use of verbal and non-verbal communication and be able to master techniques to encourage their development through interaction.
- To know children's literature and to develop strategies for children's approach to literary texts.
- To be able to relate theory with practice in the reality of the classroom and to master observation and recording techniques.
- To be able to express orally and in writing in English (level C1).
- To design, elaborate and evaluate didactic proposals that use reading and dramatization in the English approach in Early Years Education.

- To know the fundamentals of plurilingualism in the design of Bilingual CLIL programmes in Early Years Education.
- To know and apply the didactics of communicative competence in its different components: linguistic, sociolinguistic and pragmatic competences.
- To master the foreign language curriculum (English) in Early Years Education.
- To know the main methodological trends in the teaching of foreign languages and their application to the learning of English at the different levels established in the curriculum.

THEORETICAL BACKGROUND

1. STORYTELLING

1.1 What is storytelling?

There is not a clear definition of storytelling in Education but according to the National Storytelling Network in the USA, storytelling is the art of using words and actions in an interactive way to show elements and images of a story and to engage the imagination of the listener. It also enhances the development of critical thinking, decision-making and confidence in children, for example. Storytelling gives the possibility to work on many aspects with children, both curricular and cross-curricular as well as personal and social.

There are many types of storytelling, some combined with poetry, with theatre, etc. Many of them have these elements in common, according to *What is Storytelling?* (National Storytelling Network):

- o It is interactive. Storytelling has a two-way interaction between the listener and the teller. The feedback received by the listener has a direct influence on the teller and can modify aspects of his or her speech, way of gesturing... Good storytelling arises from the interaction, cooperation and coordination between the teller and the audience.
- It uses words. The use of spoken language or sign language makes it possible to distinguish storytelling from dance or mime.
- It uses actions, vocalisation, physical movements, gestures... All of these can accompany words, give them a complete meaning or replace them. In this way, we can distinguish storytelling from a written document.
- O It always tells a story. In some other forms, such as the poem, a story may or may not be told; but in storytelling, it is ALWAYS told. It can be real or fictional, short or long, cyclical or linear. Nevertheless, it always tells a narrative story with its main traditional elements: characters, plot or narrator.
- o **It encourages the development of the listener's imagination.** As the listener is listening to the story, he or she imagines that world: that situation, those characters

in his or her head and, in turn, creates possible endings for it, developing his or her creativity and imagination. Stories take children to worlds where everything is possible. In these fantasy or real worlds, children develop their imagination and critical thinking, trying to find explanations for what happens, looking for solutions, alternatives, what they would do or how the story would continue from the given ending.

Moreover, all these elements are what let us distinguish a storytelling from a simple reading, dictation, recital, poem, theatre... They make storytelling a unique art with great uses and advantages in early childhood classes.

1.2 Storytelling in Early Years

As mentioned before, storytelling has great advantages for early childhood classes. Stories can be a perfect introduction to a foreign language. It is a very versatile and powerful teaching tool. Among the strong points and reasons why we should use storytelling with early childhood children, are the following ones:

Stories are something fun that they enjoy. In this sense, these resources motivate and challenge them and get them out of the classroom routine. Children have an innate love for stories. They help students to develop positive attitudes towards the foreign language, lowering the affective filter. Storytelling is a moment when children tend to feel relaxed, calm and comfortable.

Listening to a story in class is a shared social experience. Storytelling provokes an emotional response (sadness, surprise, happiness...) in children, which is not only pleasant, but also helps to build the child's confidence (Ellis & Brewster, 2014a). Therefore, storytelling can be understood as a group activity, which fosters children's social and emotional development.

Children live in a limited environment, in which their closest circles, family and school, are the ones that most affect their lives. Stories allow us to join fantasy and imagination to their real world, so that we can broaden this environment and show them further places, situations that are far away from their daily routines, different people, different points of

view and perspectives that, undoubtedly, enrich their world. Thanks to stories, children can get to know and empathise with places, situations, cultures, traditions or people unfamiliar to them. We can also use stories and storytelling to teach them how to deal with a real-life situation. In this line of argument, reading or listening to a story about a situation is the most intimate and closest experience to delve into emotions and feelings. Bringing them closer to different real-life situations prepares them to experience them, helping them to develop critical thinking, decision making and conflict resolution skills in advance.

As previously mentioned, stories have a relevant factor of fantasy and imagination. Children are able to identify with the characters, put themselves in their shoes and imagine possible outcomes to the story or different ways of acting. Therefore, children become personally involved in the story and develop creativity and imagination.

We cannot forget the potential cultural aspect of stories. Through stories, children can develop respect, understanding and appreciation of different cultures (Boris & Peterson, 2018). They can explore their own culture, trying to get to know them better. Through stories, however, they can also experience with cultures most unfamiliar to them, open up to new ideas and activities. It is a good way for children to get to know a new culture, to learn its most significant characteristics, the aspects that we have in common and those that differentiate us, accepting them all and learning to respect them. By learning about other cultures in such a meaningful way, it makes it easier for children to integrate those aspects that they like or that most identify with their personality into their daily lives and, in turn, for the teacher in the classroom. Storytelling improves children's social behaviour, making it easier for them to understand other people, and enhances empathy.

When storytelling is developed in early years, children are encouraged to a continuous interaction both, between the teacher and the students, and within classmates. It promotes active participation and cooperative work in the classroom. Not only is participation enhanced, but also children feel free to respond according to their linguistic or cognitive level.

Storytelling helps develop different learning strategies such as: prediction, guessing, message decoding, general meaning (Ellis & Brewster, 2014). It also develops listening skills and concentration, as children can focus on different elements of the storytelling

such as visual clues, audio clues, language, prior knowledge to understand the story. For this reason, storytelling caters for different types of learners and intelligences, giving each child the choice and respecting that each child gets to the story in the easiest and most meaningful way for each one.

Through storytelling, children learn different values and strategies that help them in their personal growth. However, we cannot overlook the fact that in stories we also find curricular content. The use of stories to introduce or review key words, specific structures or concepts is always a good and proper option. Stories help us to introduce these words or structures in a familiar and contextualised way, which helps children to acquire these contents in a more meaningful way (Ellis & Brewster, 2014). Many stories used with infants and toddlers follow repetitive structures, which makes it easier for children to remember as they are linked to real communicative contexts. Using this strategy for the acquisition of a second language improves verbal competence and listening skills, enriching children's thinking and gradually their own speech.

Given all the advantages that storytelling can bring, it is crucial to select the right story to tell the children, in order to make the most of it. As teachers, it is necessary to follow the criteria to ensure that the stories you select are the most suitable ones to achieve your objectives.

1.3 Criteria to choose books for storytelling

When it comes to storytelling in the classroom, it is essential to choose the right story to tell, so we must follow a criterion. Gathering the ideas from various authors such as Pasa and Beges, (2006) and Nodelman (1988) it is possible to identify different criteria for selecting a story for children:

a. External aspects:

- Size: Stories for pre-school children should be large enough so that they can be read in an assembly and the details can be seen.
- The <u>cover</u> of the story should be eye-catching and capture children's attention at first glance. It should not reveal too much information about

- the story, but simply give clues so that children can try to guess what the story is about.
- Pages: The stories will be handled by teacher or children so the paper should be durable or easy to manage.
- O Author and illustrator: There are many authors and illustrators who have a very distinct style. It is also necessary to take into account the gender perspective and give visibility to female authors and illustrators, and not only use stories written by men. In this way, students are allowed to interpretate the feminist universe into their own world from early ages (Harding, 1987).

b. Internal aspects:

- The <u>content of the story</u> should be appropriate to the level and age of the child, without forgetting the amusing aspect. This will depend on the particular and personal interests of each child and each class.
- o The <u>language used</u> should be adapted to the young age of the children, avoiding the use of very complex words or structures that do not facilitate the comprehension of the story. The key words will be related to the topic and the contents to be worked on, as well as the grammatical structures.
- Ogender or sex perspective: Nowadays it is essential to select stories to children where both sexes are reflected in an equal way. Stories should avoid any gender roles that may transmit wrong and outdated ideas to children.
- Multicultural aspects: In the same way, stories cannot show only one part
 of the world. Stories have to represent the diverse society in which we live.
 People from all cultures must appear in equal situations, without marking
 cultural stereotypes that can instil false and racist ideas to children.
- The <u>illustrations</u> of children's stories can be very different, ranging from colourful to black and white. Teachers should look for those that are most likely to appeal to children or those that best complement the content or theme of the story, without taking the children's full attention.

c. Type of book: The type of book selected is crucial. There are many types of books adapted to the needs of the classroom and to the contents and objectives that the teacher wants to achieve. Some of the most common types of books used with the youngest children are the following:

o Fiction book

o Historical

Non-fiction book

o Poems

o Picture book¹

Dictionaries

o Biographies

All these criteria will be considered to select the most suitable story adapted to the children. Once the story has been selected, other aspects will be taken into account when carrying out the storytelling. One of the most relevant aspects is the verbal and non-verbal communication while telling the story.

1.4 Verbal and non-verbal communication

When telling a story, verbal and non-verbal communication is essential to reach children in the most meaningful way and to make them more interested in the story.

Verbal communication is the process of expressing ideas or thoughts through words. It can be oral or written, in this case the focus will be on oral verbal communication. This type of communication involves a certain number of components:

- o Language
- o Key words
- Grammar

Non-verbal communication is the process by which information is transmitted by means of gestures, signs or clues. In non-verbal communication there are also a variety of elements to be taken into account:

they give more importance to the latter. For this reason, picture books include other types of books: fiction, non-fiction, biographies, etc., and can thus combine both.

¹ Pictures Books are stories in which illustrations play a more important role in the development of the story. These stories may or may not have words. And they are based on the assumption that children understand pictures before words, so

Kinesics: It is the information that is sent unconsciously through gestures or body posture. This can indicate to the audience information about our feelings or state of mind.

EmblemsRegulators

o Illustrators o Adaptors

Affect displays.Posture

 Paralanguage: These are all those speech sounds that do not form words but can change or complete the meaning.

o Qualifiers: Quality of the voice, volume, pace, intonation and pitch

o Segregates

o Silence

- o Proxemics: It is the use of the physical space between the teller and the audience during the communication. This aspect is strongly influenced by culture.
- Haptics: It is everything that is transmitted through touching in communication.
 This aspect is also closely related to culture.

Both verbal and nonverbal language are essential elements in storytelling. Verbal communication should be adapted to the age and level of the children, so that for early-year children must be short, concise and simple. The nonverbal language should enrich the story for understanding in a meaningful way.

Storytelling must be supported by some theories and methodologies adapted to this strategy and complement it, making the most of it.

2. THEORIES AND METHODOLOGIES

2.1 Natural Approach

According to Krashen & Terrell's (1998) in their Natural Approach theory, when we are young we acquire the language skills of our first language or mother tongue involuntarily, we are able to do the same with a second language. It is based on using real or natural situations of communication to develop the language skill of English as a vehicular language.

Krashen and Terrel distinguish between two fundamental concepts: acquisition and learning. Acquisition starts from what the learner hears or reads and is done subconsciously, i.e., implicit knowledge is accessed unconsciously by knowing how to use the language correctly without knowing or being aware of the rules. Learning, on the other hand, is the explicit knowledge of language rules which acts by making corrections to the implicit system before speaking or writing.

According to this theory, the mechanism of a second language acquisition consists of, among others, three elements: the input, the organiser and the affective filter. The input is the set of oral or written texts from the language that the individual wants to acquire and which he or she listens to or reads. The organiser is the part of the brain that memorises and structures, subconsciously, the system of the new language and constructs the linguistic rules (grammatical, semantic, etc.) that each learner will use to produce texts that have not been memorised. It uses logical and analytical criteria to organise and produce knowledge. The affective filter is the part of the learner's brain that selects the information (input) that will reach the organiser and is based on affective factors, such as motivation or distress.

The theory of the Natural Approach is very present in storytelling. First of all, the teaching of a foreign language in the early years is based on how children acquire the language, not on how they learn it. Moreover, as seen above, storytelling lowers the affective filter of children, which makes them develop positive attitudes towards the foreign language. Finally, storytelling creates a real learning situation (telling / listening a story) in which they use the foreign language, English, in this case, as a vehicular language to tell and understand the story.

2.2 Total Physical Response

TPR (Total Physical Response) is a method of language teaching created by Dr. James Asher. This method consists of teaching language through physical activity. It is based on the way we learn our mother tongue. In the first period of our life we do not speak, we do not produce language, but we still understand the commands or instructions given to us by our parents (Asher, 1977).

In TPR, children carry out the actions and orders given by the teacher or by other pupils (in the more advanced stages). At the beginning, the commands, phrases or instructions are very simple but will become more complex as the method progresses.

Children's role is to listen to the teacher and act out the given command. The child will speak in the foreign language when he or she feels ready to do so. It is important to respect this "silent period" and give the child time to speak. On the other hand, the teacher's role would be similar to the role of parents: to give these prompts and to provide children with learning opportunities.

This methodology becomes part of the classroom routines, so that children get involved. In addition, it is easy for younger children to follow the TPR activities because they only have to be focused and attentive to one thing: performing the action they have heard.

Moreover, as they become more familiar with this methodology, children find that they understand a lot of what the teacher says, which makes them feel more confident and comfortable with the foreign language. This is related to the Krasen & Terrell's Natural Approach theory and the affective filter, as children feel successful because of the positive learning experience, which lowers the affective filter.

One of the most relevant aspects to bear in mind is that this methodology takes into account the different ways in which children learn. Most of children's own learning comes through their hands, eyes or ears. TPR activities have visual inputs for visual learners. By integrating TPR with songs or rhymes, auditory learners can arrive at knowledge in a meaningful way. Finally, it is interesting to underline that TPR activities are full of movement and play which help kinaesthetic learners.

Teaching Proficiency Through Reading and Stories

The TPR methodology is closely linked to storytelling, to the point that Blaine Ray (1998) has developed another methodology from it called TPRS (Teaching Proficiency Through Reading and Stories) joining both terms (Slavic, 2008).

Blaine Ray is a high school Spanish teacher in California who developed this methodology while trying to improve his classes and make them attractive to his students.

TPRS is a physical and emotional methodology. Bay points out that in order to acquire a new language the brain needs a great amount of "comprehensible input", which is achieved through the deep understanding of a story and what it requires. Another significant aspect of this methodology is that it uses the interaction between teacher and students to create opportunities for learning and speaking (Kariuki & Bush, 2008). TPRS is strongly influenced by two theories previously seen:

- TPR by James Asher: TPRS was originally called Total Physical Response -Storytelling, as it had arisen from putting this methodology into practice in the classroom.
 - TPRS changes the imperative form of the TPR methodology to third person narrative storytelling. Bay supports the principle of a stress-free classroom environment, where children speak when they feel ready. The motor part of TPR is shorter in TPRS, as this methodology focuses on the value of reading.
- Natural Approach by Krashen & Terrell: The TPRS methodology focuses on several aspects of Krashen & Terrell's theory: language acquisition, input, and affective filtering.

Bay specifies that the process of language acquisition is an unconscious process and that it develops thanks to a meaningful input for the child and a stress-free environment that favours the lowering of the affective filter. Storytelling fits very well in these three terms as it introduces information in a meaningful and graded way in a given context and is a fun activity that gets children involved and interested, developing positive attitudes towards the foreign language.

In the TPRS methodology three steps can be identified:

- 1. Establish meaning: In this first stage the teacher, through the comprehensible input, uses TPR and personal questions to introduce the key words and structures of the topic to be worked on (Brune, 2004).
 - At the beginning, introducing key words through TPRs was a fundamental part of this methodology, but it has become less and less important, as some words are difficult to turn into gestures. Some authors point to the use of sign language.
 - Personal questions are questions that lead to the construction of the story and can make it change. The teacher tells the story while pausing to ask questions to the

students. The stories that are used are characterised by being stories with a lot of fantasy and madness, where anything can happen.

- 2. Story practice: This part is subdivided into three moments. First, the teacher retells the story, without acting, asking questions about the key words and the comprehension of the story. Then, the students retell the story in pairs or groups. This usually lasts only a short time because this methodology does not focus on language production but on comprehension (Honorat, 2003). And finally, an aspect of the story is changed. The teacher provides visual elements of the story (images, words...) and something changes: the time or place where the story takes place, the number or gender of the protagonist... then they retell the story with these modifications.
- **3. Literacy:** Students tell the story of their choice: the original story, with the modifications seen or with others they make; and they answer the questions orally or in writing. In order to respect the stress-free environment, this part can be done voluntarily, freely or in groups.

Although it was created to work in Spanish with high school students, it has been adapted to an infinite number of languages and school levels. This methodology is still somewhat new and is still being refined.

Moreover, it is also closely related to the New London Group's Multiliteracies theory, Serafini, F., & Gee, E. (2017), which argues that there are different ways of communicating, representing knowledge and producing language. All these ways are related to each other, but each child has a different one which must be respected and understood. Therefore, it is essential to incorporate different visual, written and auditory inputs.

2.3 Content and Language Integrated Learning (CLIL)

Marsh & Marsh's (2012) Content and Language Integrated Learning (CLIL) involves teaching both subject content and foreign language in an integrated way. The foreign language, in this case English, is used to teach content and vice versa.

This methodology follows three basic principles:

- The language, English, is used for learning the contents of other subjects, but also for understanding and communicating.
- The content is what determines the type of language needed in each situation (story, poem, song, rhyme, tongue-twitters, riddles, conundrums...)
- Interaction is given more attention than grammatical accuracy.

This methodology is based on guiding principles, the 4 C's of Coyle, (2005):

- Content: This is the centre of the learning process. It is about students not only
 acquiring knowledge of the topic or subject being worked on, but also creating
 their own knowledge, skills and understanding.
- Ocognition: This methodology challenges students to think, review and reflect on the knowledge they have acquired. Learners are motivated and encouraged to develop increasingly higher thinking skills. It aims to develop learners' ability to analyse linguistic commands so that they can create their own interpretation of the content.
- <u>Culture</u>: CLIL methodology celebrates *pluriculture* and plurilingualism. That is
 why it is based on transmitting tolerance and knowledge of foreign cultures,
 because it is basic for learning a foreign language to promote international
 understanding.
- Ocommunication: Language is the way for communication and learning. Interaction between teacher and students is fundamental to learning. The language used should be related and suitable for the learning context. Three different types of languages can be identified:
 - Language of learning: this is the specific key words that need to be learned about the subject being worked on.
 - Language for learning: the specific structures that need to be learned to work on the subject.
 - ➤ Language through learning: all those words and structures that we use to make ourselves understood, independently of the theme we are working on.

CLIL methodology is closely related to storytelling at early years, since at this age the foreign language is not worked on directly but is used as a vehicle to work on familiar and interesting topics to children, such as stories. The communication aspect mentioned above is intimately connected with storytelling, when a story is told, 'language of learning' and 'language for learning' but mainly 'language through learning' are worked, trying to make children interact and understand the full meaning of the story.

DESIGN OF THE PROPOSAL

1. CONTEXT

This design proposal is aimed at a state two-form entry school, for 3-, 4- and 5-year-old children. The number of children per class depends on the level: in the 3-year-old and 5-year-old class there are 18 children per class; but in the 4-year-old class there are 10 children in each class.

This state infant and primary school is located in the city centre of Palencia. It does not have a bilingual programme or a bilingual section and there is only one specialist English teacher.

However, it is important to point out that the children, whom the proposal will be carried out, are not very used to storytelling or working with stories, so it is something new and unfamiliar to them and really challenging for this teacher.

This proposal is designed for English, as a second language, subject. This school dedicates a total of one and a half hours of English per week, divided into three 30-minute sessions.

The proposal will be designed for the 4-year-old class, which is the intermediate year, and then, the necessary adaptations will be performed for the upper and lower years. Moreover, I was assigned to the 4-year-old class for my internship, so I had a better knowledge of this class and a wider perspective of the different standards.

2. METHODOLOGY

The proposal follows a methodology based on the theories developed previously.

According to the *BOCyL*, *DECRETO 122/2007*, de 27 de diciembre; por el que se establece el currículo del segundo ciclo de la Educación Infantil en la Comunidad de Castilla y León, the methodology should consider the characteristics of each child, adapt the level to their development, pace of learning and favour and enhance a meaningful learning.

Students will be encouraged to be the protagonists of their own learning, to discover from experience by working together. The teacher will be the guide or facilitator of their knowledge, trying to create situations that foster student learning. Also, the teacher will use English as a vehicular language to perform routines, play games, sing songs and work on the story. Thinking Skills strategies will be used as educational tools to facilitate meaningful learning by prompting a critical reflection on the students.

3. THE BOOK

The selected book is The Picnic written by Ned Jensen and illustrated by Signe Nordin (annex 1).

In order to provide a complete analysis of the book and its parts, Lukens, Smith and Miller's (2013) premises will be followed. In this respect, the plot of the story explores the probable friendship or brother/sisterhood between two children, Ted and Peg, who decide to go on a picnic. They prepare the things they need and put food in the basket (cheese, sandwiches, crisps, lemonade, apples and cookies). Finally, a mouse sneaks into the basket and the children receive a funny surprise. As it can be observed, there is a chronological order in the story, a technique that lets young and beginner readers follow the story without complications. Moreover, as it has been already mentioned, there are two characters, both are the protagonists and they are children; therefore, readers can identify with them through their personality and physical traits and the actions they develop along the story. Apart from that, the narrator point of view is the traditional third person one, the so-called 'omniscient', who knows every single aspect of the story.

Taking into account the format, we can underline that this book is not a physical one, in the sense that we cannot buy it at a book shop, but a book that is available to download at Reading A-Z website. This format makes stories and storytelling accessible to everyone at no extra cost. The website gives the opportunity to project it on screen, download it in colour or in black and white and different formats.

3.1 Criteria for the selection of the book

The choice of the book is essential to the proposal, so the following criteria have been considered, based on the criteria described in the theory:

- As said before, the fact that the book is available online gives you the possibility to print it in the size of your choice. In this case, this teacher will print it in <u>A3</u> size, as a big book², so that the children could see it perfectly as they are sat on the carpet in assembly.
- o The book is about <u>food</u> as it's the unit developed by the English class teacher.
- Analysing the level of the children whom this teacher will perform the storytelling, the story should have <u>simple and repetitive structures</u>, so that the children could understand easily and later produce them. Pictures were clear, plain and explicit.
- It is essential that <u>both genders</u> (male and female) are identified and depicted in the book. Also, the characters should not meet any stereotypical or discriminatory attitudes.
- Likewise, taking into account the characteristics of the different classes where the storytelling will be developed, it is important to include <u>cultural diversity in the</u> <u>characters.</u>
- As mentioned before, the website gives you the possibility to download the story
 in colour or black and white. Considering the experience with the group, it was
 decided to use the <u>colour</u> version to raise children's motivation and attention.
 Pictures has soft colours and a familiar background for children.

4. OBJECTIVES

The following **general objectives** will be worked through this proposal:

- To arise interest, love and pleasure for literature and stories in pupils while sitting comfortably and paying attention.
- To engage students through the creation of aesthetic reading experiences.
- To encourage children to participate in reading the story or parts of the story with the teacher.

² The words are underline according to the criteria explained in the theory part.

- To develop reading strategies such as prediction, guessing, hypothesising and message decoding.
- To perform a guided dramatization with the children of a given situation with the use of structures and key words previously worked.
- To show helpful and cooperative attitudes in a variety of games.
- To foster oral participations in the foreign language, integrated into the class context.
- To recognise the main content of short oral texts in the English as a vehicular language on topics close to their own experience, supported by non-verbal language or a sequence of images.
- To follow instructions given in the foreign language, contextualised within classroom routines, by means of verbal and non-verbal responses.
- To reproduce aspects of sound, rhythm, stress and intonation characteristic of the foreign language in songs or rhymes.
- To promote healthy habits.

In addition, the following **specific objectives** will be developed:

Text level:

- To identify the characters of the story
- To sequence stories using picture and sentence cards.
- To retell stories using realia.
- To dramatize stories.
- To create a mini book.

Sentence level:

- To punctuate sentences correctly: capital letter and full stop.
- To identify actions and nouns

Word level:

- To create words using pegs.
- To recognise the sound associated to letter p.

5. PROPOSAL

- Level: 4-year-old class
- **Timing:** 4 weeks, 12 lessons (three lessons of half an hour per week)

Resources:

- o 'Fruities' glove
- o The Picnic book
- Food and story flashcards
- Cups and small balls
- o Fishing rods
- o Yes / no signs.
- Smartboard
- Mouse

- Pegs and depressors
- Interactive and physical worksheets
- o Basket
- o Tablecloth
- Food realia

• Proposal development:

All sessions will start carrying out the classroom routines, which are the follow ones:

Everybody around the mat' song:

Everybody around the mat
Around the mat x2
Everybody around the mat
Sitting on the floor

- o **Indian position chant** to be ready to listen.
- o **Hello everybody:** Greet all the children, send kisses, hugs, and hearts.
- O Day of the week: They associate a part of the body to each day of the week. Then, through movements, children indicate which day it is.
- Weather: Using a wheel, students sing the weather song and say what the weather is like today.

5.1 Storytelling tasks

The different sub-tasks for each lesson will be developed according to the following schedule:

	Monday	Tuesday	Wednesday	Thursday	Friday
1 st week	Approach		Approach	Approach	
2 nd week	Tell the story		Text level: Characters and sequence the story	Text level: Make a pocket- story	
3 rd week	Sentence level: Capital letter and full stop		Sentence level: Identify actions and nouns	Word level: Build the words	
4 th week	Word level: Alphabet in my mouth		Innovating the text: Change junk for healthy food	Final task (inventing the text): Dramatization	

1st week

Lesson 1. Approach: Healthy food

- \circ 5 minutes \rightarrow Routines as previously explained.
- \circ 8 minutes \rightarrow Sing and perform the song 'Five little fruities' using a glove with different fruits on each finger. First, the teacher presents the glove with the fruits (annex 2). Then she sings the song:

Five little fruities standing on the table smell mmmm, juicy and good we look to the left we look to the right and I eat one ... yummy, yummy. Until are outside Bye!

The teacher sings and performs each verse, and the children follow the teacher and try to sing along. Then sing again, removing one fruit at a time.

7 minutes \rightarrow Introduce healthy food through flashcards: fruits, sandwich, vegetables and others, emphasize that it is good for them (annex 3).

10 minutes → Play 'What is missing?' flashcard game. The children will cover their eyes ('cover your eyes or not surprise'), the teacher will remove one of the flashcards presented earlier. Then a child will be asked which one is missing. Depending on the level of each child, they will be given different clues: say the name of the whole food to identify which one is missing or give them a choice between two options.

Lesson 2. Approach: Junk food

- \circ 5 minutes \rightarrow Routines.
- \circ 5 minutes \rightarrow Sing and perform the song 'Three little oranges 1, 2, 3...'. First, the teacher presents the song and the gestures. Then, the song is sung all together:

Three little oranges 1, 2, 3

Two bananas for you and me

Cheese and ice cream in my tummy tum tum

And some chocolate yummy, yummy yum

The teacher sings and performs each verse, and the children follow the teacher and try to sing along.

7 minutes \rightarrow Play 'Who took the cookies from the cookie jar?', with visual aids (annex 4).

Who took the cookies from the cookie jar?

Marta took the cookies from the cookie jar.

Who? Me?

Yes, you

Not me

Then, who?

Julia

Julia took the cookies from the cookie jar...

- o 6 minutes → Introduce junk food through flashcards: cake, chocolate, ice cream, and others, emphasize that it is bad and harmful for them.
- 7 minutes → Play <u>cup game with the flashcards</u>. Children will play two at a time.

 They will be given a cup and a small ball. The children will place the ball in front of the flashcards. The teacher will say a flashcard and the children will have to

put the cup on top of the card. Finally, when she says 'Tutti Frutti' they will put the cup on top of the ball. Whoever does it first, wins.

Lesson 3. Approach: mix, healthy and junk food

- \circ 5 minutes \rightarrow Routines.
- 7 minutes → Perform <u>fruits TPR</u>. The teacher will say some fruits (banana, apple, melon, orange and fruit salad) linked to a gesture. The children will imitate these gestures and depending on the level, will produce or try to produce the name of the fruit.




Figure 1. Fruits TPR gestures

Sing and perform a version of the song 'Hokey Pokey' a traditional song in English culture. First, the teacher sings the song making gestures. Then, the song is sung all together, children follow the teacher and try to sing along.

You put the basket up
You put the basket down
Up, down, up down
Shake it all around
Do the Hokey Pokey and turn around
That what's all about
You put chocolate in
You put chocolate out
In, out, in out
Shake it all around
Do the Hokey Pokey and turn around
That what's all about...

o 10 minutes → Play fishing rod flashcard game. The flashcards of healthy and junk food will be displayed. There will be a quick review of the flashcards and then the game will be played. Each flashcard will have a clip and with a toy fishing rod (magnetic) the children will have to 'fish' the correct flashcard.

2nd week

Lesson 4. Tell the story.

- \circ 5 minutes \rightarrow Routines.
- \circ 25 minutes \rightarrow Tell the story.
 - Storytelling routine to get children ready through the chant:

Eyes are open.

Ears are listening.

Hands are still.

Lips are closed.

- Before the story: Looking at the front cover, children will answer different yes or no questions, with yes/ no signs, about what they can see and then, what they think the story is about.
- During the story: Each page will be read, and then simple questions will be asked about what they see in the illustrations. Language will be supported by gestures, so children can understand meaning easily.

Lesson 5. Text level: Characters and sequence the story.

- \circ 5 minutes \rightarrow Routines.
- \circ 7 minutes \rightarrow <u>Tell the story</u>, quick reading.
- 8 minutes → Get to know the characters in the story. Children will identify the characters in the story (a boy, a girl and a mouse) by selecting the correct ones in an <u>interactive activity</u> (annex 5) Then, they will select the physical features of the characters: colour hair, face, glasses, etc.
- o 10 minutes → Children will <u>sequence the story in order</u> using flashcards of the story with the written sentences (annex 6).

Lesson 6. Text level: Make a pocket-story.

- \circ 5 minutes \rightarrow Routines.
- 25 minutes → Children will colour and build their own mini book. The teacher will provide them with a small and black and white version of the story, so they can colour the important elements of each page (annex 7).

3rd week:

Lesson 7. Sentence level: Capital letter and full stop

- \circ 5 minutes \rightarrow Routines.
- \circ 9 minutes \rightarrow Play 'Who took the cookies from the cookie jar?' (From lesson 2).
- o 16 minutes → Children will <u>identify capital letters</u> in the sentences of the story and write the missing full stops (annex 8)

Lesson 8. Sentence level: Identify actions and nouns.

- \circ 5 minutes \rightarrow Routines.
- 10 minutes → Sing and perform a version of the song 'Hokey Pokey' (from lesson 3)
- 15 minutes → Children will recognise different types of words: actions (verbs) and nouns. Nouns, flashcards, from the story (Ted, Peg, mouse, picnic) will be displayed around the classroom. Actions from the story (go, get, put, eat) will be linked to a gesture. The teacher will say nouns and verbs, the children will do the action of the verb or touch the flashcards if it is a noun (annex 9).

Lesson 9. Word level: Build the words

- \circ 5 minutes \rightarrow Routines.
- \circ 25 minutes \rightarrow Class will be split in two.
 - Group 1: They will build words from the story (Ted, Peg, picnic, mouse, go, get, put and eat) using sticks and pegs (annex 10).
 - Group 2: Children will match the word with the picture (annex 11).

4th week:

Lesson 10. Word level: Alphabet in your mouth: sound /p/

- \circ 5 minutes \rightarrow Routines.
- o 5 minutes → Sing and perform the song 'Alphabet in my mouth.' First, the teacher will sing and make the gestures. And then, children will follow the teacher:

I have the whole alphabet in my mouth x3

And I like to read

I have the P, p-p in my mouth x3

And I like to read

- o 5 minutes → Children will practise the sound /p/ from the story: Peg, picnic, put, crisps and apples.
- 15 minutes → To work on the /p/ sound, children will do an interactive activity
 (annex 12). They will distinguish whether the words the teacher pronounces have
 the /p/ sound and where it is at the beginning or at the end of the word.

Lesson 11. Innovating the text: changing junk food for healthy food

- \circ 5 minutes \rightarrow Routines.
- \circ 5 minutes \rightarrow Perform fruits TPR (from lesson 3).
- \circ 7 minutes \rightarrow Retell and reread the story, emphasize that it is good or bad for them.
- o 13 minutes → Children will replace junk food for healthy food in the story. They will paste some stickers in the big book and at the end they will tell the story together, only with the healthy food changed (annex 13).

Lesson 12. Final task: Dramatization

- \circ 5 minutes \rightarrow Retell and reread the story.
- 20 minutes → The teacher will bring different foods, those that appear in the book and others that have been worked on. Children will go on a picnic to the playground, following the structure of the story. First, some children will put the food one by one into the picnic basket. Then, they will go out to the playground with the teacher and other children will take the food out. Finally, the teacher will unexpectedly take the mouse out of the basket.

o 5 minutes → Once in the classroom, the <u>assessment</u> will be carried out. The children will be asked different questions related to reading comprehension. They will be given several options, each corresponding to a basket, and the children will show the A or B sign if they think it is the right one (annex 14).

6. ADAPTATION FOR 3-YEAR-OLD CLASS

In order to adapt this proposal to the 3-year-old class, several tasks will be modified or changed to reduce complexity. In addition, the teacher will enhance even more her verbal and non-verbal discourse. The activities to be modified are as follows:

Lesson 2: Replace 'Who took the cookies from the cookie jar?' for 'Family Cookie' Sing and perform the song using a glove with all the cookie members of the family (annex 15):

Daddy cookie, daddy cookie
Where are you?
Here I am, Here I am
How are you?

Same with mummy, brother, sister and baby.

The teacher sings and performs each verse, and the children follow the teacher and try to sing along. Then, we sing again, showing one cookie at a time until they are all done.

- Lesson 5: Children will sequence the story in order using flashcards of the story. To help them, the flashcards will be numbered, and sentences will be removed to pay attention to the pictures, so that the children can also use the numbers to sequence the story (annex 16).
- Lesson 7: Children will identify capital letters in the sentences of the story and write the full stops missing. During this activity, the teacher will guide them with yes and no questions or by giving them two options about where to put the full stop and then, they will choose.

- Lesson 9: As a whole class, 3-year-olds will do the <u>matching activity</u>, using the interactive smartboard.
- **Lesson 10:** The 3-year-olds will <u>identify the /p/ sound in different words or not</u> and they will classify them according to the sound.

7. ADAPTATION FOR 5-YEAR-OLD CLASS

Furthermore, the teacher will be modified or changed to go one step forward towards reading and writing and turning task more challenging for the age. The activities to be modified are as follows:

Lesson 2: Replace 'Three little oranges 1, 2, 3..." for the song 'Hot potato'
 Sing and perform:

Hot potato, hot potato x3

Potato, potato, potato

Mashed banana, mashed banana x3

Banana, banana, banana

Cold spaghetti, cold spaghetti x3

Spaghetti, spaghetti, spaghetti

Hot potato, hot potato

Mashed banana, mashed banana

Cold spaghetti, cold spaghetti

Spaghetti, spaghetti, spaghetti

- Lesson 5: Children will sequence the story in order using more pictures of the story to increase difficulty (annex 17). We will read every sentence slowly pointing in the picture what the sentence says.
- Lesson 7: Children will identify capital letters in the sentences of the story and write the missing full stops. In addition, 5-year-olds will rewrite complete sentences correctly, using capital letters and full stops (annex 18).

Lesson 10: To work on the /p/ sound, children will make an interactive worksheet. They will distinguish whether the words the teacher pronounces have the /p/ sound and if it is at the beginning or at the end of the word. Some more words out of the story will be added (pencil, cap, pig and lip).

8. ASSESSMENT

The assessment of the proposal will be divided into two parts:

- **Teacher assessment:** The teacher will systematically observe the children during the whole unit and will also use an assessment activity in lesson 12. With all the data collected through observation and the assessment activity, an assessment rubric (annex 19) will be filled in.
- **Self-assessment:** Self-assessment will take place at the end of the unit, to give the children time to reflect on and assimilate the feelings they experienced during the Final Task. This activity will be developed using stickers of faces. The teacher will ask the following questions and the children will be given a template (annex 20) to answer to the extent that they feel they can.
 - 1. I like the story, or I don't like.
 - 2. I participated in the activities, songs, games, TPRs and role play.
 - **3.** I remember the tittle of the story.
 - **4.** I can name two characters of the story.
 - **5.** I can name three healthy food.

The 4-year-olds will only answer questions 1 to 4. The 3-year-olds will answer questions 1, 3 and 4.

RESULTS

Original design and changes

During the design of this proposal, this teacher was in her internship period, so it was partially implemented. It could not be fully implemented due to several circumstances.

One of the difficulties found in applying the proposal was the available time:

- Firstly, it was implemented in two weeks to meet the unit of food. So, it could not be extended any longer because the next unit about clothes started.
- The English teacher devoted great part of the sessions to routines. So, the activities related to the book could not be very long.
- Finally, following the teacher recommendation, the introduction to the story was longer than expected, which resulted in reducing the number of activities during and after the story.

In addition, children were not used to storytelling in English. Therefore, the proposal was really challenging because it was a way to introduce children to stories.

Having said that, the proposal had a duration of only three weeks, two of them for the approach working on the food contents about healthy and junk food. Only one week was devoted to the storytelling: the activity of changing junk food for healthy food and, in the last session, the final task, the dramatization.

Considering this experience, some changes are made to present a more extended proposal. First of all, the time set to the routines per session will be reduced, selecting those that are considered essential. In addition, the approach to the story is shortened to one week, to work less on the contents of the story but to favour the knowledge of those contents **through** the story thanks to reading strategies: prediction and guessing. Also, the proposal has more linguistic approach to work on the three levels (text level, sentence level and word level) in more deeply. Finally, phonics arre included from story.

Children motivation

The children demonstrated great interest and got involved in the story. They listened very attentively, answered questions correctly showing understanding. They participated actively, giving feedback through comments and non-verbal language.

Originally, the big book was printed in black and white, only some important elements (food and characters) of the story were coloured to drop children attention. However, children felt a bit disappointed and did not find it attractive enough: "Hay que colorearlo." "Está sin terminar" were some of their comments. As they were not used to stories, they were not familiar to all kind of stories specially this one in black and white. Consequently, a colourful version has been provided for this proposal.

Due to the fact of not been used to stories, the children were not pleased with the end of the story ether with rereading and revisiting the story every session: "Este cuento ya lo hemos leído." "Ya lo trajiste ayer". Nevertheless, they loved to dramatize the story and had a great fun with the unexpected mouse, even though they knew the end of the story, they wanted to do it again and again.

CONCLUSIONS

FINAL CONSIDERATIONS

The methodologies and theories previously mentioned have been applied in the design of the proposal:

Storytelling is the core subject of this Final Degree Work. Therefore, all the distinguishing elements of storytelling as well as its advantages and possibilities for children in early years have been taken into account:

- On the one hand, the criteria mentioned in the theory (size, structures, theme, gender perspective, cultural aspects...) were followed for the selection of the story: simple and repetitive structures, plain and explicit pictures; both genders are present without stereotypical or discriminatory attitudes so is <u>cultural diversity</u>.
- On the other hand, a story is told (*The Picnic*) about two children who decide to go on a picnic and prepare the food they want to take with them. Before telling this story, a series of questions about the front cover are asked, thus they can

predict what the story will be about. During the story, the children answered questions about what they see in every page of the story. Pre-reading and reading strategies are being developed. The children participate actively by answering verbally or with yes or no signs. There is a constant <u>interaction between the children and the teacher in a closed context situation.</u>

- The teacher is aware of the importance of <u>verbal and non-verbal language</u>, both
 written but specially spoken. To tell the story: *Ted and Peg go on a picnic* <u>non-verbal language</u>, such as facial expressions, illustrators, emblems, gestures,
 actions; intonation, pace, volume are used to enhance meaning and emphasise key
 language.
- Reading the story *The Picnic* is a <u>social experience</u> where children interact with each other, empathise with the characters, recognise the familiar setting of the story, express their feelings ('surprised' when the mouse appears) with their classmates.
- Children are introduced to an experience that may not have had, going on a picnic.
 They become <u>familiar with this activity while working on food, healthy and unhealthy food in a foreign language.</u>

The Natural Approach theory has also been integrated into the proposal. Storytelling creates a real, concrete communication situation, with a very specific context and a clear instructional language. English is used as a vehicular language to work with and through the story on aspects related to food and language skills. Also, there is a clear difference between the activities designed for language acquisition (storytelling, flashcards games, identify the characters...) and those designed for language learning (identify the capital letters, the full stops, differentiate between actions and nouns and sounds).

Likewise, the **Total Physical Response** is present in this proposal. There are some activities and tasks in which gestures or actions are linked to a clear instruction or key language Fruits TPR: banana, apple, melon, orange and fruits salad, linked with different positions of arms and hands).

In addition, aspects of the new **Teaching Proficiency Through Reading and Stories** (TPRS) methodology, which integrates TPR and Natural Approach, have also been integrated:

- <u>Establish meaning:</u> Before the storytelling, some of the most relevant words of the story are introduced during the approach week through songs, games and TPRs. Later, when the teacher reads the story, children are asked questions (question activity with yes or no signs).
- Story practise: An activity in which students have to change elements of the story
 (change junk food for healthy food) and then tell the story with these changes.
 Besides, children will act the story out which will foster imagination and
 creativity.
- <u>Literacy</u>: Different levels of language are considered: text, sentence, word and phonic are worked through different tasks and their adaptations. Moreover, the children make a mini book, which they take home to read or try to read the story to themselves and tell their families which will reinforce reading habits.

The whole proposal is designed following the three basic principles of **CLIL** methodology:

- English is used to learn other contents in the subject of knowledge and understanding of the world (food and healthy habits) and language (characters, plot order, capital letters, full stops and different parts of speech, words, sounds).
- It is the content that determines the type of text used: description of the characters and instructions for the picnic.
- More importance is given to fluency than to grammatical accuracy. The teacher will provide structures so that the students will try to express themselves.

Finally, the three types of language can also be identified according to one of **Coyle's C's:** Communication:

- <u>Language of learning</u>: linked to the specific topic of food using flashcards, songs and TPRs activities that work on key food language.
- <u>Language for learning</u>: linked to orders and instructions given to play games, songs, carry out routines and tasks.
- <u>Language through learning:</u> Linked to the new language that will emerge through learning. Children will change elements from the story and will dramatize the story..

REFLECTIONS

To conclude my Final Degree Work, I would like to reflect on some aspects that arose

during the design of the project.

I believe that it was a great advantage my internship as I took into account the results

from my implementation to design this proposal which has the potential to be expanded

and complemented with other class activities or projects.

Therefore, from my point of view, it would be essential to develop an approach to reading

through Phonics as a parallel method to Storytelling. Children would start learning some

letters and sounds through chants and gestures and would build words from sounds and

letters by putting them together to make simple words.

Something else that came to my mind was to create a 'story box' in the classroom to

revisit and recall the stories told in class. We could have a box for each story that will be

part of the 'Reading Corner'. Children can do the activities again.

As a future Infant teacher, specialised in English, I would like to be able to implement

this proposal once more, improve it and extend some of my ideas. In addition, thanks to

this work I have been able to deepen in storytelling techniques in a foreign language.

In my opinion, now I am able to design a unit based on a story, take advantage of the

techniques and anticipate some difficulties. I really would like to work and use stories to

teach children in Early years through a foreign language, English.

I would like to finish my Final Degree Work with a quote by Roald Dahl:

"If you are going to get anywhere in life you have to read a lot of books."

Roald Dahl.

REFERENCES

Legislation

- Amin, A., González, R., Hill, E., Justo, M. A., Agudo, M. T., Kelly, R., ... & Tosh, B. (2012). Currículo integrado hispano-británico para educación infantil y orientaciones para su desarrollo= Spanish/English Infants Integrated Curriculum. Ministerio de Educación.
- DECRETO 122/2007, de 27 de diciembre; por el que se establece el currículo del segundo ciclo de la Educación Infantil en la Comunidad de Castilla y León
- ORDEN EDU/721/2008, de 5 de mayo ; por la que se regula la implantación, el desarrollo y la evaluación del segundo ciclo de la educación infantil en la Comunidad de Castilla y León

Theorical background

- 5 Criteria for Selecting Read-Aloud Books for Children Year Round Homeschooling. (n.d.). Retrieved April 25, 2021, from https://www.yearroundhomeschooling.com/5-criteria-selecting-read-aloud-books-children/
- Alario M. del Carmen; Alonso Ramírez, María de la Calle; Robledo Ortega, Miguel Ángel; Gómez Romero, María Belén (2004). *Portfolio europeo de las lenguas. Mi primer portfolio* (3-7 años).
- Alario, M. del Carmen; Guillén, C.; Vez, J. Manuel (2000) *Didáctica de las lenguas extranjeras*//. Madrid Síntesis (Infant and Primary Education)
- Ángel, M., & Santos, B. (n.d.). Análisis de la metodología AICLE como medio de aprendizaje de una lengua extranjera.
- Asher, J. (1977) Learning Another Language Through Actions: The Complete Teacher's Guidebook. California: Sky Oaks Productions.
- Bernal, R., & Arcángel, M. (2010). *TPR-Storytelling a key to speak fluently in English*. Cuadernos de Lingüística Hispánica.

- Boris, V. & Peterson, L. (2018). What Makes Storytelling So Powerful?
- Brune, M. K. (2004). Total Physical Response Storytelling: an analysis and application.
- Coyle, D., Hood, P., & Marsh, D. (2010). CLIL.
- Coyle, D. (2005). CLIL Planning Tools for Teachers 4Cs Curriculum Guidance 3As Lesson Planning Tool Matrix Audit Tool for Tasks & Materials.
- David Beal, K. (2011). The correlates of storytelling from the teaching proficiency through reading and storytelling (tprs) method of foreign language instruction on anxiety, continued enrollment and academic success in middle and high school students.
- Decker, B. (n.d.). Body Language: The Effectiveness of Total Physical Response Storytelling in Secondary Foreign Language Instruction.
- Ellis, G., & Brewster, J. (2014a). *Tell it again!*: the storytelling handbook for primary english language teachers. British Council.
- Er, S. (2013). Using Total Physical Response Method in Early Childhood Foreign Language Teaching Environments. *Procedia Social and Behavioral Sciences*, *93*, 1766–1768. https://doi.org/10.1016/j.sbspro.2013.10.113
- GUIDE TO GOOD BOOKS Criteria for selecting quality children's books. (n.d.).
- Harding, S. G. (Ed.). (1987). Feminism and methodology: Social science issues. Indiana University Press.
- Honorat, A. (2003). Total Physical Response Storytelling (TPRS): A practical and theoretical overview and evaluation within the framework of the national standards.

 Retrieved from https://search.proquest.com/openview/1c47fe883590f4adc0877b3aa245601a/1?pq-origsite=gscholar&cbl=18750&diss=y
- Kariuki, P. N. K., & Bush, E. D. (2008). Running head: EFFECTIVENESS OF TPR STORYTELLING. In Annual Conference of the Mid. South Educational Research Association.
- Karpouza, E., Zampanioti, A., & Karakitsios, A. (2014). *Children's books in education:* teachers' and students' selection criteria.

- Krashen, S., & Terrell, T. (1998). The Natural Approach: Language Acquisition in the Classroom. *Alemany Press*.
- Library, J. M. P., & Mccarthy, R. E. (n.d.). Student storytelling: A strategy for developing oral literacy in the intermediate grades. Retrieved from https://scholarworks.lib.csusb.edu/etd-project/1093
- Lukens, R., Smith, J. & Miller, C. (2013). *Critical Handbook of Children's Literature*. Pearson.
- Marsh, D., & Marsh, A. D. (2012). Content and Language Integrated Learning (CLIL)

 A Development Trajectory.
- Meyer, O. (n.d.). Introducing the CLIL-Pyramid: Key Strategies and Principles for CLIL

 Planning and Teaching. Retrieved from https://www.researchgate.net/publication/275887754
- Nodelman, P. (1988). Words about pictures: The narrative art of children's picture books. University of Georgia Press.
- Pasa, Laurence, and Claire Beges. "Des livres de Jeunesse pour la classe : les quels et pour quoi faire." Les Dossiers des Sciences de l'Éducation 15 (2006): 89-101.
- Ray, B., & Seely, C. (1998). Fluency through TPR storytelling: Achieving real language acquisition in school. Command Performance Language Institute.
- Rodari, G. (1999). *Gramática de la fantasía: introducción al arte de inventar historias*. Ediciones Colihue SRL.
- Serafini, F., & Gee, E. (Eds.). (2017). *Remixing multiliteracies: Theory and practice from new London to new times*. Teachers College Press.
- Slavic, B. (2008). TPRS in a Year! Retrieved from www.benslavic.com
- Slide. (n.d.). Moving from the 4Cs Framework to a PluriLiteracies approach for CLIL.
- Stoyle, P. (n.d.). Storytelling benefits and tips. *British Council*. Retrieved from https://www.teachingenglish.org.uk/article/storytelling-benefits-tips
- What is TPRS? | TPRS Books. (n.d.). Retrieved April 25, 2021, from https://www.tprsbooks.com/what-is-tprs/

Why is storytelling important to children? - BBC Teach. (n.d.). *BBC Teaching*. Retrieved from https://www.bbc.co.uk/teach/why-is-storytelling-important-to-children/zvqcnrd

Proposal

("Reading A-Z: The online reading program with downloadable books to print and assemble | Reading A-Z," n.d.)

("Reading Rockets | Launching Young Readers," n.d.)

ANNEX


ANNEX 1: THE STORY





Ted and Peg go on a picnic. Peg gets a picnic basket.

The Picnic • Level B



Ted puts in cheese.



Peg puts in sandwiches.

The Picnic • Level E

5



Ted puts in crisps.

6




Peg puts in lemonade.

The Picnic • Level B



Ted puts in apples.

8



Peg puts in cookies.

The Picnic • Level B

9



Who put the mouse in the basket?

ANNEX 2: FRUTIES GLOVE



ANNEX 3: FOOD FLASHCARDS







ANNEX 4: COOKIE JAR



ANNEX 5: CHARACTER'S INTERACTIVE ACTIVITY










ANNEX 6: SEQUENCE ACTIVITY CARDS (4-YEAR-OLDS)



Ted and Peg go on a picnic.



Ted puts in cheese.



Peg puts in sandwiches.


The Picnic • Level B




Who put the mouse in the basket?


ANNEX 7: POCKET-STORY























ANNEX 8: IDENTIFY CAPITAL LETTERS AND FULL STOP. (4-YEAR-OLDS)

Name: • Peg puts in cookies . 1) Ted and Peg go on a picnic ²) Peg gets a picnic basket Ted puts in crisps Peg puts in lemonade 5 Ted puts in apples

ANNEX 9: NOUNS FLASHCARDS









~ 59 ~

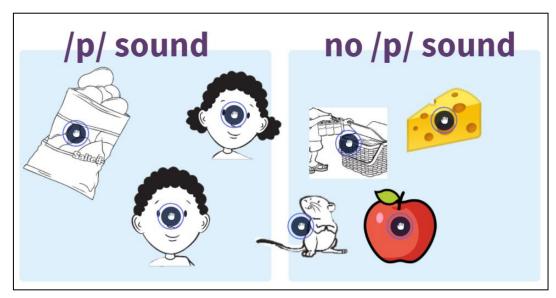
ANNEX 10: BUILD THE WORDS WITH PEGS

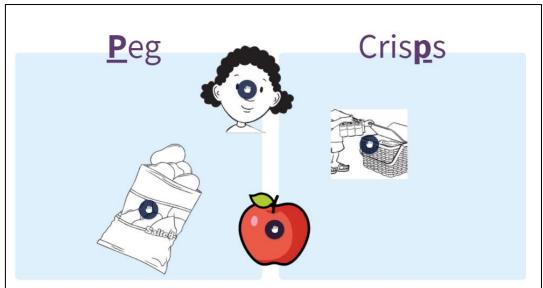


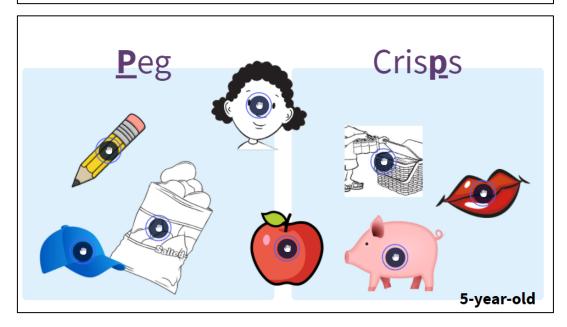
ANNEX 11: MATCH ACTIVITY

Name:	
	• Peg
	• get
	• mouse
	• put


ANNEX 12: /P/ SOUND







ANNEX 13: REPLACE JUNK FOOD FOR HEALTHY FOOD



ANNEX 14: ASSESSMENT

uick C	Theck		The Picn
lame	=	Date	
0	What is this story about?		
	People take mice on a picnic.		
	What is a likely place for Ted and Peg to have their picnic?		
	(A) inside a restaurant	® outside at a park	
0	Which food do Peg and Ted pack for their picnic?		
	(A) cake	® cheese	
4	Which food do Peg and Ted not pack for their picnic?		
	(A) oranges	® sandwiches	
	Ted and Peg put a lot of foo The word put means		
	(A) to take something out	® to place or set something in	

Instructions: Sit next to the child and read the first question as you run your finger under the words. Ask the child to wait to answer until you have read all the choices. Repeat them if necessary. Have the child choose the best answer. Repeat with the remaining questions.


© Learning A-2 All rights reserved.

www.readinga-e.com

ANNEX 15: FAMILY COOKIE GLOVE



ANNEX 16: SEQUENCE ACTIVITY CARDS (3-YEAR-OLDS)












ANNEX 17: SEQUENCE ACTIVITY CARDS (5-YEAR-OLDS)





Peg gets a picnic basket.





Peg puts in sandwiches.

The Picnic • Level B

5



Ted puts in crisps.

6



Peg puts in lemonade.

The Picnic • Level B



Ted puts in apples.

8



Peg puts in cookies.

The Picnic • Level B

9



Who put the mouse in the basket?

ANNEX 18: IDENTIFY CAPITAL LETTERS AND FULL STOP. (5-YEAR-OLDS)

Name	Date	Redding A-Z
We eat sandwiches		
		he Picni c+ Level B+3
We drink lemonade		The Plot
Picnics are fun		
Instructions: Read the sentences with the children. Have the c	hildren rewrite each sentence addit	ng a full stop
at the end. Oteomrg A-2 Alinghs reserved.	amarchi rewine each sentence acci	www.wadingo-z.com

ANNEX 19: ASSESSMENT RUBRIC

	1	2	3
	The student barely participates in	The student participates in most of	The student participates actively in
Participation and enjoyment	the activities and does not show to	the activities and enjoy most of	all the activities and show
	enjoy	them	enthusiasm while enjoying
Listonino	The student barely understands	The student understands most of	The student understands all the
Listening	instructions or oral texts	the instructions or oral texts	instructions or oral texts
Speaking	The student barely reproduces	The student reproduces most of the	The student reproduces all the
	sounds, rhythm of L2	sounds, rhythm of L2	sounds, rhythm of L2
Pre-reading	The student understands very little	The student understands most of	The student understands the whole
11e-reading	of the story	the story	the story
Writing	The student doesn't punctuate	The student sometimes punctuates	The student always punctuates
wiiting	correctly	correctly	correctly
Dramatization	The student barely performs the	The student performs most of the	The student performs the complete
Di amatization	role play	role play	role play

ANNEX 20: SELF-ASSESSMENT TEMPLATE

