Accepted Manuscript

Thermodynamics of amide+amine mixtures. 3. Relative permittivities of N,N-dimethylformamide+N-propylpropan-1-amine, +N-butylbutan-1-amine, +butan-1-amine, or +hexan-1-amine systems at several temperatures

journal of MOLECULAR LIQUIDS

Fernando Hevia, Juan Antonio González, Isaías García de la Fuente, Luis Felipe Sanz, José Carlos Cobos

PII: S0167-7322(16)33844-2

DOI: doi: 10.1016/j.molliq.2017.05.025

Reference: MOLLIQ 7317

To appear in: Journal of Molecular Liquids

Received date: 1 December 2016 Revised date: 13 April 2017 Accepted date: 6 May 2017

Please cite this article as: Fernando Hevia, Juan Antonio González, Isaías García de la Fuente, Luis Felipe Sanz, José Carlos Cobos , Thermodynamics of amide+amine mixtures. 3. Relative permittivities of N,N-dimethylformamide+N-propylpropan-1-amine, +N-butylbutan-1-amine, +butan-1-amine, or +hexan-1-amine systems at several temperatures, *Journal of Molecular Liquids* (2017), doi: 10.1016/j.molliq.2017.05.025

This is a PDF file of an unedited manuscript that has been accepted for publication. As a service to our customers we are providing this early version of the manuscript. The manuscript will undergo copyediting, typesetting, and review of the resulting proof before it is published in its final form. Please note that during the production process errors may be discovered which could affect the content, and all legal disclaimers that apply to the journal pertain.

Thermodynamics of amide + amine mixtures. 3. Relative permittivities of N,N-dimethylformamide + N-propylpropan-1-amine, + N-butylbutan-1-amine, + butan-1-amine, or + hexan-1-amine systems at several temperatures

Fernando Hevia, Juan Antonio González*, Isaías García de la Fuente, Luis Felipe Sanz, José Carlos Cobos

G.E.T.E.F., Departamento de Física Aplicada, Facultad de Ciencias, Universidad de Valladolid, Paseo de Belén, 7, 47011 Valladolid, Spain.

*e-mail: jagl@termo.uva.es; Fax: +34-983-423136; Tel: +34-983-423757

Abstract

Relative permittivities at 1 MHz, ε_r , and at (293.15-303.15) K, are reported for the binary systems N,N-dimethylformamide (DMF) + N-propylpropan-1-amine (DPA), + N-butylbutan-1-amine (DBA), + butan-1-amine (BA) or + hexan-1-amine (HxA). The values of the excess relative permittivities, ε_r^E , have also been determined for these solutions. The measurements were realized by means of a precision impedance analyser 4294A, to which a 16452A cell connected using a 16048G test lead, all of them from Agilent. The ε_r^E values are large and negative, and diminish when the size of the amine increases along a homologous series, which has been ascribed mainly to the rupture of interactions between like molecules along mixing. Calculations on excess molar orientational polarizabilities support this conclusion, indicating a dominant contribution to ε_r^E from the orientational polarizability of the molecules in the mixture. The analysis of excess relative Kirkwood correlation factors shows that the correlation between dipoles is effectively decreased along the mixing process.

Keywords: DMF; amine; permittivity, orientational polarizability, Kirkwood correlation factor.

1. Introduction

N,N-dimethylformamide (DMF) is a very polar compound (3.7 D [1]) able to dissolve many organic substances, as it is an aprotic protophilic substance with excellent donor-acceptor properties. Consequently, DMF has many applications: in the industry [2-4], Nanotechnology [5, 6], or in electrochemical investigation [7, 8], where it is a valuable solvent due to its nonionic character and high dielectric constant (37.398 at 298.15 K, this work). The knowledge of liquid mixtures containing the amide functional group is also necessary for a deeper understanding of more complex molecules, as those of biological interest [9]. For example, as the chemical environment of proteins is very complex, it is reasonable to pay attention to small molecules similar to the functional groups that constitute the biomolecule. This approach is useful to evaluate interactions in condensed phase environments from thermodynamic, transport, or dielectric properties that are readily available for many organic compounds. On the other hand, it is well known that peptide bond plays a crucial role in the stabilization of secondary structural elements of proteins. The study of the peptide bond is linked to that on the ability of amides to form hydrogen bonds. In fact, amides, in pure state, show a significant local order [10], which, in the case of N,N-dialkylamides, has been attributed to the existence of strong dipolar interactions [11], as such compounds are not self-associated.

In contrast, linear primary and secondary amines can form hydrogen bonds, appearing self-associated complexes and even heterocomplexes in mixtures with other associated compounds [12-14]. The amine group is also present in substances of great biological significance. The proteins usually bound to DNA polymers contain various amine groups [15]. Histamine and dopamine are amines with the role of neurotransmitters [14, 16], and the breaking of amino acids releases amines. In addition, the ions of many ionic liquids used in technical applications are related to amines [17].

In a previous study [18], we have reported data of density, ρ , speed of sound, c, and refractive index, $n_{\rm D}$, for the binary systems DMF + N-propylpropan-1-amine (DPA) or + butan-1-amine (BA) at (293.15-303.15) K, and + N-butylbutan-1-amine (DBA) or + hexan-1-amine at 298.15 K. Now, we continue the characterization of these systems providing low-frequency relative permittivities at (293.15-303.15) K. A literature survey shows that ε_r measurements for DMF + linear primary or secondary amine mixtures are not available. In fact, the ε_r database for DMF solutions is rather limited. Nevertheless, experimental ε_r values have been reported for this type of systems including solvents such as: alkanols [19-22], dimethylsulfoxide [23, 24] 1,4-dioxane [23] or propylene glycol [25]. The present ε_r data, together with our previous ρ and $n_{\rm D}$ measurements [18] for DMF + amine solutions are used here to determine the

corresponding orientational and induced polarizabilities according to the Kirkwood-Fröhlich model [26-28] and the Balankina relative excess Kirkwood correlation factors [29], quantities which are useful to gain insight into the dipole correlations present in the mixtures under consideration.

2. Experimental

Materials

All the compounds were used without further purification. Information regarding their source and purity is collected in Table 1. Their ε_r values at 1 MHz and 0.1 MPa are listed in Table 2; they are in good agreement with the literature data.

Apparatus and procedure

Binary mixtures have been prepared by mass in small vessels of about 10 cm³, using an analytical balance HR-202 (weighing accuracy 0.01 mg), with all weighings corrected for buoyancy effects. The standard uncertainty in the final mole fraction is estimated to be 0.0001. For the calculation of molar quantities, the relative atomic mass table of 2015 issued by the Commission on Isotopic Abundances and Atomic Weights (IUPAC) [30] was used.

Temperatures were measured using Pt-100 resistances, calibrated according to the ITS-90 scale of temperature, against the triple point of the water and the fusion point of Ga. The repeatability of the equilibrium temperature measurements is 0.01 K, and the corresponding standard uncertainty is 0.02 K.

The ε_r measurements were realised using a 16452A cell (parallel-plate capacitor) connected, by means of a 16048G test lead, to a precision impedance analyser 4294A; the three of them are from Agilent. The 16452A cell is made of Nickel-plated cobalt (54% Fe, 17% Co, 29% Ni) with a ceramic insulator (alumina, Al₂O₃). The volume of the sample filling the cell is $\approx 4.8 \text{ cm}^3$. The temperature was controlled by a thermostatic bath LAUDA RE304, with a temperature stability of 0.02 K. Details about the device configuration and calibration are given elsewhere [31]. The relative standard uncertainty of the ε_r measurements is 0.0001. The relative total uncertainty was estimated to be 0.003 from the differences between our data and values available in the literature for the following pure liquids in the temperature range (288.15–333.15) K: water, benzene, cyclohexane, hexane, nonane, decane, dimethyl carbonate, diethyl carbonate, methanol, 1-propanol, 1-pentanol, 1-hexanol, 1-heptanol, 1-octanol, 1-nonanol and 1-decanol.

3. Results

The relative permittivity of an ideal mixture at the same temperature and pressure as the solution under study, ε_r^{id} , is calculated from the expression [32]:

$$\varepsilon_{\rm r}^{\rm id} = \phi_{\rm l} \varepsilon_{\rm rl}^* + \phi_{\rm 2} \varepsilon_{\rm r2}^* \tag{1}$$

where the volume fraction of component i is defined as $\phi_i = x_i V_{\text{mi}}^* / V_{\text{m}}^{\text{id}}$. Here, x_i represents the mole fraction of component i, $V_{\text{m}i}^*$ and $\varepsilon_{\text{r}i}^*$ stand for the molar volume and relative permittivity of pure component i respectively, and $V_{\text{m}}^{\text{id}} = x_1 V_{\text{m},1}^* + x_2 V_{\text{m},2}^*$ is the ideal molar volume of the mixture at the same temperature and pressure. The excess relative permittivity, $\varepsilon_{\text{r}}^{\text{E}}$, is obtained as

$$\varepsilon_{\rm r}^{\rm E} = \varepsilon_{\rm r} - \varepsilon_{\rm r}^{\rm id} \tag{2}$$

where ε_r is the permittivity of the mixture. The necessary volumetric properties were obtained in an earlier work [18].

Volume fractions of DMF, ϕ_1 , ε_r , and ε_r^E values are listed in Table 3 for DMF (1) + amine (2) systems as functions of the mole fraction of DMF, x_1 , in the temperature range (293.15 – 303.15) K.

The $\varepsilon_{\rm r}^{\rm E}$ data have been fitted by an unweighted linear least-squares regression to a Redlich-Kister equation [33]:

$$\varepsilon_{\rm r}^{\rm E} = x_1 (1 - x_1) \sum_{i=0}^{k-1} A_i (2x_1 - 1)^i$$
(3)

For each system and temperature, the number, k, of necessary coefficients for this regression has been determined by applying an F-test of additional term [34] at 99.5% confidence level. Table 4 includes the parameters A_i obtained, and the standard deviations $\sigma(\varepsilon_r^E)$, defined by:

$$\sigma\left(\varepsilon_{\rm r}^{\rm E}\right) = \left[\frac{1}{N-k} \sum_{j=1}^{N} \left(\varepsilon_{\rm r,cal,j}^{\rm E} - \varepsilon_{\rm r,exp,j}^{\rm E}\right)^{2}\right]^{1/2}$$
(4)

where the index j takes one value for each of the N experimental data $\varepsilon_{r,\exp,j}^{E}$, and $\varepsilon_{r,\operatorname{cal},j}^{E}$ is the corresponding value of the excess property ε_{r}^{E} calculated from eq 3.

4. Discussion

Along the present section, the values of the thermophysical properties and the excess functions are referred to T = 298.15 K and $\phi_1 = 0.5$.

The value of ε_r is determined by a number of factors, such as the permanent dipole moment of the molecules, their polarizability or the nature of the liquid structure and collective dynamics. In addition to the fact that DMF has a high molecular dipole moment (3.7 D [1]), its marked polar character is well demonstrated by the relatively high upper critical solution temperatures of DMF + heptane (342.55 K) [35] and DMF + hexadecane (385.15 K) [36] systems. The orientational contribution to ε_r of strongly polar substances tends to be high and predominant; accordingly, the ε_r value encountered for DMF is rather large (37.398).

Linear primary and secondary amines are weakly self-associated, which is reflected in the positive $H_{\rm m}^{\rm E}(x_{\rm l}=0.5)/{\rm J\cdot mol^{-1}}$ values of heptane mixtures: 424 (DPA) [37], 317 (DBA) [37], 1192 (BA) [38], and 962 (HxA) [38]. These values can be ascribed to the disruption of amine-amine interactions along mixing. However, their polarity is rather weak, as shown by their relative permittivities: 3.106 (DPA), 2.903 (DBA), 4.639 (BA), and 3.904 (HxA). It is seen that ε_r is lower when the amine group is more sterically hindered, i.e., when dipolar interactions are weaker, which suggests that the differences between the permittivity of these amines are mainly of the orientational type (see also the discussion below about molar polarizability).

It is known that the disruption of interactions between like molecules, here the breaking of DMF-DMF and amine-amine interactions, contributes negatively to ε_r^E . The relative ε_r values of amines show that such contribution decreases when replacing BA by HxA, DPA by DBA, or HxA by DPA. In addition, it is expected that interactions between DMF molecules be more easily broken by those amines with larger aliphatic surfaces. In contrast, the creation of interactions between unlike molecules might have either a positive or a negative contribution to ε_r^E . A positive contribution is encountered when interactions between unlike molecules lead to an increased number of effective dipole moments in the system. Negative contributions arise when interactions between unlike molecules lead to a loss of structure of the liquid with a decrease of the number of effective dipole moments. The mixtures under study are characterized by negative ε_r^E values (Figures 1 and 2): – 1.372 (DPA), – 1.733 (DBA), – 0.864 (BA), and – 1.262 (HxA). Therefore, the dominant contributions arise from the breaking of interactions between like molecules: Interestingly, the ε_r^E value of the DMF + heptane mixture at $\phi_l = 0.0171$ and 293.15 K is slightly lower (– 0.24, calculated from data of the literature [39]) than the values of the corresponding systems with amines at the same conditions: – 0.129

(DPA), -0.146 (DBA), -0.104 (BA), and -0.137 (HxA). This reveals that the formation of DMF-amine interactions contributes positively to ε_r^E . On the basis of these considerations, the fact that ε_r^E (DPA) $< \varepsilon_r^E$ (HxA) can be explained as follows. Firstly, it is possible to assume that the negative contribution to ε_r^E from the disruption of DMF-DMF interactions is similar in both systems as HxA and DPA have similar aliphatic surfaces. If one takes into account that the negative contribution to ε_r^E (in absolute value) is larger in the case of HxA, this means that the positive contribution to ε_r^E due to the creation of interactions between unlike molecules is higher in the case of the HxA mixture. The observed ε_r^E decrease when replacing BA by HxA, or DPA by DBA, can be explained in similar terms.

In a previous article [18], we reported ultrasonic, volumetric and refractive index (at the wavelength of the sodium D line), $n_{\rm D}$, data for the mixtures under study. We also evaluated the molar refractivities, which are related to the mean electronic polarizability and dispersive interactions [28, 40]. Using values reported there and ε_r data determined in this work, the molar orientational polarizabilities (also termed molar orientational polarizations or molar polarizability volumes), $\Pi_{\rm m}^{\rm or}$, can be calculated. According to the Kirkwood-Fröhlich equation, this quantity can be written as [26-28]

$$\Pi_{\rm m}^{\rm or} = \frac{N_A \alpha_{\rm or}}{3\varepsilon_0} = \frac{(\varepsilon_r - \varepsilon_{r\infty})(2\varepsilon_r + \varepsilon_{r\infty})}{9\varepsilon_r} V_{\rm m}$$
 (5)

where $\alpha_{\rm or}$ stands for the orientational polarizability (in the case of mixtures, a one-fluid approach is implicit [29]), ε_0 represents the vacuum permittivity, N_A is Avogadro's constant, and $\varepsilon_{r\infty}$ symbolizes the relative permittivity at a frequency at which only the induced (atomic and electronic) polarizability contributes. It has been estimated from the relation [41] $\varepsilon_{r\infty} = 1.1 n_{\rm D}^2$. Also, the Kirkwood-Fröhlich model provides for the molar induced polarizabilities, $\Pi_{\rm m}^{\rm ind}$, the following expression:

$$\Pi_{\rm m}^{\rm ind} = \frac{N_A \alpha_{\rm ind}}{3\varepsilon_0} = \frac{(\varepsilon_{r\infty} - 1)(2\varepsilon_r + \varepsilon_{r\infty})}{9\varepsilon_r} V_{\rm m}$$
 (6)

with $\alpha_{\rm ind}$ meaning the induced polarizability. For the pure compounds, $(\Pi_{\rm m}^{\rm or})^*/{\rm cm}^3 \cdot {\rm mol}^{-1} = 623.0$ (DMF), 39.1 (DPA), 36.8 (DBA), 68.1 (BA), and 64.5 (HxA). On the other hand, $(\Pi_{\rm m}^{\rm ind})^*/{\rm cm}^3 \cdot {\rm mol}^{-1} = 22.0$ (DMF), 47.9 (DPA), 63.0 (DBA), 31.4 (BA), and 45.7 (HxA). The Kirkwood-Fröhlich model then supports our previous statements about the permittivity of the pure compounds, namely: i) ε_r of DMF arises predominantly from the orientational contribution;

and ii) the differences between ε_r of the pure amines are primarily due to orientational effects, as $(\Pi_m^{\text{or}})^*$ and ε_r vary in the same sense and $(\Pi_m^{\text{ind}})^*$ in the opposite.

Using smoothed values for V_m^E , n_D^E and ε_r^E at $\Delta x_1 = 0.01$, we have also determined the excess molar orientational polarizabilities of the mixtures, $(\Pi_m^{or})^E = \Pi_m^{or} - (\Pi_m^{or})^{id}$, as functions of composition, where $(\Pi_m^{or})^{id}$ is calculated substituting the ideal values in eq 5. The results are shown graphically in Figure 3. The values of $(\Pi_m^{or})^E/\text{cm}^3 \cdot \text{mol}^{-1}$ are: -31.6 (DPA), -41.4 (DBA), -18.0 (BA) and -27.8 (HxA). These values change in line with those of ε_r^E , pointing out that the main contribution to ε_r^E arises from effects on the orientational polarizability of the molecules. Note the similar shape of the ε_r^E and $(\Pi_m^{or})^E$ curves (Figures 1-3). The variation of Π_m^{or} contrasts with that of the corresponding molar refractivities, whose values increase with the size of the amine [18], indicating that dispersive interactions become more relevant in the same order.

The Balankina relative excess Kirkwood correlation factors [29], $g_{k,\text{rel}}^{E} = (g_k - g_k^{\text{id}})/g_k^{\text{id}}$, where g_k and g_k^{id} account respectively for the real and ideal Kirkwood correlation factors, are a useful tool to probe into the structure of the mixtures:

$$g_{k,\text{rel}}^{E} = \frac{V_{m}(\varepsilon_{r} - \varepsilon_{r\infty})(2\varepsilon_{r} + \varepsilon_{r\infty})\varepsilon_{r}^{\text{id}}(\varepsilon_{r\infty}^{\text{id}} + 2)^{2}}{V_{m}^{\text{id}}(\varepsilon_{r}^{\text{id}} - \varepsilon_{r\infty}^{\text{id}})(2\varepsilon_{r}^{\text{id}} + \varepsilon_{r\infty}^{\text{id}})\varepsilon_{r}(\varepsilon_{r\infty} + 2)^{2}} - 1$$
(7)

In the ideal mixture, neither correlations between like dipoles are destroyed nor are new correlations between unlike dipoles created. Therefore, the negative $g_{k,\text{rel}}^E$ curves (Figure 4) for DMF + amine systems indicate that the mean correlation between dipoles is destroyed upon mixing. The $g_{k,\text{rel}}^E$ values vary in the same order as the ε_r^E and $(\Pi_m^{\text{or}})^E$ magnitudes: -0.08 (DPA), -0.09 (DBA), -0.05 (BA), and -0.07 (HxA), which can be interpreted in similar terms. The minima of the $g_{k,\text{rel}}^E$ curves is reached at lower volume fractions of DMF than in the ε_r^E and $(\Pi_m^{\text{or}})^E$ curves (Table 5). Thus, according to the Kirkwood-Fröhlich model, the destruction of dipole correlations is not the only responsible for the ε_r^E minima, suggesting the importance of other related effects, such as the number and intensity of interactions created and disrupted upon mixing.

The structure induced in the liquid by the electric field is gradually destroyed as thermal agitation increases. Accordingly, the polarization diminishes with increasing T and the observed values of $(\partial \varepsilon_r^* / \partial T)_p$ are negative. For the pure compounds, $(\partial \varepsilon_r^* / \partial T)_p / K^{-1} = -0.175$ (DMF), -0.011 (DPA), -0.008 (DBA), -0.019 (BA) and -0.013 (HxA). These results point

out that the loss of structure is higher when the polar character of the liquid becomes stronger. Similarly, for the DMF mixtures, $(\partial \varepsilon_r / \partial T)_p / K^{-1} = -0.090$ (DPA), -0.085 (DBA), -0.097 (BA) and -0.091 (HxA). The values of $(\partial \varepsilon_r^E / \partial T)_p$ are slightly positive. The largest value is encountered for the DBA system ($\approx 0.01 \ K^{-1}$). As the DBA is the pure compound which shows the weakest temperature dependence of ε_r , this result suggests that, in the DMF + DBA system, the contribution to ε_r from the amide-amine interactions with respect to those from the breaking of interactions between like molecules has a more relevant weight when T increases.

5. Conclusions

Values of ε_r and ε_r^E over the temperature range (293.15-303.15) K have been reported for the systems DMF + DPA, + DBA, + BA or +HxA. The ε_r^E values are rather large and negative, and decrease when the size of the amine increases along a homologous series. This behaviour has been attributed to a dominant contribution related to the rupture of interactions between like molecules. The mixtures have also been investigated in terms of the excess molar orientational polarizabilities and excess relative Kirkwood correlation factors. This study supports the previous conclusion, pointing out to a dominant contribution to ε_r^E from the effects on the orientational polarizability of the molecules and an effective loss of correlation between dipoles along mixing.

Funding

F. Hevia gratefully acknowledges the grant received from the program 'Ayudas para la Formación de Profesorado Universitario (convocatoria 2014), Ministerio de Educación, Cultura y Deporte, Gobierno de España'.

Literature cited

- [1] A.L. McClellan, Tables of Experimental Dipole Moments, Vols. 1,2,3, Rahara Enterprises, El Cerrito, US, 1974.
- [2] P. Venkatesu, Thermophysical contribution of *N*,*N*-dimethylformamide in the molecular interactions with other solvents, Fluid Phase Equilib., 298 (2010) 173-191.
- [3] B. Blanco, M.T. Sanz, S. Beltrán, J.L. Cabezas, J. Coca, Vapor–liquid equilibria for the ternary system benzene + *n*-heptane + *N*,*N*-dimethylformamide at 101.33 kPa, Fluid Phase Equilib., 175 (2000) 117-124.

- [4] H.J. Noh, S.J. Park, S.J. In, Excess molar volumes and deviations of refractive indices at 298.15 K for binary and ternary mixtures with pyridine or aniline or quinoline, J. Ind. Eng. Chem., 16 (2010) 200-206.
- [5] F. Inam, H. Yan, M.J. Reece, T. Peijs, Dimethylformamide: an effective dispersant for making ceramic–carbon nanotube composites, Nanotech., 19 (2008) 195710.
- [6] T.T. Nguyen, S.U. Nguyen, D.T. Phuong, D.C. Nguyen, A.T. Mai, Dispersion of denatured carbon nanotubes by using a dimethylformamide solution, Adv. Nat. Sci.: Nanosci. Nanotech., 2 (2011) 035015.
- [7] K. Fujii, H. Wakamatsu, Y. Todorov, N. Yoshimoto, M. Morita, Structural and electrochemical properties of Li ion solvation complexes in the salt-concentrated electrolytes using an aprotic donor solvent, *N*,*N*-Dimethylformamide, J. Phys. Chem. C, 120 (2016) 17196-17204.
- [8] S. Mu, The electrochemical synthesis and properties of poly(aniline-co-diphenylamine and 5-aminosalicylic acid) with p-type doping and n-type doping, Electrochim. Acta, 144 (2014) 243-253.
- [9] E.S. Eberhardt, R.T. Raines, Amide-amide and amide-water hydrogen bonds: implications for protein folding and stability, J. Am. Chem. Soc., 116 (1994) 2149-2150.
- [10] W.L. Jorgensen, C.J. Swenson, Optimized intermolecular potential functions for amides and peptides. Structure and properties of liquid amides, J. Am. Chem. Soc., 107 (1985) 569-578.
- [11] J.A. Gonzalez, J.C. Cobos, I. García de la Fuente, Thermodynamics of liquid mixtures containing a very strongly polar compound: Part 6. DISQUAC characterization of *N*,*N*-dialkylamides, Fluid Phase Equilib., 224 (2004) 169-183.
- [12] J.A. González, I. García de la Fuente, J.C. Cobos, Thermodynamics of mixtures with strongly negative deviations from Raoult's Law: Part 4. Application of the DISQUAC model to mixtures of 1-alkanols with primary or secondary linear amines. Comparison with Dortmund UNIFAC and ERAS results, Fluid Phase Equilib., 168 (2000) 31-58.
- [13] U. Domańska, M. Marciniak, Volumetric and solid + liquid equilibrium data for linear 1-alkanol + decylamine mixtures. Analysis in terms of ERAS, DISQUAC, and modified UNIFAC, Ind. Eng. Chem. Res., 43 (2004) 7647-7656.
- [14] F.F. Liew, T. Hasegawa, M. Fukuda, E. Nakata, T. Morii, Construction of dopamine sensors by using fluorescent ribonucleopeptide complexes, Bioorg. Med. Chem., 19 (2011) 4473-4481.

- [15] D.L. Nelson, M.M. Cox, Lehninger Principles of Biochemistry, 3rd ed., Worth Publishing, New York, 2000.
- [16] J.M. Sonner, R.S. Cantor, Molecular mechanisms of drug action: an emerging view, Annu. Rev. Biophys., 42 (2013) 143-167.
- [17] M. Götz, R. Reimert, S. Bajohr, H. Schnetzer, J. Wimberg, T.J.S. Schubert, Long-term thermal stability of selected ionic liquids in nitrogen and hydrogen atmosphere, Thermochim. Acta, 600 (2015) 82-88.
- [18] F. Hevia, A. Cobos, J.A. González, I. García de la Fuente, L.F. Sanz, Thermodynamics of amide + amine mixtures. 1. Volumetric, speed of sound, and refractive index data for *N*,*N*-dimethylformamide + *N*-propylpropan-1-amine, + *N*-butylbutan-1-amine, + butan-1-amine, or + hexan-1-amine systems at several temperatures, J. Chem. Eng. Data, 61 (2016) 1468-1478.
- [19] R.J. Sengwa, V. Khatri, Study of static permittivity and hydrogen bonded structures in amide–alcohol mixed solvents, Thermochim. Acta, 506 (2010) 47-51.
- [20] M.S. Bakshi, G. Kaur, Thermodynamic behavior of mixtures. 4. Mixtures of methanol with pyridine and *N*,*N*-dimethylformamide at 25 °C, J. Chem. Eng. Data, 42 (1997) 298-300.
- [21] C.M. Kinart, *N,N*-dimethylformamide-methanol binary mixtures and their assumed internal structures, Phys. Chem. Liq., 27 (1994) 115-121.
- [22] C.M. Kinart, W.J. Kinart, Study on the internal structures of liquid *N,N*-dimethylformamide-benzyl alcohol mixtures, Phys. Chem. Liq., 31 (1996) 1-8.
- [23] R.J. Sengwa, S. Sankhla, V. Khatri, Dielectric characterization and molecular interaction behaviour in binary mixtures of amides with dimethylsulphoxide and 1,4-dioxane, J. Mol. Liq., 151 (2010) 17-22.
- [24] C.M. Kinart, A. Bald, W.J. Kinart, A. Kolasinski, Dimethylsulfoxide *N,N*-dimethylformamide binary mixtures and their physicochemical properties, Phys. Chem. Liq., 36 (1998) 245-256.
- [25] V.V. Navarkhele, M.K. Bhanarkar, Microwave dielectric response of binary mixture of *N*,*N*-dimethylformamide with propylene glycol using TDR method, Mol. Phys., 107 (2009) 1823-1830.
- [26] C. Moreau, G. Douhéret, Thermodynamic and physical behaviour of water + acetonitrile mixtures. Dielectric properties, J. Chem. Thermodyn., 8 (1976) 403-410.

- [27] P. Bordewijk, On the derivation of the Kirkwood-Fröhlich equation, Physica, 69 (1973) 422-432.
- [28] A. Chelkowski, Dielectric Physics, Elsevier, Amsterdam, 1980.
- [29] J.C.R. Reis, T.P. Iglesias, Kirkwood correlation factors in liquid mixtures from an extended Onsager-Kirkwood-Fröhlich equation, Phys. Chem. Chem. Phys., 13 (2011) 10670-10680.
- [30] CIAAW, Atomic weights of the elements 2015, ciaaw.org/atomic-weights.htm (accessed 2015).
- [31] V. Alonso, J.A. González, I. García de la Fuente, J.C. Cobos, Dielectric and refractive index measurements for the systems 1-pentanol + octane, or + dibutyl ether or for dibutyl ether + octane at different temperatures, Thermochim. Acta, 543 (2012) 246-253.
- [32] J.C.R. Reis, T.P. Iglesias, G. Douhéret, M.I. Davis, The permittivity of thermodynamically ideal liquid mixtures and the excess relative permittivity of binary dielectrics, Phys. Chem. Chem. Phys., 11 (2009) 3977-3986.
- [33] O. Redlich, A.T. Kister, Algebraic representation of thermodynamic properties and the classification of solutions, Ind. & Eng. Chem., 40 (1948) 345-348.
- [34] P.R. Bevington, D.K. Robinson, Data reduction and error analysis for the physical sciences, McGraw-Hill, New York, 2000.
- [35] J. Lobos, I. Mozo, M. Fernández Regúlez, J.A. González, I. García de la Fuente, J.C. Cobos, Thermodynamics of mixtures containing a strongly polar compound. 8. Liquid–liquid equilibria for *N*,*N*-dialkylamide + selected *n*-alkanes, J. Chem. Eng. Data, 51 (2006) 623-627.
- [36] M. Rogalski, R. Stryjek, Mutual solubility of binary *n*-hexadecane and polar compound systems, Bull. Acad. Pol. Sci., Ser. Sci. Chim., 28 (1980) 139-147.
- [37] E. Matteoli, P. Gianni, L. Lepori, Thermodynamic study of heptane + secondary, tertiary and cyclic amines mixtures. Part IV. Excess and solvation enthalpies at 298.15 K, Fluid Phase Equilib., 306 (2011) 234-241.
- [38] E. Matteoli, L. Lepori, A. Spanedda, Thermodynamic study of heptane + amine mixtures: I. Excess and solvation enthalpies at 298.15 K, Fluid Phase Equilib., 212 (2003) 41-52.

- [39] C. Wohlfahrt, Static Dielectric constants of pure liquids and binary liquid mixtures. Landolt-Börnstein - Group IV Physical Chemistry Vol. 6, Springer Berlin Heidelberg, Berlin, 1991.
- [40] P. Brocos, A. Piñeiro, R. Bravo, A. Amigo, Refractive indices, molar volumes and molar refractions of binary liquid mixtures: concepts and correlations, Phys. Chem. Chem. Phys., 5 (2003) 550-557.
- [41] Y. Marcus, The structuredness of solvents, J. Solution Chem., 21 (1992) 1217-1230.
- [42] R.J. Sengwa, Madhvi, S. Sankhla, H-bonded molecular interaction study on binary mixtures of mono alkyl ethers of ethylene glycol with different polar solvents by concentration dependent dielectric analysis, Phys. Chem. Liq., 44 (2006) 637-653.
- [43] R.J. Sengwa, S. Sankhla, V. Khatri, Dielectric constant and molecular association in binary mixtures of *N*,*N*-dimethylethanolamine with alcohols and amides, Fluid Phase Equilib., 285 (2009) 50-53.
- [44] C.M. Kinart, A. Ćwiklińska, W.J. Kinart, A. Bald, Density and relative permittivity of 2-methoxyethanol + dipropylamine mixtures at various temperatures, J. Chem. Eng. Data, 49 (2004) 1425-1428.
- [45] J.A. Riddick, W.B. Bunger, T.K. Sakano, Organic solvents: physical properties and methods of purification, Wiley, New York, 1986.
- [46] F. Ratkovics, L. Domonkos, Properties of alcohol-amine mixtures. 9, Acta Chim. Acad. Sci. Hung., 89 (1976) 325-330.
- [47] F.J. Arcega Solsona, J.M. Fornies-Marquina, Dielectric properties of ten primary amines at microwave frequencies as a function of temperature, J. Phys. D: Appl. Phys., 15 (1982) 1783-1793 (cf. [39])].
- [48] C.M. Kinart, W.J. Kinart, D. Chę cińska-Majak, Relative permittivity, viscosity, and speed of sound for 2-methoxyethanol + butylamine mixtures, J. Chem. Eng. Data, 48 (2003) 1037-1039.
- [49] S. Otín, J. Fernández, J.M. Embid, I. Velasco, C.G. Losa, Thermodynamic and dielectric properties of binary polar + non-polar mixtures I. Static dielectric constants and excess molar enthalpies of *n*-alkylamine + *n*-dodecane systems, Ber. Bunsenges. Phys. Chem., 90 (1986) 1179-1183.

Table 1
Sample description.

| Chemical name | CAS Number | Source | Purification method | Purity ^a | Analysis Method |
|--------------------------------------|---------------|-------------------|---------------------|---------------------|--------------------|
| N,N-dimethylformamide (DMF) | 68-12-2 | Sigma- Aldrich | none | ≥0.999 | GC^b |
| <i>N</i> -propylpropan-1-amine (DPA) | 142-84-7 | Fluka | none | ≥0.99 | GC^b |
| N-butylbutan-1-amine (DBA) | 111-92-2 | Aldrich | none | ≥ 0.995 | GC^b |
| butan-1-amine (BA) | 109-73-9 | Sigma- Aldrich | none | ≥0.995 | GC^b |
| hexan-1-amine (HxA) | 111-26-2 | Aldrich | none | ≥0.995 | GC^b |

^a In mole fraction. ^b Gas chromatography.

Table 2 Relative permittivity, $\varepsilon_{\rm r}^*$, of pure compounds at temperature T, pressure p=0.1 MPa and frequency $\nu=1$ MHz. ^a

| - I | TIV | ${\cal E}_{ m r}^*$ | | | |
|----------|--------|---------------------|---|--|--|
| Compound | T/K | Exp. | Lit. | | |
| DMF | 293.15 | 38.268 | 38.30 [22] | | |
| | 298.15 | 37.398 | 37.65 [42] | | |
| | 303.15 | 36.521 | 36.55 [43] | | |
| DPA | 293.15 | 3.160 | 3.31 ^[44] 3.068 ^[45] | | |
| | 298.15 | 3.106 | 3.24 [44] | | |
| | 303.15 | 3.053 | 3.18 [44] | | |
| DBA | 293.15 | 2.943 | $2.978^{[45]} 2.765^{[46]}$ | | |
| | 298.15 | 2.903 | | | |
| | 303.15 | 2.863 | $2.697^{[46]}$ | | |
| BA | 293.15 | 4.733 | $4.71^{[47]}$ $4.88^{[45]}$ $4.91^{[48]}$ | | |
| | 298.15 | 4.639 | $4.62^{[48]}$ | | |
| | 303.15 | 4.546 | 4.57 ^[47] 4.48 ^[48] | | |
| HxA | 293.15 | 3.966 | $3.94^{[49]}$ | | |
| | 298.15 | 3.904 | | | |
| _,Q | 303.15 | 3.841 | 3.83 [49] | | |

^aThe standard uncertainties are: $u(T) = 0.02 \,\mathrm{K}; \ u(p) = 1 \,\mathrm{kPa}; \ u(\nu) = 20 \,\mathrm{Hz}.$ The relative standard uncertainty is: $u_{\mathrm{r}}(\varepsilon_{\mathrm{r}}^*) = 0.0001$. The $\varepsilon_{\mathrm{r}}^*$ relative total uncertainty is 0.003.

Table 3 Volume fractions of DMF, ϕ_1 , relative permittivities, ε_r , and excess relative permittivities, $\varepsilon_r^{\rm E}$, of DMF (1) + amine (2) mixtures as functions of the mole fraction of DMF, x_1 , at temperature T, pressure p=0.1 MPa and frequency v=1 MHz. ^a

| x_1 | $\phi_{\rm l}$ | \mathcal{E}_r | $\mathcal{E}_{\mathrm{r}}^{\mathrm{E}}$ | x_1 | ϕ_1 | \mathcal{E}_r | $oldsymbol{arepsilon}_{ m r}^{ m E}$ |
|--------|----------------|-----------------|---|----------------------------|----------|-----------------|--------------------------------------|
| | | DMF | (1) + DPA (2) | $(2) \ \overline{T/K} = 2$ | 93.15 | | |
| 0.0000 | 0.0000 | 3.160 | | 0.5443 | 0.4016 | 15.752 | -1.507 |
| 0.0604 | 0.0349 | 4.144 | -0.241 | 0.6001 | 0.4575 | 17.766 | - 1.456 |
| 0.1068 | 0.0630 | 4.914 | -0.458 | 0.6582 | 0.5197 | 20.054 | - 1.352 |
| 0.1538 | 0.0927 | 5.754 | - 0.661 | 0.6963 | 0.5630 | 21.699 | - 1.227 |
| 0.1874 | 0.1147 | 6.390 | -0.797 | 0.7563 | 0.6356 | 24.447 | -1.028 |
| 0.2539 | 0.1605 | 7.773 | - 1.022 | 0.8105 | 0.7062 | 27.175 | -0.778 |
| 0.3117 | 0.2029 | 9.056 | - 1.227 | 0.8534 | 0.7659 | 29.466 | -0.583 |
| 0.3921 | 0.2660 | 11.092 | -1.407 | 0.8993 | 0.8338 | 32.048 | -0.385 |
| 0.4580 | 0.3220 | 12.962 | - 1.503 | 0.9520 | 0.9177 | 35.221 | -0.158 |
| 0.5045 | 0.3639 | 14.398 | - 1.538 | 1.0000 | 1.0000 | 38.268 | |
| | | DMF | (1) + DPA | 2); $T/K = 2$ | 98.15 | | |
| 0.0000 | 0.0000 | 3.106 | | 0.5443 | 0.4014 | 15.380 | - 1.491 |
| 0.0604 | 0.0348 | 4.061 | -0.238 | 0.6001 | 0.4572 | 17.344 | - 1.440 |
| 0.1068 | 0.0629 | 4.811 | - 0.452 | 0.6582 | 0.5194 | 19.579 | - 1.338 |
| 0.1538 | 0.0926 | 5.633 | - 0.648 | 0.6963 | 0.5627 | 21.181 | - 1.221 |
| 0.1874 | 0.1146 | 6.253 | -0.783 | 0.7563 | 0.6353 | 23.849 | -1.043 |
| 0.2539 | 0.1604 | 7.601 | -1.005 | 0.8105 | 0.7059 | 26.516 | -0.797 |
| 0.3117 | 0.2027 | 8.851 | - 1.206 | 0.8534 | 0.7657 | 28.762 | -0.601 |
| 0.3921 | 0.2658 | 10.836 | -1.385 | 0.8993 | 0.8337 | 31.286 | -0.409 |
| 0.4580 | 0.3217 | 12.651 | -1.487 | 0.9520 | 0.9176 | 34.389 | -0.183 |
| 0.5045 | 0.3637 | 14.069 | - 1.509 | 1.0000 | 1.0000 | 37.398 | |
| | | DMF | (1) + DPA | 2); $T/K = 3$ | 03.15 | | |
| 0.0000 | 0.0000 | 3.053 | | 0.5443 | 0.4011 | 15.004 | -1.473 |
| 0.0604 | 0.0348 | 3.974 | -0.244 | 0.6001 | 0.4569 | 16.914 | - 1.431 |
| 0.1068 | 0.0628 | 4.709 | -0.446 | 0.6582 | 0.5191 | 19.090 | - 1.336 |
| 0.1538 | 0.0925 | 5.510 | - 0.639 | 0.6963 | 0.5624 | 20.660 | - 1.215 |
| 0.1874 | 0.1145 | 6.112 | -0.773 | 0.7563 | 0.6350 | 23.252 | - 1.053 |
| 0.2539 | 0.1602 | 7.422 | - 0.993 | 0.8105 | 0.7057 | 25.872 | -0.799 |
| | | | | | | | |

| 0.3117 | 0.2025 | 8.650 | - 1.180 | 0.8534 | 0.7655 | 28.051 | -0.622 |
|--------|--------|--------|---------------|----------------|--------|--------|---------|
| 0.3921 | 0.2656 | 10.585 | - 1.357 | 0.8993 | 0.8335 | 30.513 | - 0.436 |
| 0.4580 | 0.3215 | 12.362 | - 1.451 | 0.9520 | 0.9175 | 33.552 | -0.208 |
| 0.5045 | 0.3634 | 13.730 | -1.485 | 1.0000 | 1.0000 | 36.521 | |
| | | DMF | (1) + DBA (2) | 2); $T/K = 2$ | 93.15 | | |
| 0.0000 | 0.0000 | 2.943 | | 0.5495 | 0.3558 | 13.618 | - 1.909 |
| 0.0622 | 0.0292 | 3.733 | - 0.243 | 0.5944 | 0.3989 | 15.155 | - 1.896 |
| 0.1117 | 0.0539 | 4.394 | -0.455 | 0.6458 | 0.4522 | 17.062 | -1.874 |
| 0.1954 | 0.0991 | 5.628 | -0.820 | 0.7069 | 0.5220 | 19.694 | - 1.711 |
| 0.2481 | 0.1300 | 6.494 | -1.047 | 0.7550 | 0.5825 | 21.998 | - 1.547 |
| 0.3044 | 0.1654 | 7.531 | - 1.262 | 0.8058 | 0.6526 | 24.672 | - 1.352 |
| 0.3621 | 0.2045 | 8.691 | -1.485 | 0.8446 | 0.7111 | 26.989 | -1.104 |
| 0.3984 | 0.2307 | 9.507 | - 1.595 | 0.8946 | 0.7935 | 30.244 | -0.764 |
| 0.4462 | 0.2673 | 10.675 | -1.722 | 0.9517 | 0.8992 | 34.374 | -0.372 |
| 0.5136 | 0.3235 | 12.533 | -1.852 | 1.0000 | 1.0000 | 38.311 | |
| | | DMF | (1) + DBA | 2); $T/K = 2$ | 98.15 | | |
| 0.0000 | 0.0000 | 2.903 | | 0.5495 | 0.3557 | 13.331 | -1.850 |
| 0.0622 | 0.0291 | 3.672 | - 0.236 | 0.5944 | 0.3988 | 14.817 | -1.852 |
| 0.1117 | 0.0538 | 4.314 | - 0.446 | 0.6458 | 0.4521 | 16.687 | -1.822 |
| 0.1954 | 0.0990 | 5.521 | -0.799 | 0.7069 | 0.5219 | 19.252 | - 1.666 |
| 0.2481 | 0.1299 | 6.366 | - 1.021 | 0.7550 | 0.5824 | 21.481 | - 1.526 |
| 0.3044 | 0.1653 | 7.378 | - 1.231 | 0.8058 | 0.6525 | 24.118 | - 1.309 |
| 0.3621 | 0.2044 | 8.521 | - 1.438 | 0.8446 | 0.7110 | 26.355 | - 1.091 |
| 0.3984 | 0.2306 | 9.310 | - 1.553 | 0.8946 | 0.7935 | 29.534 | -0.760 |
| 0.4462 | 0.2672 | 10.445 | - 1.681 | 0.9517 | 0.8992 | 33.603 | -0.339 |
| 0.5136 | 0.3234 | 12.260 | - 1.806 | 1.0000 | 1.0000 | 37.422 | |
| | | DMF | (1) + DBA (2) | 2); $T/K = 30$ | 03.15 | | |
| 0.0000 | 0.0000 | 2.863 | | 0.5495 | 0.3556 | 13.031 | - 1.803 |
| 0.0622 | 0.0291 | 3.610 | -0.233 | 0.5944 | 0.3987 | 14.481 | -1.804 |
| 0.1117 | 0.0538 | 4.237 | -0.437 | 0.6458 | 0.4520 | 16.306 | - 1.774 |
| 0.1954 | 0.0990 | 5.412 | -0.784 | 0.7069 | 0.5218 | 18.800 | - 1.629 |
| 0.2481 | 0.1299 | 6.236 | - 1.000 | 0.7550 | 0.5823 | 20.971 | - 1.495 |
| 0.3044 | 0.1653 | 7.225 | - 1.203 | 0.8058 | 0.6524 | 23.534 | - 1.292 |
| 0.3621 | 0.2043 | 8.338 | - 1.403 | 0.8446 | 0.7109 | 25.713 | -1.082 |
| 0.3984 | 0.2305 | 9.112 | - 1.511 | 0.8946 | 0.7934 | 28.815 | -0.758 |

| 0.4462 | 0.2671 | 10.218 | - 1.637 | 0.9517 | 0.8991 | 32.785 | -0.346 |
|--------|--------|--------|-------------|-----------------|--------|--------|---------|
| 0.5136 | 0.3233 | 11.986 | - 1.761 | 1.0000 | 1.0000 | 36.528 | |
| | | DMF (| 1) + BA(2) | ; $T/K = 293$. | 15 | | |
| 0.0000 | 0.0000 | 4.733 | | 0.4992 | 0.4362 | 18.425 | -0.926 |
| 0.0467 | 0.0366 | 5.756 | -0.204 | 0.5956 | 0.5334 | 21.782 | -0.827 |
| 0.1016 | 0.0807 | 6.990 | -0.447 | 0.6458 | 0.5860 | 23.618 | -0.754 |
| 0.1505 | 0.1209 | 8.192 | - 0.593 | 0.6990 | 0.6432 | 25.663 | -0.626 |
| 0.2030 | 0.1651 | 9.522 | -0.744 | 0.7895 | 0.7443 | 29.231 | -0.446 |
| 0.2442 | 0.2005 | 10.603 | -0.849 | 0.8476 | 0.8119 | 31.649 | -0.293 |
| 0.3014 | 0.2509 | 12.198 | -0.943 | 0.8959 | 0.8698 | 33.690 | -0.193 |
| 0.3552 | 0.2995 | 13.811 | -0.959 | 0.9490 | 0.9353 | 36.001 | -0.077 |
| 0.4466 | 0.3852 | 16.683 | -0.959 | 1.0000 | 1.0000 | 38.246 | |
| | | DMF (| 1) + BA(2) | ; $T/K = 298$. | 15 | | |
| 0.0000 | 0.0000 | 4.639 | | 0.4992 | 0.4359 | 17.983 | -0.926 |
| 0.0467 | 0.0366 | 5.632 | - 0.205 | 0.5956 | 0.5331 | 21.269 | -0.822 |
| 0.1016 | 0.0806 | 6.840 | - 0.438 | 0.6458 | 0.5856 | 23.068 | - 0.741 |
| 0.1505 | 0.1207 | 8.004 | - 0.586 | 0.6990 | 0.6429 | 25.059 | -0.626 |
| 0.2030 | 0.1649 | 9.305 | -0.732 | 0.7895 | 0.7441 | 28.564 | - 0.434 |
| 0.2442 | 0.2003 | 10.363 | -0.833 | 0.8476 | 0.8117 | 30.905 | -0.306 |
| 0.3014 | 0.2506 | 11.917 | -0.926 | 0.8959 | 0.8696 | 32.912 | -0.194 |
| 0.3552 | 0.2992 | 13.487 | - 0.947 | 0.9490 | 0.9352 | 35.165 | -0.089 |
| 0.4466 | 0.3848 | 16.277 | - 0.959 | 1.0000 | 1.0000 | 37.375 | |
| | | DMF (| 1) + BA(2) | ; $T/K = 303$. | 15 | | |
| 0.0000 | 0.0000 | 4.546 | | 0.4992 | 0.4355 | 17.533 | -0.916 |
| 0.0467 | 0.0365 | 5.504 | -0.207 | 0.5956 | 0.5327 | 20.735 | -0.817 |
| 0.1016 | 0.0805 | 6.687 | -0.429 | 0.6458 | 0.5853 | 22.487 | -0.744 |
| 0.1505 | 0.1206 | 7.807 | -0.589 | 0.6990 | 0.6425 | 24.428 | -0.629 |
| 0.2030 | 0.1647 | 9.076 | -0.728 | 0.7895 | 0.7438 | 27.855 | -0.436 |
| 0.2442 | 0.2000 | 10.120 | -0.811 | 0.8476 | 0.8115 | 30.162 | -0.290 |
| 0.3014 | 0.2503 | 11.632 | -0.905 | 0.8959 | 0.8695 | 32.127 | -0.177 |
| 0.3552 | 0.2989 | 13.152 | - 0.936 | 0.9490 | 0.9351 | 34.330 | -0.068 |
| 0.4466 | 0.3845 | 15.865 | - 0.956 | 1.0000 | 1.0000 | 36.470 | |
| | | DMF (1 | 1) + HxA(2) | ; $T/K = 293$ | .15 | | |
| 0.0000 | 0.0000 | 3.966 | | 0.5571 | 0.4226 | 17.096 | - 1.369 |
| 0.0559 | 0.0333 | 4.841 | -0.267 | 0.6043 | 0.4705 | 18.792 | - 1.316 |
| | | | | | | | |

| 0.1089 | 0.0664 | 5.734 | -0.510 | 0.6439 | 0.5127 | 20.311 | - 1.245 |
|--------|--------|--------|-----------|---------------|--------|--------|---------|
| 0.1672 | 0.1046 | 6.807 | -0.748 | 0.7060 | 0.5829 | 22.872 | - 1.093 |
| 0.2106 | 0.1344 | 7.678 | -0.899 | 0.7438 | 0.6282 | 24.506 | - 1.013 |
| 0.2553 | 0.1663 | 8.627 | -1.045 | 0.7954 | 0.6935 | 26.946 | -0.813 |
| 0.3031 | 0.2020 | 9.710 | - 1.186 | 0.8467 | 0.7627 | 29.497 | -0.636 |
| 0.3520 | 0.2402 | 10.936 | - 1.271 | 0.8948 | 0.8319 | 32.073 | -0.435 |
| 0.4062 | 0.2847 | 12.386 | - 1.348 | 0.9508 | 0.9183 | 35.291 | -0.181 |
| 0.4504 | 0.3229 | 13.644 | -1.400 | 1.0000 | 1.0000 | 38.275 | |
| 0.5074 | 0.3748 | 15.427 | - 1.398 | | | | |
| | | DMF (1 | + HxA (2) | ; $T/K = 298$ | .15 | | |
| 0.0000 | 0.0000 | 3.904 | | 0.5571 | 0.4225 | 16.715 | -1.351 |
| 0.0559 | 0.0333 | 4.759 | -0.261 | 0.6043 | 0.4704 | 18.362 | - 1.309 |
| 0.1089 | 0.0664 | 5.629 | - 0.501 | 0.6439 | 0.5126 | 19.846 | - 1.240 |
| 0.1672 | 0.1046 | 6.681 | -0.729 | 0.7060 | 0.5828 | 22.334 | - 1.105 |
| 0.2106 | 0.1343 | 7.523 | - 0.883 | 0.7438 | 0.6281 | 23.949 | -1.008 |
| 0.2553 | 0.1662 | 8.455 | - 1.020 | 0.7954 | 0.6934 | 26.304 | -0.842 |
| 0.3031 | 0.2019 | 9.518 | - 1.153 | 0.8467 | 0.7626 | 28.833 | -0.633 |
| 0.3520 | 0.2401 | 10.701 | - 1.251 | 0.8948 | 0.8319 | 31.328 | - 0.460 |
| 0.4062 | 0.2846 | 12.113 | -1.331 | 0.9508 | 0.9183 | 34.469 | -0.215 |
| 0.4504 | 0.3228 | 13.350 | -1.374 | 1.0000 | 1.0000 | 37.423 | |
| 0.5074 | 0.3747 | 15.080 | - 1.384 | | | | |
| | | DMF (1 | + HxA (2) | ; $T/K = 303$ | .15 | | |
| 0.0000 | 0.0000 | 3.841 | | 0.5571 | 0.4223 | 16.326 | - 1.317 |
| 0.0559 | 0.0333 | 4.675 | -0.254 | 0.6043 | 0.4702 | 17.927 | -1.281 |
| 0.1089 | 0.0663 | 5.526 | -0.482 | 0.6439 | 0.5124 | 19.376 | - 1.211 |
| 0.1672 | 0.1045 | 6.549 | -0.707 | 0.7060 | 0.5826 | 21.803 | - 1.079 |
| 0.2106 | 0.1343 | 7.371 | -0.859 | 0.7438 | 0.6279 | 23.372 | - 0.990 |
| 0.2553 | 0.1662 | 8.278 | -0.995 | 0.7954 | 0.6932 | 25.663 | -0.833 |
| 0.3031 | 0.2018 | 9.315 | - 1.121 | 0.8467 | 0.7625 | 28.132 | -0.629 |
| 0.3520 | 0.2400 | 10.470 | - 1.215 | 0.8948 | 0.8318 | 30.585 | -0.441 |
| 0.4062 | 0.2845 | 11.844 | - 1.295 | 0.9508 | 0.9183 | 33.628 | -0.225 |
| 0.4504 | 0.3227 | 13.047 | - 1.340 | 1.0000 | 1.0000 | 36.523 | |
| 0.5074 | 0.3745 | 14.739 | - 1.341 | | | | |
| | | | | | | | |

^aThe standard uncertainties are: $u(T) = 0.02 \, \mathrm{K}$; $u(p) = 1 \, \mathrm{kPa}$; $u(v) = 20 \, \mathrm{Hz}$; $u(x_1) = 0.0001$; $u(\phi_1) = 0.0002$. The relative standard uncertainty is $u_{\mathrm{r}}(\varepsilon_r) = 0.0001$. The relative combined standard uncertainty is $U_{\mathrm{rc}}(\varepsilon_r^{\mathrm{E}}) = 0.03$.



Table 4 Coefficients A_i and standard deviations, $\sigma(\varepsilon_r^E)$ (eq 4), for the representation of ε_r^E at temperature T and pressure p = 0.1 MPa for DMF (1) + amine (2) systems by eq 3.

| System | T/K | A_0 | $A_{\rm l}$ | A_2 | A_3 | $\sigma\!\left(arepsilon_{ m r}^{ m E} ight)$ |
|-----------|--------|--------|-------------|-------|-------|---|
| DMF + DPA | 293.15 | - 6.12 | - 0.40 | 2.54 | 1.2 | 0.011 |
| | 298.15 | - 6.03 | -0.45 | 2.25 | 0.9 | 0.010 |
| | 303.15 | -5.92 | - 0.57 | 1.93 | 0.8 | 0.012 |
| DMF + DBA | 293.15 | -7.36 | - 3.16 | 1.5 | 1.3 | 0.013 |
| | 298.15 | -7.17 | - 3.12 | 1.37 | 1.3 | 0.011 |
| | 303.15 | - 6.97 | - 3.01 | 1.14 | 1.1 | 0.011 |
| DMF + BA | 293.15 | -3.76 | 1.72 | 0.5 | | 0.014 |
| | 298.15 | -3.73 | 1.66 | 0.48 | | 0.008 |
| | 303.15 | -3.71 | 1.64 | 0.60 | | 0.010 |
| DMF + HxA | 293.15 | - 5.61 | 0.32 | 1.09 | | 0.011 |
| | 298.15 | - 5.53 | 0.15 | 0.90 | | 0.006 |
| | 303.15 | - 5.39 | 0.09 | 0.82 | | 0.007 |

Table 5 Compositions of DMF (x_1 , mole fraction; ϕ_1 , volume fraction) and values of the minima of the excess relative permittivity, ε_r^E , excess molar orientational polarizability, $(\Pi_m^{or})^E$, and relative excess Kirkwood correlation factors, $g_{k,rel}^E$ (eq. 7), curves at temperature T=298.15 K and pressure p=0.1 MPa for DMF (1) + amine (2) systems.

| Cristan | $arepsilon_{_{ m r}}^{_{ m E}}$ minimum | | | | $(\Pi_{\rm m}^{\rm or})^{\rm E}$ | minimum | $g_{k,\mathrm{rel}}^{\mathrm{E}}$ minimum | | |
|-----------|---|------------------|--------------------------------------|-------|----------------------------------|--|---|------------------|-----------------------------------|
| System | x_1 | $\phi_{_{\! 1}}$ | $oldsymbol{arepsilon}_{ m r}^{ m E}$ | x_1 | $\phi_{_{\mathrm{l}}}$ | $(\Pi_{\rm m}^{\rm or})^{\rm E}/{\rm cm}^3{\cdot}{\rm mol}^{-1}$ | x_1 | $\phi_{_{\! 1}}$ | $g_{k,\mathrm{rel}}^{\mathrm{E}}$ |
| DMF + DPA | 0.51 | 0.37 | - 1.509 | 0.46 | 0.32 | - 37.5 | 0.22 | 0.14 | -0.15 |
| DMF + DBA | 0.58 | 0.38 | - 1.858 | 0.51 | 0.32 | - 50.2 | 0.26 | 0.14 | -0.18 |
| DMF + BA | 0.41 | 0.35 | -0.972 | 0.40 | 0.34 | - 20.5 | 0.20 | 0.16 | -0.09 |
| DMF + HxA | 0.49 | 0.36 | - 1.383 | 0.44 | 0.31 | - 33.4 | 0.22 | 0.14 | -0.13 |

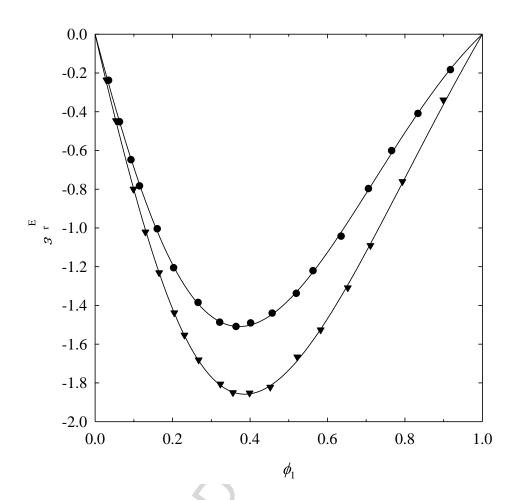


Figure 1 Excess relative permittivities, \mathcal{E}_r^E , for DMF (1) + DPA (2), or + DBA (2) systems at 0.1 MPa, 298.15 K and 1 MHz. Full symbols, experimental values (this work): (\bullet), DPA; (\blacktriangledown), DBA. Solid lines, calculations with eq 3 using the coefficients from Table 4.

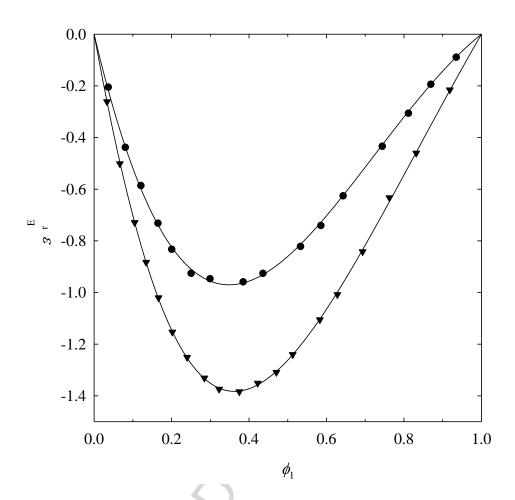


Figure 2 Excess relative permittivities, ε_r^E , for DMF (1) + BA (2), or + HxA (2) systems at 0.1 MPa, 298.15 K and 1 MHz. Full symbols, experimental values (this work): (\bullet), BA; (\blacktriangledown), HxA. Solid lines, calculations with eq 3 using the coefficients from Table 4.

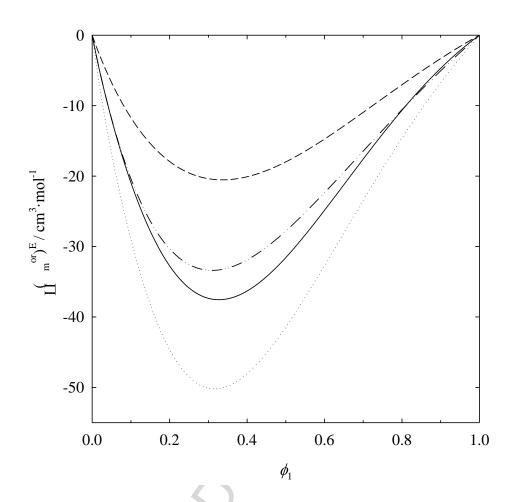


Figure 3 Excess molar orientational polarizability, $(\Pi_m^{or})^E$, for DMF (1) + amine (2) systems at 0.1 MPa and 298.15 K: DPA (----); DBA (----); HxA (-----).

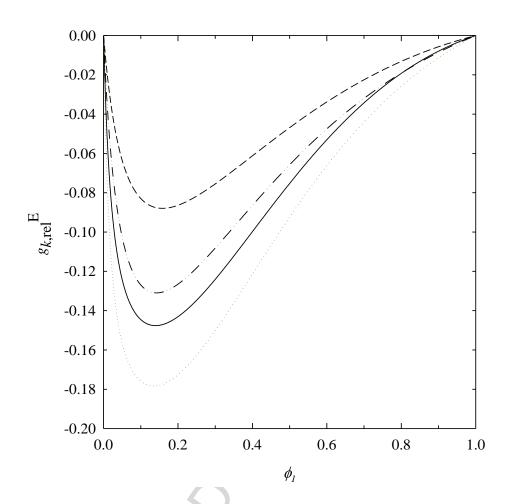


Figure 4

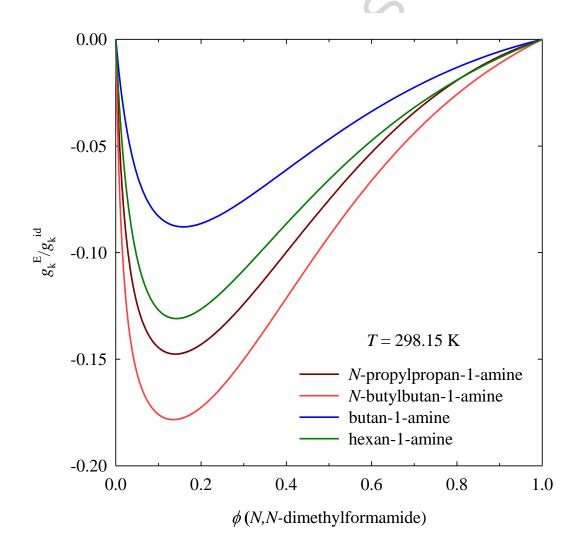
Relative excess Kirkwood correlation factors, $g_{k,\text{rel}}^{E}$, for DMF (1) + amine (2) systems at 0.1

MPa and 298.15 K: DPA (----); BA (----); HxA (-----).

Thermodynamics of amide + amine mixtures. 3. Relative permittivities of N,N-dimethylformamide + N-propylpropan-1-amine, + N-butylbutan-1-amine, + butan-1-amine, or + hexan-1-amine systems at several temperatures

Fernando Hevia, Juan Antonio González*, Isaías García de la Fuente, Luis Felipe Sanz, José Carlos Cobos

Graphical abstract



Highlights

- ε_r and ε_r^E data at (293.15-303.15) K are reported for DMF + DPA, + DBA, + BA or + HxA systems
- $m{\epsilon}_{r}^{E}$ values are large and negative, and decrease when the amine size increases in a homologous series.
- This behaviour is due to the rupture of interactions between like molecules along mixing.
- The dominant contribution to $\varepsilon_{\rm r}^{\rm E}$ comes from the orientational polarizability of the molecules.
- g_{K}^{E} / g_{K}^{id} values reveal that the correlation between dipoles is decreased along mixing.