

Contents lists available at ScienceDirect

Applied Energy

journal homepage: www.elsevier.com/locate/apenergy





Effect of operating pressure on direct biomethane production from carbon dioxide and exogenous hydrogen in the anaerobic digestion of sewage sludge

Israel Díaz ^{a,b,*}, Fernando Fdz-Polanco ^{a,b}, Boldwin Mutsvene ^{c,d}, María Fdz-Polanco ^{a,b}

- ^a Department of Chemical Engineering and Environmental Technology, University of Valladolid, Dr. Mergelina s/n, 47011 Valladolid, Spain
- b Institute of Sustainable Processes, University of Valladolid, Dr. Mergelina s/n, 47011 Valladolid, Spain
- Department of Chemical Engineering, Durban University of Technology, 70 Steve Biko Rd, Musgrave, Berea 4001, South Africa
- ^d Institute for Water and Wastewater Technology, DUT, Musgrave, Berea, Durban 4001, South Africa

HIGHLIGHTS

- In-situ CO₂ biomethanation improved with increasing operating pressure.
- Exogenous H2 was fed to an anaerobic sludge digester with stepwise pressure increase.
- H₂ conversion reached 99% as driving force for gas-liquid mass transfer increased.
- Biomethane concentration increased with pressure, up to 95.2% at 300 kPa.
- Neutral pH was attained without persistent volatile fatty acids accumulation.

ARTICLE INFO

Keywords: Biomethane In-situ biogas upgrading Methanation of CO₂ Power-to-methane Pressure Sludge digestion

ABSTRACT

The development of biological Power-to-Methane in-situ technologies aimed at producing biomethane directly in a single anaerobic digestion unit by the supply of external hydrogen, find its limiting step in the gas-to-liquid mass transfer of poorly soluble hydrogen. Increasing the operating pressure with an exogenous hydrogen supply could enhance transfer rates of hydrogen and carbon dioxide (enriching gas phase with methane) and simultaneously control the liquid media pH because the methanation of hydrogen and carbon dioxide prevents the acidification caused by carbon dioxide/bicarbonate equilibrium displacement. Thus, the feasibility of operating the anaerobic digestion of sludge at a pressure higher than the atmospheric pressure with an exogenous hydrogen supply to improve the solubilisation of hydrogen and subsequent bioconversion of hydrogen and carbon dioxide into methane by methanogenic archaea was studied. A mesophilic sludge digester (35 L) was operated at variable absolute pressure up to 300 kPa. Hydrogen was continuously supplied through the sludge recirculation stream, coupled to a static mixer. Hydrogen conversion increased with the operating pressure (up to 99%), and the methane concentration in the digester off-gas averaged 92.9 \pm 2.3% at 300 kPa (maximum of 95.2%), pH approached 7 under such conditions, and the efficiency of organic matter removal was similar to that observed during conventional anaerobic digestion at atmospheric pressure without a detrimental accumulation of volatile fatty acids. This study confirmed that increasing the system pressure (mass transfer driving force) can be a viable alternative to high energy-consuming mixing methods to enhance the hydrogen gas-liquid mass transfer.

E-mail address: israel.diaz@iq.uva.es (I. Díaz).

^{*} Corresponding author at: Department of Chemical Engineering and Environmental Technology, University of Valladolid, Dr. Mergelina s/n, 47011 Valladolid, Spain.

1. Introduction

1.1. Anaerobic digestion, biogas production and utilisation

Biomass is one of the largest sources of carbonaceous material available to produce renewable energy. Anaerobic digestion (AD) is a popular method for waste treatment that produces biogas and stabilises organic waste into a digested biomass that can find uses as fertiliser and for soil reclamation. Biogas is regarded as an alternative renewable energy source and can be considered to be carbon-neutral [1–3]. In 2016 the biogas production in the EU was equivalent to 16,000 ktoe which corresponds to approximately 8% of the total primary energy produced by renewable energy sources. This biogas is produced in plants of varying sizes ranging from 2 kW to 20 MW [4].

Based on the chemical composition of the substrate and pH of the digester, biogas is a mixture of CH₄ (50–70%) and CO₂ (30–50%), with low concentrations of H₂S, N₂, O₂, NH₃, CO, siloxanes and volatile organic compounds (VOCs) [5]. The high CO₂ content limits the uses of biogas that in practice are restricted to the production of heat and electricity. Combined Heat and Power (CHP) engines are commonly used to produce electricity with efficiency above 40%, depending on the type of gas engines and size. Biogas played a pivotal role in producing 61 TWh (219 PJ) of electrical energy within the European Union (EU), and in 2015 about 26.6 PJ heat energy was distributed to the district heating networks [4].

The new policies put in place to mitigate the environmental impact of the use of fossil fuels are hinged on the use of alternative renewable energy sources. The EU has ambitiously pronounced the goal of creating a competitive low carbon economy realising between 80% and 95% GHG emission reduction by 2050. Moreover, the production of alternative renewable energy sources can be between 55% and 75% of gross final energy use [6].

To expand the potential uses of biogas, it is imperative to implement upgrading technologies to improve its characteristics and turn it into a product with more valuable uses. As a means to upgrade biogas to fuel of high calorific value, there are two major technologies, those that eliminate $\rm CO_2$ and those that transform (valorise) it, preferably into methane. The leading $\rm CO_2$ removal physical/chemical established technologies are water scrubbing, organic solvents or chemical solutions, pressure swing adsorption, membrane separation and cryogenic $\rm CO_2$ separation. These removal technologies dominate the biogas upgrading processes nowadays although they have both economic and environmental limitations; in particular, the evacuation to the atmosphere of between 1 and 2% of the methane fed in the process.

The biological CO_2 valorisation process is based on CO_2 transport from the bulk of the biogas to a microbial medium followed by different pathways of autotrophic uptake of CO_2 . CO_2 can be used as a substrate for the growth of photosynthetic microalgae, which can later be used as a feed for the generation of biofuels or valuable products [5,7]. Alternatively, a biological reduction of CO_2 to CH_4 can be performed through H_2 injection into a bioreactor rich in *archaea* (hydrogenotrophic methanogenesis). To produce biomethane, a two-stage process is carried out: Firstly, H_2 is generated by electrolysing water using surplus electricity and, secondly, the yielded H_2 is injected to the anaerobic bioreactor to react with CO_2 in the biogas to produce CH_4 .

The latter technology has been eased by the increasing implementation of renewable energy production technologies, particularly solar and wind power. One of the limitations of these technologies is the difficulty encountered in storing excess electrical energy during peak production periods. The storage of electrical energy can be achieved in the form of chemical energy. Thus, the aim of different Power to Gas (PtG) processes is to link the power grid to the gas grid by the conversion of excess power into gas which meets the legislative gazetted gas quality to be injected into the grid. Reviews highlighting the essence of PtG technologies for dealing with renewable energies can be found elsewhere [8–9]. One of the main ways of converting electricity into gas is

based on the conversion of biogas into biomethane.

1.2. Biological CO₂ methanation

Biological Power to Methane (PtM) processes are based on the reaction (Eq. (1)):

$$CO_{2 (g)} + 4 H_{2 (g)} \rightarrow CH_{4 (g)} + 2 H_{2}O_{(g)} \Delta G = -165 \text{ kJ mol}^{-1}$$
 (1)

When hydrogenotrophic methanogenic archaea perform this exergonic reaction, it is known as the biological CO₂-methanation process [10]. From an energetic point of view, the stoichiometry of the reaction is adverse because 2 mol of $\rm H_2$ are lost to form 2 mol of $\rm H_2O$; in fact, from 4 mol of $\rm H_2$ only form 1 mol of CH₄. Taking into account the combustion heats of $\rm H_2$ ($\rm \Delta H^0_C = -286~kJ~mol^{-1}$) and CH₄ ($\rm \Delta H^0_C = -889~kJ~mol^{-1}$), the formation of 1 mol of CH₄ from 4 mol of H₂ represents a loss of 22% of the H₂ energy potential.

Biogas from AD is the natural source of CO_2 for biological conversion to CH_4 ; thus, biogas can be upgraded to biomethane whose characteristics and composition can meet the legislative quality required to be injected in the grid and considered as a substitute of natural gas [9]. Most applications are conducted in "ex-situ" using an external biological reactor that is fed with a mixture of H_2 and biogas that exits the digester [11–13]. At the lab-scale CH_4 formation rates (MFR) up to $40 \text{ L L}_R^{-1} \ d^{-1}$ have been reported in plug-flow bioreactors [14]; at this rate, effective integration of ex-situ upgrading was estimated in WWTP [15]. Nonetheless, at pilot and demo scales, long-term and stable production was achieved only in biotrickling filters at MFR of $3.1 \text{ L L}_R^{-1} \ d^{-1}$ [11].

1.3. In-situ biomethane production by H_2 supply to the anaerobic digester

In recent years, "in-situ" systems in which H_2 is directly injected into the anaerobic digester so that *archaea* directly utilise H_2 to deplete CO_2 from the biogas have been applied at laboratory or pilot scale. With an efficient conversion, biomethane could be directly produced from the digester or after refining in an ex-situ stage [16]. The gas-to-liquid mass transfer has been reported to be the limiting step of the process in increasing the purity of biomethane to 55–96% [17].

The first experimental work in which $\rm H_2$ is directly charged into the bioreactor was carried out in 2012 at laboratory scale, in batch operation mode, and thermophilic (55 °C) range [18]. The initial results were modest, the CH₄ production rate was 22% higher in comparison to the control digester, and CO₂ composition in the biogas was reduced to 15%, while the control system reported 38%. Also in 2012, it was demonstrated that the additional supply of $\rm H_2$ had an encouraging effect on the methanogenesis, but had no properly defined effect on the acetogenic process. The $\rm H_2$ injection mechanism (diffusers with different pore sizes) and the degree of liquid mixing were shown to have an impact on the gas-liquid mass transfer of $\rm H_2$ and the biogas content. The CH₄ concentration increased from 55 to 75% [19].

A continuous setup composed of two-stage reactors was presented in [20]. Biogas was upgraded to an average methane composition of 89% in the mesophilic digester and 85% in the thermophilic. The upsurge of hydrogenotrophic methanogenic microbes and syntrophic *Desulfovibrio* and the reduction of acetoclastic methanogens showed an H_2 -mediated shift towards the hydrogenotrophic pathway improving biogas upgrading. A similar behaviour revealing the shift toward the hydrogenotrophic pathway and the significant effect on reactor performance of the H_2 : CO_2 ratio to avoid process instability were the main conclusions presented in [21]. Keeping the topic of H_2/CO_2 ratio, the systematic isotope analysis presented in [22] showed that surplus H_2 injection caused an increase in dissolved H_2 to a thermodynamic limit that inhibits the decomposition of VFA and stimulates homoacetogens for the generation of acetate from CO_2 and H_2 .

Maintaining continuous operation, the setup operated in [20] comprised of a granular digestor coupled to a separate chamber in which

 $\rm H_2$ was added. To bolster gas-liquid mass transfer, the recirculated liquid and gas, and chamber orientation were optimised, $\rm CO_2$ composition in the biogas dwindled from 42 to 10%, and the end product was upgraded from 58 to 82% methane composition.

Conversely, pH increase was noted in several studies (8–9) due to the consumption of bicarbonate [16,18,23–25], and eventually, VFA accumulation and inhibition of methanogenesis. The acid-base equilibrium between dissolved $\rm CO_2$ and $\rm HCO_3^-$ at pH around 7, in which AD naturally occurs (Fig. 1.a), is altered by exogenous $\rm H_2$ supply. $\rm CO_2$ consumption in Eq. (1) causes a decrease in dissolved $\rm CO_2$ concentration and the subsequent displacement of acid-base equilibrium with $\rm HCO_3^-$ (Eq. (2)), consuming protons, and increasing pH (Fig. 1.b).

$$CO2(aq) + H2O \leftrightarrow HCO3(aq)- + H+(aq)$$
 (2)

The only real-scale study was carried out in a 1.110 m³ thermophilic digester treating manure, and a conventional Venturi device was used to inject by pulses the exogenous H₂ [26]. The performance was very modest, reaching an H₂ consumption rate of 15 LH₂ m $^{-3}$ _r h $^{-1}$ and consuming only 26% of the injected H₂. In this sense and also for an insitu system with pulse H₂ addition, [27] underlines the relevance of methanogen adaption.

1.3.1. Driving-force oriented mass transfer of H_2 by increasing the operating pressure

The low solubility of $\rm H_2$ in water and poor mass transfer from the gas to the liquid phase is the limiting-step for the conversion. The rate of $\rm H_2$ transferred to the liquid phase can be described as:

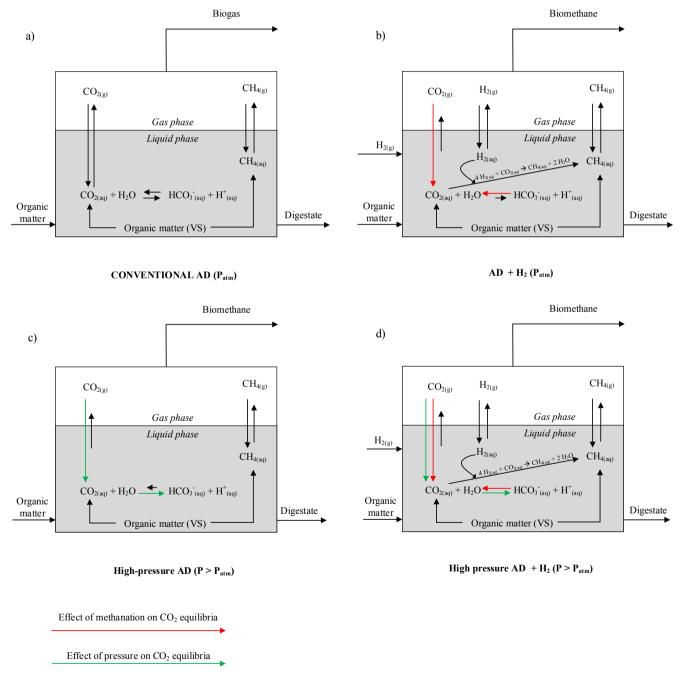


Fig. 1. Effect of pressure and exogenous H_2 supply on gas-liquid and acid-base equilibria of CO_2 . a) Conventional AD at atmospheric pressure. b) Equilibria displacement by methanation of H_2 and CO_2 at atmospheric pressure. c) Equilibria displacement by increasing operating pressure. d) The combined effect on CO_2 equilibria of methanation and increased operating pressure.

$$r_{H2} = V k_L a (P_{H2,G}/H - c_{H2,L})$$
 (3)

where r_{H2} is the molar rate of H_2 transferred to the liquid phase (mol h^{-1}), V is the volume of the reactor (L), $k_L a$ is the specific mass transfer coefficient for H_2 (h^{-1}), $P_{H2,\;G}/H$ is the concentration of H_2 (mol L^{-1}) in the gas-liquid interphase in equilibrium with the gas phase according to Henry's Law (H_{H2} (35 $^{\circ}C)=7.5\cdot 10^{-5}$ mol L^{-1} atm $^{-1}$) and $C_{H2,\;L}$ is the concentration of dissolved H_2 in the global liquid phase (mol L^{-1}). For a given volume of reaction, the rate of H_2 can be increased, whether by increasing the mass transfer coefficient or by increasing the partial pressure of H_2 in the bioreactor.

As mentioned in Section 1.3, several studies have shown different approaches to facilitate biomethanation of H2 and CO2 by increasing the specific mass transfer coefficient; nonetheless, there is a knowledge gap regarding the effect of the concentration gradient. On this subject, a higher operating pressure increases the concentration gradient (driving force for gas-to-liquid mass transfer) and, thus, the solubility of gases in water. The solubility of CO₂ (H_{CO2} (35 °C) = $2.7 \cdot 10^{-2}$ mol L^{-1} atm⁻¹) is notably more significant than that of CH₄ (H_{CH4} (35 $^{\circ}$ C) = 1.2 \cdot 10⁻³ mol L^{-1} atm⁻¹); then, an increase in the operating pressure can directly enrich biogas in CH₄ (Fig. 1.c). This was confirmed in [28]; where highpressure (up to 1100 kPa) AD of acetate was accompanied by an enhancement in the concentration of CH₄ (74-86%) in the off-gas, owing to the greater solubility of CO2, at the expense of a lower pH ·(3–5). Further, an increase in the operating pressure also can improve H_2 mass transfer to the liquid phase by increasing P_{H_2} (Eq. (3)). This has been confirmed in the biological methanation carried out in pressurised single-culture CSTRs [29] and biotrickling filters [11,30], performed in a separate unit (ex-situ upgrading).

1.4. Objectives, experimental hypothesis and novelty

This study aims to evaluate the feasibility of producing biomethane from a digester of sewage sludge supplied with H_2 at operating pressures higher than the atmospheric pressure. In this regard, an increase in the operating pressure of AD with exogenous H_2 supply can synchronously increase the driving force for H_2 mass transfer (Eq. (3)) and, hypothetically, counteract the expected decrease in pH because of CO_2/HCO_3^- equilibrium displacement (Eq. (2)) with a larger H_2 rate transferred to convert CO_2 into CH_4 according to Eq. (1) (Fig. 1.d).

Reported studies on exogenous H_2 injection to anaerobic digesters have focused on increasing the specific mass transfer coefficient to ease the solubilisation of H_2 at atmospheric pressure while the effect of increasing the concentration gradient of H_2 at high pressure remains unexplored in anaerobic digesters; no in-situ studies have been reported about combined H_2 supply and pressure increase. If feasible, a new pathway to apply the Power-to-Methane concept could be developed and optimised, in which mass transfer of H_2 does not rely on high energy-demanding methods to increase the specific mass transfer coefficient, hence reducing the parasitic energy consumption in CO_2 -methanation and improving energy conservation.

2. Materials and methods

2.1. Experimental setup

The digester had a cylindrical configuration (OD: 315 mm and H: 800 mm), built of high-density polyethene (PE100 PN10, AENOR-N 001/34 UNE EN 12201) with a working volume of 35 L (total volume of 48 L). The digester was insulated with polystyrene while the temperature was regulated and maintained using electric resistance coiled between the walls of the digester and the insulation material. Mixing was achieved by recirculating the sludge from the midpoint height to the bottom of the digester. H_2 flowrate was controlled with a mass flow controller (GFC Aalborg, USA) and injected through the sludge

recirculation stream. A static mixer (1/2-40C-4-12-2 Koflo, USA) was installed after the $\rm H_2$ dosing point to avoid the formation of large $\rm H_2$ bubbles (Fig. 2). The operating pressure was controlled with an electrovalve (N263DVC M&M international, Italy) embedded in the head-space of the digester and a gauge pressure probe (Cerabar PMC21 Endress Hausser. Switzerland). A vessel (3L) was used for gas expansion at the outlet of the digester.

2.2. Operating conditions

The digester was inoculated with anaerobic sludge from the WWTP of Valladolid (Spain). Inoculum presented a pH of 7.1 and the following concentrations: VS = 1.0% w., Total alkalinity = 4400 mg CaCO $_3$ L $^{-1}$, TKN (Total Kjeldahl Nitrogen) = 1648 mg L $^{-1}$, N-NH $_4^+$ = 725 mg L $^{-1}$. The digester was operated under mesophilic conditions (35 \pm 1 $^{\circ}$ C) and fed semi-continuously with mixed sludge, periodically collected from the same WWTP. Mixed sludge, from the primary clarifier and activated sludge, showed a variable concentration of organic matter according to seasonal changes, VS concentration was 1.3–2.8% (w.) and total COD between 19.9 and 45.4 g L $^{-1}$ during the study. Feeding and discharge pumps were activated four times per day to achieve an HRT of 20 d. Mixing was provided by sludge recirculation at a rate of 20 L L $_{\rm r}^{-1}$ d $^{-1}$.

The experiment consisted of 4 stages (I, II, III, IV) governed by the increasing operating pressures and $\rm H_2$ rates (Table 1). The pressure was increased until an average CH4 concentration in the off-gas was larger than 90%. HRT was fixed, and OLR varied (between 0.80 and 1.31 gVS $\rm L_r^{-1}~d^{-1}$) based on the concentration of collected raw sludge. After a setup period of 12 d at $\sim\!150$ kPa, the pressure was increased to 200 kPa in stage I, 250 kPa in stage II, and 300 kPa in stage III at a fixed $\rm H_2$ rate of 0.45 NL $\rm L_r^{-1}~d^{-1}$. In stage IV, the pressure was kept at 300 kPa, and $\rm H_2$ flowrate was raised to 0.64 NL $\rm L_r^{-1}~d^{-1}$. $\rm H_2$ flowrate was below the stoichiometric requirement for the full conversion of expected CO₂ during the whole experiment.

2.3. Monitoring

The experiment was monitored as follows: gas leaving the digester passed through an expansion vessel to measure daily flowrate by the liquid displacement method at atmospheric pressure. Gas composition (CH₄, CO₂, and H₂) was measured daily by GC-TCD (3800 VARIAN, USA), as reported elsewhere [31]. VFA concentration in digested sludge was determined weekly by GC-FID [32]. pH was monitored online with a probe (5364 Crison, Spain), and VS content, TKN, and N-NH $_{\pm}^{+}$ in raw and digested sludge were weekly measured by using Standard Methods [33]. The total alkalinity of the inoculum and the total COD of raw sludge were also determined by Standard Methods [33].

2.4. Calculations

The calculations performed to estimate the mass flowrate of CH₄ in the effluent stream assumed an ideal equilibrium according to Henry's law and a dimensionless Henry's constant of $1.2 \cdot 10^{-3} \, \text{mol L}^{-1} \text{atm}^{-1}$ at 35 °C [34].

The specific mass transfer coefficient of H_2 was calculated according to Eq. (3), where $P_{H2,G}$ was assumed to be the operating pressure in every stage of the study; since pure H_2 was supplied through the sludge recirculation stream, bubbles of pure H_2 were assumed to bubble up in the digester while mass transfer occurred. The amount of H_2 transferred from the gas headspace to the liquid phase was neglected because of the low H_2 concentration and the lack of gas recirculation for mixing. Dissolved H_2 concentration ($C_{H2,\ L}$) was also neglected assuming that kinetics of Eq. (1) did not limit the CO_2 -methanation process. Molar rate of H_2 transferred to the liquid phase ($r_{H2,\ N}$, mol h^{-1}) was calculated as the difference between H_2 molar supply rate ($n_{H2,\ N}$, mol h^{-1}) and the molar rate of H_2 leaving the digester ($n_{H2,\ OUT}$, mol h^{-1}) (Eq. (4)):

I. Díaz et al. Applied Energy 280 (2020) 115915

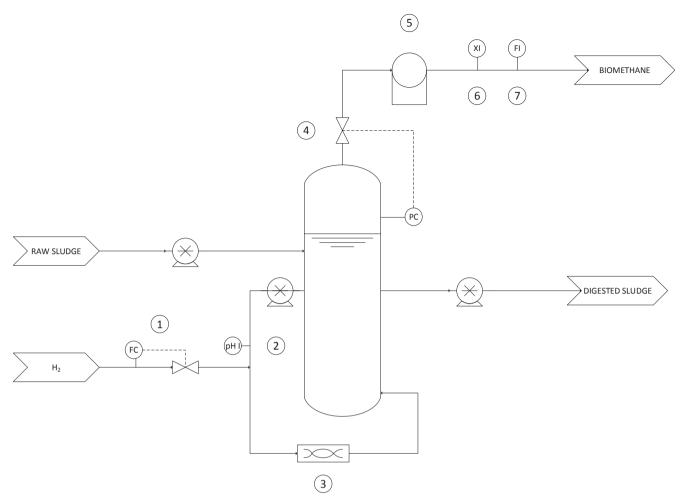


Fig. 2. Process flow diagram of the experimental setup. 1. H₂ Mass flow controller, 2. pH probe, 3. Static mixer, 4. P control valve, 5. Gas expansion vessel, 6. Gas sample point, 7. Gas flowmeter.

 $\begin{tabular}{ll} \textbf{Table 1}\\ \textbf{Overview of operating conditions and biomethane production during the experiment.} \end{tabular}$

Stage	I	II	III	IV
Time (d)	12	61	117	158
Absolute pressure (kPa)	200 ± 10	250 ± 10	300 ± 10	300 ± 10
H_2 flowrate (NL L_r^{-1} d^{-1})	0.45	0.45	0.45	0.64
Average OLR (gVS $L_r^{-1} d^{-1}$)	0.92 \pm	0.80 \pm	1.31 \pm	$1.20 \pm$
	0.23	0.15	0.08	0.18
Average gas productivity (NL	0.44 \pm	0.36 \pm	0.51 \pm	0.54 \pm
$L_r^{-1} d^{-1}$)	0.10	0.06	0.12	0.06
Average gas composition (%				
v.)				
CH ₄	69.4 \pm	79.7 \pm	85.7 \pm	92.9 \pm
	5.8	3.7	4.1	2.3
CO_2	15.2 \pm	12.8 \pm	12.6 \pm	6.3 ± 2.4
	4.0	1.6	3.0	
H_2	15.4 \pm	7.5 ± 3.1	1.8 ± 2.5	0.8 ± 0.3
	5.1			

$$rH2 = n_{H2,IN} - n_{H2,OUT}$$
 (4)

The efficiency of H_2 conversion (η_{H2} , %) was calculated through Eq. (5):

$$\eta_{H2} = \frac{n_{H2,N} - n_{H2,OUT}}{n_{H2,N}} \hat{A} \cdot 100$$
 (5)

Data from [23] was pegged as the reference for conventional AD to establish comparisons; a lab-scale digester (20 L) inoculated and fed

with sludge from the same WWTP, operated at mesophilic conditions, at the same HRT to this study (20 d) and an average OLR of 1.3 ± 0.2 gVS L_r^{-1} d^{-1} during the 119 d period. A biogas productivity of 0.65 ± 0.16 NL L_r^{-1} d^{-1} or 0.50 ± 0.12 L gVS $_{\rm fed}^{-1}$ (65.7% CH₄ and 34.3% CO₂) and a VS removal efficiency of $48.2\pm7.5\%$ were recorded. H $_2$ concentration in the biogas was below the detection limit during the whole period. To elucidate whether VS removal efficiency was different in this experiment with respect to the reference AD, an unequal variances t-test (one tail) was applied in Microsoft Excel to compare the averages of both samples at a confidence level of 95% ($\alpha=0.05$). Atmospheric pressure considered for calculations (1 atm).

3. Results and discussion

3.1. Consumption of CO₂ to biomethane-rich gas

During the experiment, the concentration of CH_4 in the off-gas increased with operating pressure at a constant H_2 supply rate (stages I, II and III) as shown in Fig. 3; from an average 69.4% at 200 kPa (stage I) to 79.7% at 250 kPa (stage II) and 85.7% at 300 kPa. Contrarily, CO_2 and H_2 concentrations dropped accordingly (Table 1). The drop was relatively larger in the H_2 concentration than that observed in CO_2 ; this is a consequence of the stoichiometry of the CO_2 -methanation reaction (Eq. (1)) which requires 4 mol of H_2 to convert 1 mol of CO_2 . Given the fact that a constant H_2 flowrate was supplied during stages I to III, the increase in the operating pressure resulted in a higher CH_4 concentration and lower CO_2 and H_2 concentrations.

I. Díaz et al. Applied Energy 280 (2020) 115915

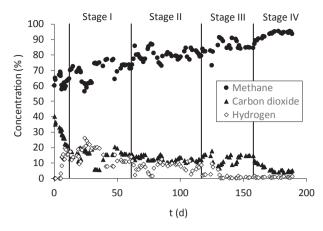


Fig. 3. Evolution of the gas composition.

A lack of $\rm H_2$ for further $\rm CO_2$ conversion was detected at stage III; $\rm H_2$ concentration averaged 1.8% while $\rm CO_2$ concentration was 12.6% (Table 1). $\rm H_2$ was clearly the limiting reactant for higher $\rm CO_2$ removal; then, $\rm H_2$ supply rate was increased in stage IV to 0.64 NL $\rm L_r^{-1}$ d $^{-1}$. Consequently, $\rm CH_4$ concentration reached an average concentration of 92.9% during stage IV and a maximum of 95.2%.

Then, biomethane with a CH₄ concentration up to 95% in a digester of sludge operating at an absolute pressure of 300 kPa was obtained. Increasing the operating pressure could be advantageously used to improve the overall H₂ transference to the liquid phase. Due to this, an upsurge in the operating pressure brought about a positive effect on the efficiency of H₂ conversion (η_{H2}). During stage I, η_{H2} was, on average, $78.8 \pm 8.4\%$ and increased to $91.0 \pm 4.5\%$, $97.1 \pm 4.3\%$ with operating pressure in stages II and III, respectively. When H₂ flowrate was increased in stage IV, the η_{H2} observed was $99.0 \pm 0.4\%$.

Total gas productivity in the digester (Fig. 5) was mainly affected by two factors. Firstly, OLR, which was variable during the study according to the VS concentration in raw sludge as in full-scale sludge digesters and, secondly, the efficiency of the conversion of H_2 and CO_2 to CH_4 (Fig. 4). In this regard, greater gas productivity can be expected when OLR increases (OLR was higher in stages III and IV than in stages I and II) and, additionally, a more significant η_{H2} causes a reduction in the total gas production rate because 5 mol of gases (4 mol of H_2 and 1 of CO_2) produce only 1 mol of CH_4 (Eq. (1)). In contrast, the flowrate of CH_4 is increased both by increasing OLR and η_{H2} , and this was the trend observed during the study. From an average CH_4 flowrate of 0.30 ± 0.07 $NL_{CH4} \, L_r \, d^{-1}$ in stage I, a similar flowrate (0.29 \pm 0.05 $NL_{CH4} \, L_r \, d^{-1}$) was detected in stage II despite the greater η_{H2} presumably because of a slight decrease in OLR. Later, CH_4 flowrate increased to 0.43 \pm 0.10

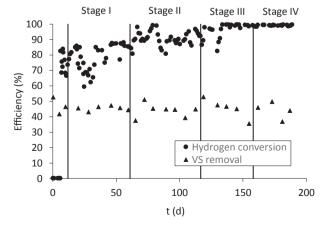


Fig. 4. Efficiencies of H₂ conversion and organic matter removal.

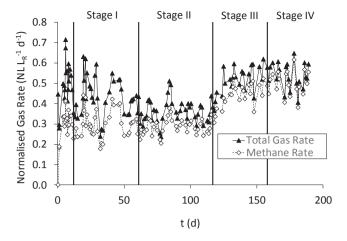


Fig. 5. Normalised gas productivity during the experiment.

 $NL_{CH4}\,L_r\,d^{-1}$ in stage IV and to $0.50\pm0.06~NL_{CH4}\,L_r\,d^{-1}$ because of both the higher OLR and η_{H2} observed.

The average gas productivity during stage IV was 0.54 \pm 0.06 NL L_r^{-1} d⁻¹, lower than that observed during the reference conventional AD at atmospheric pressure (0.66 \pm 0.16 NL L_r^{-1} d^{-1}); however, CH₄ productivity (0.50 \pm 0.05 $NL_{CH4}\ L_r^{-1}\ d^{-1})$ was 16% higher than that of conventional AD (0.43 \pm 0.08 NL L_r^{-1} d $^{-1}$). Under the hypothesis that the conditions applied in stage IV did not alter significantly VS removal (discussed in Section 3.4), the complete conversion of H2 to CH4 according to the stoichiometry of hydrogenotrophic methanogenesis could result in maximum CH₄ productivity of 0.59 NL L_r^{-1} d⁻¹ (0.43 NL L_r^{-1} d^{-1} from VS removal plus 0.16 NL L_r^{-1} d^{-1} from H_2 and CO_2 conversion) for stage IV. Despite the large H2 conversion efficiency during stage IV (99.0 \pm 0.4%), as shown in Fig. 3, the CH₄ productivity was approximately 15% lower than the maximum. A slightly lower OLR in stage IV in comparison to the reference period (1.20 vs. 1.3 gVS L_r^{-1} d⁻¹) and the utilisation of H₂ for microbial growth, estimated at 16-19% of consumed H₂ [23], are the main reasons behind this discrepancy.

Dissolved CH₄ calculated according to Henry's Law $(3.8 \cdot 10^{-3} \text{ NL} \text{ L}_{\text{T}}^{-1} \text{ d}^{-1}$ for 300 kPa and 95% CH₄) can be neglected for mass balances purposes because it is infinitesimally small and represents less than 1% of total CH₄ production. However, this value is 4.3 times the value calculated for conventional AD (atmospheric pressure and 66% CH₄), and supersaturation of dissolved CH₄ has been previously reported in effluents from AD [35]. To prevent diffuse emissions of CH₄ from digested sludge, dissolved CH₄ should be quantified in future research for appropriate management and recovery of dissolved CH₄.

3.2. Estimation of the specific mass transfer coefficient (k_Ia)

The specific mass transfer coefficient of H_2 was estimated (Eq. (3)) considering a simplified plug flow regime in the recirculation stream (laminar flow), pure H2 dispersed bubbles ascending in the digester (PH2 is the operating pressure for every stage) and a negligible concentration of dissolved H_2 ($C_{H2L} = 0$). Estimated values are quite low in the range of $0.4\text{--}0.5~h^{-1}$ (Fig. 6). Reported k_La values for H_2 in lab-scale digesters supplied with exogenous H₂ are between 6.6 h⁻¹ and 16 h⁻¹ employing diffusers and mechanical stirring [19] and 25 h⁻¹ in digesters mixed by gas recirculation through membranes and bubbling [23]. The low k_La values observed in this study suggest that the contribution of the static mixer to increase mass transfer was poor. Nonetheless, kLa value in this study could be slightly underestimated chiefly because of two reasons: the continuous desorption of CH₄ generation might have reduced the P_{H2} in ascending bubbles and because of neglecting the concentration of dissolved H2 (CH2L). However, it should be noted that for low to moderate OLR rates and large HRT, such as in this study, a H2 flowrate of $0.64~NL~L_r^{-1}~d^{-1}$ would require k_La values around $\sim 5~h^{-1}$ at atmospheric

I. Díaz et al. Applied Energy 280 (2020) 115915

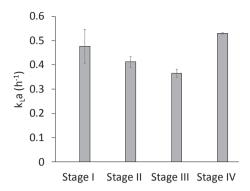


Fig. 6. Estimated mass transfer coefficients in various stages.

pressure to achieve a concentration of CH₄ of 95% according to simulations performed elsewhere [36]. The increase in the driving-force provoked by a greater operating pressure would result in very low k_{La} values, sufficient to achieve high conversion efficiencies by employing low-efficiency mixing devices at laminar flow regimes in the sludge recirculation stream, such as the static mixer used in this research or with Venturi-type mixers as in [26].

3.3. Evolution of pH

pH in the digester dropped to an average value of 6.6 \pm 0.2 (down to 6.4) during stage I of the experiment (Fig. 7.a) but later recovered when H₂ conversion increased, to 6.8 \pm 0.1 in stage II and III and, particularly, in stage IV to 7.0 \pm 0.1. In this regard, the hypothesis that H₂ supply controlled the pH in the pressurised system was confirmed and prevented acidification caused by CO₂ equilibrium displacement in the liquid phase observed at high operating pressure values [37]. The drop in pH during the first stages of the experiment, particularly in stage I, was presumably as a result of the CO₂/HCO₃ equilibrium displacement at low H₂ utilisation rates (60–85%, Fig. 4). Conversely, concentration of CH₄ greater than 90% was observed at pH 7.0 in stage IV at 300 kPa, while reported pH in studies of anaerobic digesters was higher than 8 [16,18,23–25] (Fig. 7.b). Higher solubilisation of H₂ contributed to pH stabilisation around 7 at stages III and IV.

It should be pointed out that, even when a neutral pH was observed in the latter stages, at high $\rm H_2$ conversion rates and 300 kPa, the system reached a state of very low alkalinity because of $\rm CO_2$ methanation. In this regard, previous studies reporting the evolution of pH under the supply of exogenous $\rm H_2$ to anaerobic digesters were performed at OLR between 1.6 and 1.9 gVS $\rm L^{-1}$ d⁻¹ [18,23–25] and 4 gVS $\rm L^{-1}$ d⁻¹ [16]. Sudden increases in the OLR, intrinsic to the sludge generation process in the WWTP, could result in a breakdown of the process because of no

or inferior buffer capacity.

3.4. Organic matter removal and VFA accumulation

The efficiency of VS removal (Fig. 4) was, on average, $45.2 \pm 4.3\%$ (26 observations) throughout the experiment, within the typical values for AD of sludge at atmospheric pressure [38] for low OLR. The average VS removal of the reference data for conventional AD was $48.2 \pm 7.5\%$ (14 observations). For a confidence level of 95% ($\alpha = 0.05$), the hypothesis of no difference between both averages adopting an unequal variances t-test gave a p-value of 0.08, larger than α ; then, the hypothesis cannot be rejected, and VS removal efficiency during the experiment was similar to that observed during the conventional AD.

Combining the observations in Section 3.1 and the performance of the organic matter removal, the estimated productivity of CH₄ (mL gVS_{fed}^{-1}) from organic matter during stage IV was ~ 93% of expected (44.8% VS removal vs. 48.2% in the reference AD) and that from methanogenesis of exogenous H2 and CO2 was stoichiometrically approximately 82% of the maximum (\sim 0.13 vs. 0.16 NL L_r^{-1} d⁻¹). Therefore, CH₄ productivity in stage IV (0.50 \pm 0.05 NL_{CH4} $L_r^{-1} \stackrel{d}{d}^{-1}$) was the sum of $\sim 0.37~\text{NL}_{\text{CH4}}~\text{L}_{\text{r}}^{-1}~\text{d}^{-1}$ from VS removal (74%) and ~ 0.13 $NL_{CH4} L_r^{-1} d^{-1}$ from the methanation of H_2 and CO_2 . In this sense, the contribution of the different metabolic pathways of CH₄ production (hydrogenotrophic and acetoclastic) is of interest because methanogenic microbial communities have shown adaptation to exogenous H2 as well as a significant production of acetate through homoacetogenesis [27]. While the methods here employed do not allow distinguishing the rate at which hydrogenotrophic and acetoclastic methanogenesis took place, an equilibrium was observed because of the lack of VFA accumulation.

Acetate concentration was below 40 mg L $^{-1}$ in 18 out of 20 observations and two peaks of 650 and 240 mg L $^{-1}$ were found on days 19 and 125 respectively (Fig. 8.a). These peaks were attributed to transient states and, overall, acetate accumulation was not observed thus indicating a lack of undesired conversion of H $_2$ into acetate. Propionate and butyrate concentrations were below 18 and 38 mg L $^{-1}$, respectively, during the whole experiment (20 observations). Variations in the OLR could be the reason behind these peaks; an increase in VS concentration in raw sludge occurred on days 19 and 125. To a lesser extent, a similar behaviour was observed in day 42 (Fig. 8.a). In this regard, sludge digestion is sharply limited by the hydrolysis step and overloads are less common than in anaerobic bioreactors processing readily biodegradable substrates.

With respect to the evolution of N species during the experiment, TKN and N-NH $_{+}^{+}$ concentrations remained within the typical values in the conventional AD of sludge (Fig. 8.b); inlet and outlet TKN were practically equal and N-NH $_{+}^{+}$ concentrations increased during AD (up to 875 mg L $^{-1}$). Inhibition by ammonia is favoured at high pH, where equilibrium is displaced to form NH $_{3}$; the operation at a neutral pH

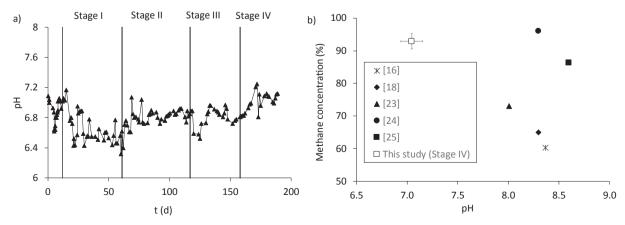


Fig. 7. Evolution of pH during the study (a). pH and CH₄ concentration in anaerobic digesters with exogenous H₂ supply (b).

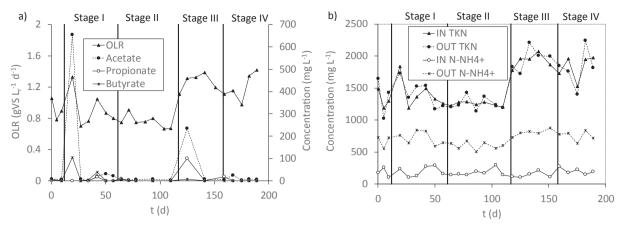


Fig. 8. OLR and concentrations of volatile fatty acids (acetate, propionate and butyrate) during the study (a). Evolution of TKN and N-NH⁺₄ (b).

assists to prevent inhibition by NH₃.

Essentially, no evidence was found to support that methanogenesis was inhibited by the pressure increase or the supply of exogenous H_2 . In this regard, methanogens had also shown tolerance to moderate operating pressures (up to 900 kPa) before [37], and the high $P_{\rm H2}$, which thermodynamically could inhibit syntrophic fermentations [36], did not show an accumulation of VFA during the study. The latter effect might be favoured because sludge digestion is limited by the hydrolysis step. The low VFA concentration observed is in agreement with the lack of inhibition of syntrophic fermentation indicating that the methanogenesis/homoacetogenesis rates were high enough to cope with H_2 production from organic matter and to sustain both organic matter removal and CO_2 methanation. Therefore, most of the H_2 content in the gas is presumably the result of the exogenous supply.

3.5. Perspectives and future work

It was feasible to achieve a high concentration of CH_4 (greater than 90%) directly from the anaerobic digester and a neutral pH with a continuous supply of exogenous H_2 by increasing the operating pressure. However, several challenges arise for the scale-up of the process. The absence of buffer capacity could result in process inhibition and accumulation of VFA at higher OLR than this study, and stationary operation of the system must be assessed. Further, a higher OLR might require higher operating pressure to transfer enough H_2 for a greater CO_2 flowrate or alternatively, an increase in the specific mass transfer coefficient. Apart from that, the extension of this application (high pressure and H_2 supply) to other kinds of anaerobic bioreactors such as UASB or similar treating soluble organic matter, limited by methanogenesis rather than hydrolysis, could be infeasible because of the greater intermediate concentration of dissolved H_2 associated to syntrophic fermentations.

From an energetic point of view, the pressure is autogenerated by gas generation from VS, and a moderate operating pressure was required in this study to achieve high H_2 conversion (300 kPa, implying a lower energy requirement; only additional power for pumping the sludge and the H_2 stream to a higher pressure can be expected), in contrast to forcing the conversion of H_2 using high biogas or liquid recirculation rates in the reactor or sophisticated H_2 transfer systems with the consequent increase in the net energy consumption of the process. Therefore, lower operating costs can be expected by raising the operating pressure (driving-force) than those of increasing the specific mass transfer coefficient (k_L a) by mixing. On the contrary, fixed costs are expected to increase notably in because of the wall thickness necessary to withstand a pressure higher than the atmospheric. In this regard, the better pressure distribution expected in egg-shaped digesters or a reduced diameter to length ratio (D/L) could also help to contain fixed

costs.

4. Conclusions

Biomethane with a concentration above 90% was produced directly from an anaerobic digester of sewage sludge with exogenous hydrogen supply by raising the operating pressure to 300 kPa. Hydrogen mass transfer to the liquid phase was favoured by increasing the driving force, and hydrogen conversion reached 99% under such conditions. The contribution of the removal of organic matter to methane production was approximately 74% and that from the methanation of hydrogen and carbon dioxide the remaining 26%. The expected decrease in pH, caused by the higher carbon dioxide concentration in the liquid, was counteracted by the utilisation of hydrogen in methanogenesis, hence converting carbon dioxide into methane, and pH could be maintained around neutral values (7) when a high hydrogen conversion was achieved. Besides, the efficiency of organic matter removal during the experiment was not significantly different from that of conventional anaerobic digestion at atmospheric pressure, and no persistent accumulation of volatile fatty acids or inhibition of methanogenesis was observed.

CRediT authorship contribution statement

Israel Díaz: Conceptualization, Methodology, Writing - original draft, Writing - review & editing, Formal analysis, Investigation, Validation. Fernando Fdz-Polanco: Conceptualization, Methodology, Writing - original draft, Writing - review & editing, Supervision, Funding acquisition. Boldwin Mutsvene: Investigation, Writing - original draft, Writing - review & editing. María Fdz-Polanco: Conceptualization, Writing - review & editing, Supervision, Funding acquisition, Project administration.

Declaration of Competing Interest

The authors declare that they have no known competing financial interests or personal relationships that could have appeared to influence the work reported in this paper.

Acknowledgements

This work was supported by the Regional Government of Castilla y León, the EU-FEDER (CLU 2017-09 and UIC 071) and the University of Valladolid (Postdoctoral Fellowships).

The authors would like to express their hearty thanks to Dr. Sheena and the Institute for Water and Wastewater Technology, Dr. Chetty and the Chemical Engineering Department, DUT.

References

- [1] Nasir IM, Mohd Ghazi TI, Omar R. Anaerobic digestion technology in livestock manure treatment for biogas production: A review. Eng Life Sci 2012;12:258–69. https://doi.org/10.1002/elsc.201100150.
- [2] Mata-Alvarez J, Macé S, Llabrés P. Anaerobic digestion of organic solid wastes. An overview of research achievements and perspectives. Bioresour Technol 2000;74: 3–16
- [3] Ragauskas AJ, Williams CK, Davison BH, Britovsek G, Cairney J, Eckert CA, et al. The path forward for biofuels and biomaterials. 484 LP–489 Science (80-) 2006; 311. https://doi.org/10.1126/science.1114736.
- [4] Bahrs E, Angenendt E. Status quo and perspectives of biogas production for energy and material utilization. GCB Bioenergy 2019;11:9–20. https://doi.org/10.1111/ ocbb.12548
- [5] Muñoz R, Meier L, Diaz I, Jeison D. A review on the state-of-the-art of physical/chemical and biological technologies for biogas upgrading. Rev Environ Sci Bio/Technol 2015;14:727–59. https://doi.org/10.1007/s11157-015-9379-1.
- [6] Scarlat N, Dallemand J-F, Fahl F. Biogas: developments and perspectives in Europe. Renew Energy 2018;129:457–72.
- [7] Alcántara C, García-Encina PA, Muñoz R. Evaluation of mass and energy balances in the integrated microalgae growth-anaerobic digestion process. Chem Eng J 2013;221:238–46. https://doi.org/10.1016/J.CEJ.2013.01.100.
- [8] O'Shea R, Wall DM, McDonagh S, Murphy JD. The potential of power to gas to provide green gas utilising existing CO2 sources from industries, distilleries and wastewater treatment facilities. Renew Energy 2017:114:1090–100.
- [9] Götz M, Lefebvre J, Mörs F, McDaniel Koch A, Graf F, Bajohr S, et al. Renewable power-to-gas: a technological and economic review. Renew Energy 2016;85: 1371–90. https://doi.org/10.1016/j.renene.2015.07.066.
- [10] Thema M, Weidlich T, Hörl M, Bellack A, Mörs F, Hackl F, et al. Biological CO 2 -Methanation: An Approach 2019:1–32.
- [11] Burkhardt M, Jordan I, Heinrich S, Behrens J, Ziesche A, Busch G. Long term and demand-oriented biocatalytic synthesis of highly concentrated methane in a trickle bed reactor. Appl Energy 2019;240:818–26. https://doi.org/10.1016/J. APENERGY.2019.02.076.
- [12] Dupnock TL, Deshusses MA. Detailed investigations of dissolved hydrogen and hydrogen mass transfer in a biotrickling filter for upgrading biogas. Bioresour Technol 2019;290:121780. https://doi.org/10.1016/j.biortech.2019.121780.
- [13] Porté H, Kougias PG, Alfaro N, Treu L, Campanaro S, Angelidaki I. Process performance and microbial community structure in thermophilic trickling biofilter reactors for biogas upgrading. Sci Total Environ 2019;655:529–38. https://doi. org/10.1016/j.scitotenv.2018.11.289.
- [14] Savvas S, Donnelly J, Patterson T, Chong ZS, Esteves SR. Biological methanation of CO2 in a novel biofilm plug-flow reactor: A high rate and low parasitic energy process. Appl Energy 2017;202:238–47. https://doi.org/10.1016/j.
- [15] Patterson T, Savvas S, Chong A, Law I, Dinsdale R, Esteves S. Integration of Power to Methane in a waste water treatment plant – A feasibility study. Bioresour Technol 2017;245:1049–57. https://doi.org/10.1016/j.biortech.2017.09.048.
- [16] Voelklein MA, Rusmanis D, Murphy JD. Biological methanation: Strategies for insitu and ex-situ upgrading in anaerobic digestion. Appl Energy 2019;235:1061–71. https://doi.org/10.1016/J.APENERGY.2018.11.006.
- [17] Lecker B, Illi L, Lemmer A, Oechsner H. Biological hydrogen methanation A review. Bioresour Technol 2017;245:1220–8. https://doi.org/10.1016/j. biortech.2017.08.176.
- [18] Luo G, Johansson S, Boe K, Xie L, Zhou Q, Angelidaki I. Simultaneous hydrogen utilization and in situ biogas upgrading in an anaerobic reactor. Biotechnol Bioeng 2012;109:1088–94. https://doi.org/10.1002/bit.24360.
- [19] Luo G, Angelidaki I. Co-digestion of manure and whey for in situ biogas upgrading by the addition of H2: process performance and microbial insights. Appl Microbiol Biotechnol 2013;97:1373–81. https://doi.org/10.1007/s00253-012-4547-5.
- [20] Bassani I, Kougias PG, Treu L, Angelidaki I. Biogas upgrading via hydrogenotrophic methanogenesis in two-stage continuous stirred tank reactors at mesophilic and thermophilic conditions. Environ Sci Technol 2015. https://doi.org/10.1021/acs.

- [21] Wahid R, Mulat DG, Gaby JC, Horn SJ. Effects of H2:CO2 ratio and H2 supply fluctuation on methane content and microbial community composition during insitu biological biogas upgrading. Biotechnol Biofuels 2019;12:1–15. https://doi. org/10.1186/s13668-010.11443-6
- [22] Mulat DG, Mosbæk F, Ward AJ, Polag D, Greule M, Keppler F, et al. Exogenous addition of H2for an in situ biogas upgrading through biological reduction of carbon dioxide into methane. Waste Manag 2017;68:146–56. https://doi.org/ 10.1016/j.wasman.2017.05.054.
- [23] Alfaro N, Fdz-Polanco M, Fdz-Polanco F, Díaz I. H2 addition through a submerged membrane for in-situ biogas upgrading in the a naerobic digestion of sewage sludge. Bioresour Technol 2019;280:1–8. https://doi.org/10.1016/J. BIORTECH.2019.01.135.
- [24] Luo G, Angelidaki I. Hollow fiber membrane based H2 diffusion for efficient in situ biogas upgrading in an anaerobic reactor. Appl Microbiol Biotechnol 2013;97: 3739–44. https://doi.org/10.1007/s00253-013-4811-3.
- [25] Corbellini V, Kougias PG, Treu L, Bassani I, Malpei F, Angelidaki I. Hybrid biogas upgrading in a two-stage thermophilic reactor. Energy Convers Manag 2018;168: 1–10. https://doi.org/10.1016/J.ENCONMAN.2018.04.074.
- [26] Jensen MB, Kofoed MVW, Fischer K, Voigt NV, Agneessens LM, Batstone DJ, et al. Venturi-type injection system as a potential H2 mass transfer technology for full-scale in situ biomethanation. Appl Energy 2018;222:840–6. https://doi.org/ 10.1016/J.APENERGY.2018.04.034.
- [27] Agneessens LM, Ottosen LDM, Voigt NV, Nielsen JL, de Jonge N, Fischer CH, et al. In-situ biogas upgrading with pulse H2 additions: The relevance of methanogen adaption and inorganic carbon level. Bioresour Technol 2017;233:256–63. https://doi.org/10.1016/J.BIORTECH.2017.02.016.
- [28] Lindeboom REF, Fermoso FG, Weijma J, Zagt K, van Lier JB. Autogenerative high pressure digestion: anaerobic digestion and biogas upgrading in a single step reactor system. Water Sci Technol 2011;64:647. https://doi.org/10.2166/ wst.2011.664.
- [29] Martin MR, Fornero JJ, Stark R, Mets L, Angenent LT. A single-culture bioprocess of Methanothermobacter thermautotrophicus to upgrade digester biogas by CO2 -to-CH4 conversion with H2. Archaea 2013;2013:157529. https://doi.org/ 10.1155/2013/157529.
- [30] Ullrich T, Lindner J, Bär K, Mörs F, Graf F, Lemmer A. Influence of operating pressure on the biological hydrogen methanation in trickle-bed reactors. Bioresour Technol 2018;247:7–13. https://doi.org/10.1016/J.BIORTECH.2017.09.069.
- [31] Díaz I, Lopes AC, Pérez SI, Fdz-Polanco M. Performance evaluation of oxygen, air and nitrate for the microaerobic removal of hydrogen sulphide in biogas from sludge digestion. Bioresour Technol 2010;101:7724–30. https://doi.org/10.1016/ i.biortech.2010.04.062.
- [32] Alcántara C, Fernández C, García-Encina P, Muñoz R, Alcántara C, et al. Mixotrophic metabolism of Chlorella sorokiniana and algal-bacteria consortia under extended dark-light periods and nutrient starvation. Appl Microbiol Biotechnol 2014. https://doi.org/10.1007/s00253-014-6125-5.
- [33] APHA. Standard Methods for the Examination of Water and Wastewater; 2012.
- [34] Sanders R. Henry's Law Constants. In: Linstrom PJ, Mallard WG, editors. NIST Chem. WebBook, NIST Stand. Ref. Database Number 69, Gaithersburg MD 20899: National Institute of Standards and Technology; 2018. https://doi.org/10.18434/ T4D303
- [35] Souza CL, Chernicharo CAL, Aquino SF. Quantification of dissolved methane in UASB reactors treating domestic wastewater under different operating conditions. Water Sci Technol 2011:64:2259–64. https://doi.org/10.2166/wst.2011.695.
- [36] Bensmann A, Hanke-Rauschenbach R, Heyer R, Kohrs F, Benndorf D, Reichl U, et al. Biological methanation of hydrogen within biogas plants: A model-based feasibility study. Appl Energy 2014;134:413–25. https://doi.org/10.1016/j.apenergy.2014.08.047.
- [37] Lindeboom REF, Ferrer I, Weijma J, van Lier JB. Silicate minerals for CO2 scavenging from biogas in Autogenerative High Pressure Digestion. Water Res 2013;47:3742–51. https://doi.org/10.1016/j.watres.2013.04.028.
- [38] Appels L, Baeyens J, Degrève J, Dewil R. Principles and potential of the anaerobic digestion of waste-activated sludge. Prog Energy Combust Sci 2008;34:755–81. https://doi.org/10.1016/J.PECS.2008.06.002.